Achieving

a Satisfactory

Motor Carrier Safety Record

provided by



Disclaimer:

- THIS MANUAL IS NOT INTENDED TO BE A COMPLETE REFERENCE. USE IT ONLY AS A GUIDE IN COMPLYING WITH STATE AND FEDERAL SAFETY REGULATIONS.
- DO NOT USE THIS MANUAL AS THE BASIS FOR LEGAL INTERPRETATIONS.
- THIS MANUAL IS NOT INTENDED FOR SALE.

DO YOU KNOW ...

HOW TO ACHIEVE A SATISFACTORY SAFETY RECORD?

Operators of commercial motor vehicles must comply with applicable state and federal safety regulations. This includes:

Private carriers	Tractor/trailers
For hire carriers	Passenger Vehicles
Trucks	Solid Waste collectors

Most companies operating commercial motor vehicles are subject to Compliance Reviews (CR). Personnel of the Washington Utilities and Transportation Commission (UTC), Federal Motor Carrier Safety Administration (FMCSA), or the Washington State Patrol (WSP) conduct the Reviews to measure carriers' compliance with applicable safety regulations.

The UTC distributes this manual to assist carriers in understanding applicable rules and being prepared for Safety Compliance Reviews.

Compliance with safety regulations requires that companies complete and maintain various safety forms. This manual contains sample copies of many of the required forms. Unless your company has already done so, complete the applicable forms and maintain the completed forms at your principal place of business. **Please make as many copies of each form as you need**. We provide these sample forms as a courtesy to carriers. Carriers are not required to use these specific forms, they may use substitute forms obtained from other sources. Carriers must have all applicable driver and equipment safety records available for inspection when requested.

If you have questions or require additional information, please call:

Washington Utilities and Transportation Commission Motor Carrier Safety 621 Woodland Square Loop SE Lacey, WA 98503 or P. O. Box 47250 Olympia, WA 98504-7250 (360) 664-1244 www.utc.wa.gov

Table of Contents

Introduction	5
Abbreviations & Acronyms	7
Definitions	9
Section 1	
Controlled Substances and Alcohol Use Testing (49 CFR, Part 382 and Part 40)	15
Section 2	
Commercial Driver's License Standards Requirements and Penalties	
(49 CFR, Part 383)	41
Section 3	
Qualifications of Drivers (49 CFR, Part 391)	51
Section 4	
Driver Operation (49 CFR, Part 392)	87
Section 5	
Insurance Requirements	93
Section 6	
Parts and Accessories Necessary For Safe Operation (49 CFR, Part 393)	107
Section 7	
Accidents	115
Section 8	
Drivers Hours of Service (49 CFR, Part 395)	125
Section 9	
Inspection Repair and Maintenance (49 CFR, Part 396)	141
Section 10	
Transportation of Hazardous Material (49 CFR, Part 397)	165
Section 11	
Commercial Vehicle Safety Alliance	169
Section 12	
Safety Compliance Review	175
Section 13	
Suggestions for Establishing an Effective Safety Program	179
Section 14	
Marking of Vehicles	187
Section 15	
Bus Operations	191
Section 16	
Record Keeping Requirements of the Federal Motor Carrier Safety Regulation	199
Section 17	
Leasing Requirements	209
Section 18	
CSA (Compliance, Safety & Accountability)	215

INTRODUCTION

The Washington Utilities and Transportation Commission (UTC) administers and enforces Washington Administrative Code regulations (WAC), federal safety rules (FMCSR) and state laws (RCW) relating to motor vehicle safety.

Safety Program Mission:

- To enforce state and federal laws, rules and regulations.
- To educate motor carriers and general public.
- To assist motor carriers in achieving and maintaining compliance.

Safety Program Objectives:

- To reduce commercial motor vehicle accidents.
- To decrease fatalities, injuries and property losses involving commercial motor vehicles.

Purpose of This Manual:

• This manual is designed to assist carriers in gaining a basic knowledge of the laws and rules relating to motor carrier safety.

Disclaimer:

- THIS MANUAL IS NOT INTENDED TO BE A COMPLETE REFERENCE. Use it only as a guide in complying with state and federal safety regulations.
- DO NOT use this manual as the basis for legal interpretations.

FEDERAL SAFETY REGULATIONS:

The public may review copies of federal safety regulations at the UTC branch of the Washington State Library, located in the Lacey Headquarters offices of the Commission. You may obtain copies from:

- The UTC (subject to pertinent copying charges).
- The Government Printing Office, Seattle, Washington.
- Web page http://www.fmcsa.dot.gov.
- Numerous other private vendors.

UTC SAFETY REGULATIONS:

For those carriers subject to Commission regulation, the UTC publishes rulebooks containing complete carrier regulations (excluding Federal Regulations). The rulebooks are available, free of charge, by contacting:

Washington Utilities and Transportation Commission Attn: Records Center P. O. Box 47250 Olympia, Washington 98504-7250 Telephone: (360) 664-1234

Note: Carriers are responsible for knowing and complying with all state and federal safety regulations, whether or not they are discussed in this manual.

NOTE: Drivers who operate for carriers regulated by the UTC may have additional requirements regarding medical certification and driver qualifications. Those requirements should be reviewed by checking the applicable Washington Administrative Code (WAC).

ABBREVIATIONS AND ACRONYMS

The following abbreviations and acronyms are used throughout this manual:

Abbreviation/Acronym

<u>Meaning</u>

BAC	Breath Alcohol Concentration
BASICBe	havior Analysis Safety Improvement Categories
BAT	Breath Alcohol Technician
	Commercial Driver's License
	ommercial Driver's License Information System
	Code of Federal Regulations
	Commercial Motor Vehicle
CommissionWash	ington Utilities and Transportation Commission
CSA	Compliance Safety Accountability
DHHSDep	artment of Health and Human Services (federal)
DOL	Department of Licensing
DOT	Department of Transportation (federal)
DVIR	Driver Vehicle Inspection Report
EBT	Evidential Breath Testing Device
ELD	Electronic Logging Device
FHWA	Federal Highway Administration
FMCSA	Federal Motor Carrier Safety Administration
FMCSR	Federal Motor Carrier Safety Regulation
FMVSS	Federal Motor Vehicle Safety Standards
GCVWR	Gross Combined Vehicle Weight Rating
GVWR	Gross Vehicle Weight Rating
HAZMAT	Hazardous Material
HMR	Hazardous Material Regulation
НМТ	Hazardous Material Transportation
	Motor Carrier Safety Regulation
MRO	Medical Review Officer
MV	Motor Vehicle
	North American Standard
	National Highway Traffic Safety Administration
	Revised Code of Washington (state statutes)
	Records of Duty Status
	Substance Abuse Professional
	Safety Measurement System
	Underwriters' Laboratory Rating
	United States Department of Transportation
	Utilities and Transportation Commission
	Washington Administrative Code
	Washington State Patrol
WUTCWash	nington Utilities and Transportation Commission

DEFINITIONS

Accident means an occurrence involving a commercial motor vehicle operating on a highway in interstate or intrastate commerce that results in:

- (i) A fatality.
- (ii) Bodily injury to a person who, as a result of the injury, immediately receives medical treatment away from the scene of the accident.
- (iii) One or more motor vehicles incurring disabling damage as a result of the accident, requiring the motor vehicles to be transported away from the scene by a tow truck or other motor vehicle.

Adverse driving conditions means snow, ice, sleet, fog, or other adverse weather conditions or unusual road and traffic conditions that were not known, or could reasonably be known, to a driver immediately prior to beginning the duty day or immediately before beginning driving after a qualifying rest break or sleeper berth period, or to a motor carrier immediately prior to dispatching the driver.

Alcohol means the intoxicating agent in beverage alcohol, ethyl alcohol, or other low molecular weight alcohols including methyl and isopropyl alcohol.

Auto Transportation Vehicle means any motor-propelled vehicle used in Auto Transportation operations.

Charter Bus and Excursion Bus means any vehicle with a seating capacity for more than eight people, including the driver.

Collection Site means a place where individuals present themselves for the purpose of providing breath, body fluid, or tissue samples to be analyzed for specific controlled substances.

Commerce when used in this document means the exchange or buying and selling of commodities (products and services), involving transportation from place to place

Commercial Driver's License (CDL) means a license issued in accordance with the requirements of 49 CFR, Part 383, to an individual that authorizes the individual to drive a class of commercial motor vehicle.

Commercial Motor Vehicle (CMV) (General definitions) means any self-propelled or towed motor vehicle used on a public highway in commerce, to transport passengers or property, when the vehicle:

- (1) Has a gross vehicle weight rating or gross combination weight rating, or gross vehicle weight or gross combination weight, of 4,536 kg (10,001 pounds) or more, whichever is greater.
- (2) Is designed or used to transport more than eight passengers, including the driver, for compensation.
- (3) Is designed or used to transport more than 15 passengers, including the driver and is not used to transport passengers for compensation.
- Is used in transportation of material found by the Secretary of USDOT to be hazardous under 49 U.S.C. 5103 and transported in a quantity requiring placarding under Regulations prescribed by the Secretary under 49 CFR, subtitle B, Chapter I, subchapter C.

Exceptions to general definitions of CMV:

- (a) Vehicles operating as Auto Transportation Carriers, Charter Carriers, or Excursion Carriers as defined in Chapter 81.68 RCW, and 81.70 RCW, respectively.
- (b) If the vehicle is a school bus as defined in RCW 46.04.521, regardless of weight or size.
- (c) Vehicles operating under the provisions of RCW 46.25.010(6), exclusively in intrastate commerce.

Common Carrier means any person who undertakes to transport property, including general commodities, household goods, materials transported by armored car service and/or hazardous materials, for the general public, for compensation over the public highways of the State of Washington.

Controlled Substances means the presence of the following substances:

- (a) Marijuana
- (b) Cocaine
- (c) Opioids
- (d) Amphetamines
- (e) Phencyclidine (PCP)

Disabling Damage means damage that precludes departure of a motor vehicle from the scene of the accident, in its usual manner, in daylight, after simple repairs.

- (1) Inclusions: Damage to motor vehicles that could have been driven, but would have been further damaged if so driven.
- (2) Exclusions:
 - (i) Damage that can be remedied temporarily at the scene of the accident without special tools or parts.
 - (ii) Tire disablement without other damage, even if no spare tire is available.
 - (iii) Headlight or taillight damage.
 - (iv) Damage to turn signals, horns, or windshield wipers that make them inoperative.

Driving Time means all time spent at the driving controls of a commercial motor vehicle in operation.

Electronic Logging Device means electronic hardware used to record the working hours of a commercially-operated motor vehicle and listed in the ELD registry.

Farm Vehicle Driver means a person who drives only a commercial motor vehicle that is controlled and operated by a farmer as a private motor carrier of property, if the vehicle:

- (1) Is being used to transport either:
 - (a) Agricultural products.
 - (b) Farm machinery, farm supplies, or both, to or from a farm.
- (2) Is not being used in the operation of a for-hire motor carrier.
- (3) Is not carrying hazardous materials of a type or quantity that requires the commercial motor vehicle to be placarded in accordance with §177.823 of Title 49 CFR.
- (4) Is being used within 150 air miles of the farmer's farm.

For-hire Motor Carrier means a person engaged in the transportation of goods or passengers for compensation.

Gross Combination Weight Rating means the value specified by the manufacturer as the loaded weight of a combination (articulated) motor vehicle.

Gross Vehicle Weight Rating means the value specified by the manufacturer as the loaded weight of a single motor vehicle.

Hazardous Material means a substance or material that has been determined by the Secretary of Transportation to be capable of posing an unreasonable risk to health, safety, and property when transported in commerce, and that has been so designated.

Interstate Commerce means trade, traffic, or transportation:

- (1) Between a place in a state and a place outside of such state (including a place outside the United States).
- (2) Between two places in a state through another state or a place outside of the United States.
- (3) Between two places in a state as part of trade, traffic, or transportation originating or terminating outside the state or the United States.

Intrastate Commerce means any trade, traffic, or transportation in any state from point A to point B within the State and not destined for interstate commerce.

Medical Review Officer means a licensed Medical Doctor or Doctor of Osteopathy with knowledge of drug abuse disorders who is employed or used by a motor carrier to conduct drug testing in accordance with 49 CFR, Part 40.

Multiple-employer driver means a driver, who in any period of seven consecutive days, is employed or used as a driver by more than one motor carrier.

On-duty Time means all time from the time a driver begins work, or is required to be in readiness to work, until the time they are relieved from work and all responsibility for performing work, including:

- (1) All time at a carrier or shipper plant, terminal, or facility, or other property, or on any public property waiting to be dispatched, unless the driver has been relieved from duty by the motor carrier.
- (2) All time inspecting, servicing, or conditioning any commercial motor vehicle, at any time.
- (3) All driving time.
- (4) All time, other than driving time, in or on any commercial motor vehicle except time spent resting in a sleeper berth.
- (5) All time loading or unloading a vehicle, supervising, or assisting in the loading of unloading, attending a vehicle being loaded or unloaded, remaining in readiness to operate the vehicle, or in giving or receiving receipts for shipments loaded or unloaded.
- (6) All time repairing, obtaining assistance, or remaining in attendance on a disabled vehicle.
- (7) On duty time does not include any time resting in a parked vehicle (property or passenger carriers) or up to two hours riding in the passenger seat of a moving property carrier vehicle immediately before or after a period of at least 8 consecutive hours in the sleeper berth.
- (8) Performing any other work in the capacity, employ, or service of, a motor carrier; and
- (9) Performing any compensated work for a person who is not a motor carrier.

Out-of-service Order means a declaration by an authorized enforcement officer of a federal, state, Canadian, Mexican or local jurisdiction that a driver, a commercial motor vehicle, or a motor carrier operation, is out of service pursuant to CFR 49 Parts 386.72, 392.5, 395.13, 396.9, or compatible laws, or the North American Uniform Out-of-Service Criteria.

Principal Place of Business means the single location designated by the motor carrier, normally its headquarters, for purposes of identification under 49 CFR. The motor carrier must make records required by Title 49 CFR available for inspection at this location within 48 hours (Saturdays, Sundays, and Federal holidays excluded) after a request has been made by a special agent or authorized representative of the FMCSA, UTC or WSP.

Private Motor Carrier means a person who provides transportation of property or passengers, by commercial motor vehicle, and is not a for-hire carrier.

Private Non-profit Commercial Motor Vehicle means any motor vehicle designed to transport sixteen or more passengers, including the driver.

Private Non-profit Motor Vehicle means any self-propelled vehicle with seating capacity of seven or more persons, including the driver.

Private Non-profit Provider means a private, non-profit corporation providing transportation services for compensation, to persons with special transportation needs.

Reasonable suspicion means that the motor carrier believes the actions, appearance, or conduct of a commercial motor vehicle driver who is on duty as defined, are indicative of the use of a controlled substance.

Registered Carrier means a carrier operating in interstate or foreign commerce under authority issued by the Federal Motor Carrier Safety Administration.

Registered Exempt Carrier means a carrier operating in interstate or foreign commerce under the exemptions of the Federal Motor Carrier Act, without interstate authority issued by the Federal Motor Carrier Safety Administration.

Safety-sensitive Function means:

- (1) Time at a carrier or shipper plant, terminal, facility, or other property, waiting to be dispatched.
- (2) Time inspecting equipment as required by 49 CFR, 392.8, or otherwise inspecting, servicing, or conditioning a commercial motor vehicle.
- (3) Time spent driving.
- (4) Time spent in or on any commercial vehicle (excluding sleeper berth time).
- (5) Time spent loading or unloading a vehicle, supervising or assisting in the loading or unloading, attending a vehicle being loaded or unloaded, remaining in readiness to operate the vehicle, or in giving or receiving receipts for shipments loaded or unloaded.
- (6) Time spent performing driver requirements relating to accidents.
- (7) Time spent repairing, obtaining assistance, or remaining in attendance on a disabled vehicle.

School Bus Operation means the use of a school bus to transport school children and/or school personnel from home to school and from school to home, and to school sponsored events. School bus does not include a bus used as a common carrier.

Sleeper berth means a berth conforming to the requirements of 49 CFR, Part 393.76.

Section 1

Controlled Substances And Alcohol Use Testing

(49 CFR, Part 382 and Part 40)

Washington Utilities and Transportation Commission

APPLICABILITY:

These rules apply to drivers who are required to possess a commercial driver's license (CDL). This includes:

- For-hire and private carriers.
- Federal, state, local, and tribal governments.
- Apiaries industries.
- Church and civic organizations.

Exemptions – interstate and intrastate:

• Active duty military personnel.

Exemptions – Washington intrastate only:

- Farmer in vehicle licensed for no more than 40,000 pounds and hauling agricultural products, supplies, or machinery within 150 miles of the farm, and not used in common or contract carrier operations.
- Fire fighter or law enforcement officer that has a certification of completion of specialized training course approved by the Department of Licensing.
- Recreational vehicle for non-commercial uses.

Subpart B – Prohibitions

The following are prohibitions for drivers and/or motor carriers regarding controlled substance and/or alcohol use during the performance of safety-sensitive functions:

Alcohol concentration
On-duty use
Pre-duty use
Use following an accident
Refusal to submit to a required alcohol or controlled substances test
Controlled substances use
Controlled substances testing

*NOTE: Positive controlled substance and/or alcohol tests will require a driver to be removed from safety-sensitive functions.

TYPES OF CONTROLLED SUBSTANCE AND ALCOHOL TESTS TO BE PERFORMED:

- Pre-employment (controlled substance only)
- Post-accident
- Random
- Reasonable suspicion
- Return-to-duty
- Follow-up

Pre-employment: No employer shall allow a driver to perform a safety-sensitive function until they have received written notifications of a negative controlled substance test result.

Post-accident: Every driver involved in a recordable accident shall be tested for controlled substances and alcohol use if:

- The accident involved the loss of human life.
- If the driver received a citation and any vehicles involved in the accident were towed away from the scene.
- If the driver received a citation and any person(s) involved in the accident required immediate treatment away from the accident scene.

Post-Accident Drug & Alcohol Test Requirements						
Type of Assident	Citation issued to	Must test be performed by				
Type of Accident	Driver?	employer?				
Involves human	Yes	Yes				
fatality	No	Yes				
Involves bodily injury with treatment away	Yes	Yes				
from accident scene	105	1 05				
Disabling damage to any motor vehicle	Yes	Yes				
(requiring towing)	1 68	1 85				

- (1) Test should be conducted as soon as possible:
 - (a) Alcohol within eight hours; and
 - (b) Controlled substance within 32 hours.
- (2) If testing cannot be conducted within time limits, carrier must document the reason.

Random: Carriers must randomly test their drivers according to the following rates. The tests must be unannounced and for alcohol testing, must be conducted immediately prior to, during, or immediately following a safety-sensitive function.

- Controlled substances: 50% of drivers over a twelve-month period.
- Alcohol: 10% of average number of driver positions, over a twelve-month period.

Note: Percentages set by the FMCSA Administrator on an annual basis and subject to change

Reasonable Suspicion: Initiated by a trained supervisor who shall require a driver to submit to a controlled substance and/or alcohol use test when that supervisor has reasonable suspicion that a driver is in violation of the rules that prohibit the use of controlled substances and alcohol during safety-sensitive functions.

Note: Each employer shall ensure that all persons designated to supervise drivers receive at least 60 minutes of training on alcohol misuse and receive at least an additional 60 minutes of training on controlled substances use.

Return to duty: A driver who has engaged in conduct prohibited by subpart B of Part 382, shall undergo a return to duty alcohol test with an alcohol concentration of less than .02, and/or a negative controlled substance test, prior to performing any safety-sensitive function.

Follow-up: Applies to any driver who, upon referral by a Substance Abuse Professional (SAP) for engaging in conduct prohibited by subpart B of Part 382, must undergo follow-up testing. If referred, the driver must undergo a minimum of six (6) tests over a twelve-month period, for a maximum period of 60 months.

PREVIOUS EMPLOYER CONTROLLED SUBSTANCE & ALCOHOL TEST INQUIRY

As of January 6, 2020, employers are required to conduct both electronic queries in the Clearinghouse and traditional manual inquiries with previous employers to meet the three-year time frame required by 49 CFR § 391.23.

RETENTION OF RECORDS - 49 CFR 382.401

One year:

- Negative and cancelled drug test results.
- Alcohol test results indicating a breath alcohol concentration less than 0.02.

Two years:

Records related to the collection process and required training.

Five Years:

- Alcohol test results indicating a breath alcohol concentration (BAC) of 0.02 or greater.
- Verified positive drug test results.
- Any refusals to submit to required alcohol and/or drug tests.
- Required calibration results of EBT devices.
- Substance abuse professional's (SAP's) evaluations and referrals.
- Annual calendar year summary.

LOCATION OF REQUIRED RECORDS

- Must be maintained in a secure location.
- Must have limited access.
- Records shall be made available for inspection by authorized representatives of the FMCSA, UTC, and WSP.

SUPERVISOR TRAINING

- 60 minutes of training on alcohol abuse.
- 60 minutes of training on controlled substance abuse.
- Supervisors shall use this training to determine if reasonable suspicion testing is required on a driver.
- Training shall include physical, behavioral, speech, and performance indicators of alcohol and controlled substance misuse.

CONTROLLED SUBSTANCE AND ALCOHOL POLICY AND TRAINING

The employer shall provide educational materials that explain the following:

- The identity of carrier official designated to answer driver questions regarding controlled substance and alcohol testing.
- Which drivers are subject to Part 382.
- Information regarding what safety-sensitive functions are and when a driver is required to be in compliance with this part.
- What types of driver conduct are prohibited by Part 382.
- Procedures used in testing for controlled substances and alcohol.
- Explanation of what constitutes a refusal to submit to controlled substance and alcohol testing; and the consequences of such refusal.
- Requirement that a driver submit to required testing under Part 382.
- Consequences for any driver violating subpart B of Part 382.
- Information concerning the effects of controlled substance and alcohol use.
- The reporting requirements to the Drug and Alcohol Clearinghouse.

DRIVER CERTIFICATE OF RECEIPT

Each employer shall require each driver to sign a statement certifying that the driver has received the aforementioned information. This certification shall be maintained by the employer, subject to inspection by representatives of the FMCSA, UTC, and WSP.

COMMERCIAL DRIVER'S LICENSE (CDL) DRUG AND ALCOHOL CLEARINGHOUSE

This online database helps keep roads safer for all drivers by identifying, in real time, drivers prohibited from performing safety-sensitive functions, such as operating a commercial motor vehicle (CMV), due to a drug and alcohol program violation.

The Federal Motor Carrier Administration (FMCSA) established the Commercial Driver's License (CDL) Drug and Alcohol Clearinghouse (Clearinghouse). This database contains information pertaining to violations of the U.S. Department of Transportation (DOT) controlled substances (drug) and alcohol testing program for holders of CDLs.

The Clearinghouse rule requires FMCSA-regulated employers, medical review officers (MROs), substance abuse professionals (SAPs), consortia/third party administrators (C/TPAs), and other service agents to report to the Clearinghouse information related to violations of the drug and alcohol regulations in 49 Code of Federal Regulations, Parts 40 and 382 by current and prospective employees.

The Clearinghouse final rule requires the following:

- Employers must query the Clearinghouse for current and prospective employees' drug and alcohol violations before permitting those employees to operate a commercial motor vehicle (CMV) on public roads.
- Employers must annually query the Clearinghouse for each driver they currently employ.

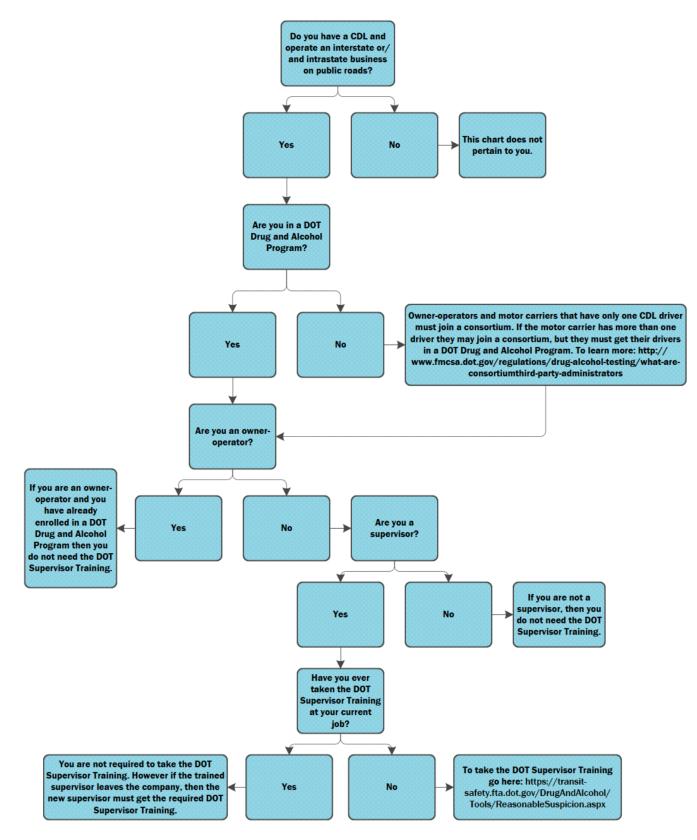
The Clearinghouse provides FMCSA and employers the necessary tools to identify drivers who are prohibited from operating a CMV based on DOT drug and alcohol program violations and ensure that such drivers receive the required evaluation and treatment before operating a CMV on public roads. Specifically, information maintained in the Clearinghouse enables employers to identify drivers who commit a drug or alcohol program violation while working for one employer, but who fail to subsequently inform another employer (as required by current regulations). Records of drug and alcohol program violations will remain in the Clearinghouse for five years, or until the driver has completed the return-to-duty process, whichever is later.

For further information for drivers and employers, including registration information, visit clearinghouse.fmcsa.dot.gov/learn.



U.S. Department of Transportation Drug & Alcohol Supervisor Training Guidance

August 27, 2015



APPENDIX B DRIVER NOTIFICATION LETTER

I certify that I have received a copy of, and have read, the above (Company) policy on alcohol and drug testing procedures.

I understand that as a condition of employment as a driver I must comply with these guidelines, and do agree that I will remain medically qualified by following these procedures.

If I develop a problem with alcohol or drug abuse during my employment with __(Company)__, I will seek assistance through the current alcohol and drug testing program administrator.

Signature_____

Date	Signed		
Date	Signed		

Employer: Retain in Employee's Confidential File

Alcohol and Controlled Substance Employee's Certified Receipt

Employee's Name

Company/Department

This is to certify that I have been provided educational materials that explain the requirements of 382.601 and my employer's policies and procedures with respect to meeting the requirements. The materials include detailed discussion of the following checked ($\sqrt{}$) items:

- _____1. The designated person to answer questions about the materials.
- _____2. The categories of drivers subject to Part 382.
- 3. Sufficient information about the safety-sensitive functions and periods of the workday that compliance is required.
 - 4. Specific information concerning prohibited driver conduct.
- 5. Circumstances under which a driver will be tested.
- 6. Test procedures, driver protection and integrity of the testing process, and safeguarding the validity of the test.
- 7. The requirement that tests are administered in accordance with Part 382.
- 8. An explanation of what will be considered a refusal to submit to a test and the consequences.
- 9. The consequences of Part 382 Subpart B violations including removal from safety-sensitive functions and 382.605 procedures.
- 10. The consequences for drivers found to have an alcohol concentration of 0.02 or greater but less than 0.04.
- 11. Information on the affect of alcohol and controlled substances use on:
 - > an individual's health
 - > signs and symptoms of a problem
 - > work
 - > personal life
 - > available methods of intervening when a problem is suspected
- 12. Optional information:

Employee's Signature

Date

Authorized Employer Representative

Date

Employer: Retain in Employee's Confidential File

I. Employer:

U.S. DEPARTMENT OF TRANSPORTATION DRUG AND ALCOHOL TESTING MIS DATA COLLECTION FORM

Calendar Year Covered by this Report:

ОМВ No. 2105-0529 Form DOT F 1385 (Rev. 4/2019)

Co	mpany Name:															
Do	ing Business As (I	DBA) Name	(if applica	able):												
Ad	ddress:										E-1	nail:				
	me of Certifying C															
Tel Pre	lephone: ()_ epared by (if differ	ent):				Date	e Cert	ified	:	Telep	hone: (
C/7 Check FM FM FF FF US FT	ΓPA Name and Te the DOT agency MCSA – Motor Ca AA – Aviation: Ca HMSA – Pipeline: RA – Railroad: To SCG – Maritime: ΓA – Transit vered Employees.	lephone (if a for which y rrier: DOT ertificate # (i (Check) Ga tal Number Vessel ID #	applicable) you are re #:	r: porting M le): lg Gas T rg Gas T rd/docume: r State-Iss	Tansmiss ransmiss nted Part ued):	and comp Owner-o ionGas 219 "Rule	Diete f operat Distr	t he ir tor: (c Plan ibutio)bser	formati circle one / Registra on Tra vations fe	on on that b) YES or ation # (if a nsport Haza or covered of	same line NO E pplicable) ardous Lid employee (If mo) e as appr xempt (C : quids 7	opriate Sircle C	e:)ne))rt Ca	YES or rbon Di	NO oxide_
	nter Total Numbe				<i>су-</i> 50158		.,	10.75	а сафи	, te caleg						
^(C)	Employee	Category		Т		er of Emplo Category	yees		and l cach	u have multi I (A) & (B). employee ca ach separate	Take that tegory and	filled-in f	orm and	make	e one cop	y for
III. Di	rug Testing Data	1	2	3	4	5		6	Ţ	8	9	10	11	l	12	13
		ೆಂಗ್		÷								Refusa	l Result			
Туре	of Test	Total Number Of Test Results [Should equal the sum of Columns 2, 3, 9, 10, 11, and 12]	Verified Negative Results	Verified Positive Results For One Or More Drugs	Positive For Marijuana	Positive For Cocaine	Positive For	PCP	Positive For Opioids	Positive For Amphetamines	Adulterated	Substituted	"Shy Bladder" ~ With No Medical	Explanation	Other Refusals To Submit To Testing	Cancelled Results
Prc-E	mployment													+		
Rande	om													+		
Post-/	Accident															
Reaso	mable Susp./Cause													+		
Retun	n-to-Duty															
Follow	w-Up													+		
TOTA	AL					<u> </u>	\vdash							+		
IV. Al	cohol Testing Dat	ia:	1	2	I	3	· · ·		4	5	6	7		8	9	
	Type of Test Pre-Employment Random Post-Accident Reasonable Susp./		Screening Test Results [Should equal the sum of Columns 2, 3, 7, and 8]	Screening Tests With Pressile Relevent 0.75		Screening Tests With Results 0.02 Or Greater		Number Of	Continuation Tests Results	Confirmation Tests With Results 0.02 Through 0.039	Confirmation Tests With Results 0.04 Or	mg"~~	Explanation Explanation	cfusals nit To	Testing Cancelled Results	
	Return-to-Duty															
	Follow-Up															
	TOTAL															

Employer: Retain in Employee's Confidential File

Observed Behavior – Reasonable Suspicion Record					
DRIVER'S NAME			DATE OBSERVED:		
		TIME OBSERVED:			
Street	City State	Zin	Froma.m.		
olleet	Oity Otate	Σip	Toa.m.	or p.m.	
substances. Per DOT r submit to a controlled su accordance with §382.6	equirements for reasc ubstance or alcohol te 03 determines that re	nable suspicion st if a superviso asonable suspi		all require the driver to is trained in	
Reasonable suspicion	determined for:	🗆 Alcohol	Controlled Subst	ances	
1. APPEARANCE: N Description:	Mark items tha Normal Sleep	t apply and d y Trem	escribe specifics	Cleanliness	
2. BEHAVIOR:		· . · .	NA L		
Normal Erratic Description:	Irritable In:	appropriate galet	y Mood swings	_ Letnargic	
0.005500					
3. SPEECH: Description:					
4. BODY ODORS:					
	HE CHRONIC AND V : I YES I NO		EFFECTS OF CONTROL	LED	
Evoloin:					
•					
6. OTHER OBSERVAT Explain:	IONS FOR REASON	ABLE SUSPIC	ION:		
	7	<u>WITNESSED </u>	<u>3Y:</u>		
				a.m. or p.m.	
Signature	Title		Preparation Date	Time	
				a.m. or p.m.	
Signature	Title		Preparation Date	Time	
The alcohol test must be administered within eight hours following a reasonable suspicion determination. <u>EMPLOYEE'S ACKNOWLEDGMENT AND CONSENT:</u>					
I acknowledge that I have consent to the testing.			for requesting this drug and	/or alcohol tesing and	
Employee Signature			Date		



Positive/Refused Drug/Alcohol Test Report by Employer

Employers use this form to report a positive or refused drug or alcohol test by a driver. A positive test result must include a copy of our <u>Positive/Refused Drug/Alcohol Test Report</u> (DR-500-013) completed by the Medical Review Officer/Breath Alcohol Technician. When completed, mail or fax this form and any required attachments to:

Suspensions Department of Licensing PO Box 9030 Olympia, WA 98507-9030

Fax: (360) 570-7826

Driver name (Last, First, Middle Initial)					
Driver license number	Date of birth		Last 4 digits of Social Security number Used for identification purposes. 42 USC 405(c)(2)(C).	XXX-XX-	
Employer/Motor carrier/Consortium name					
Employer/Motor carrier/Consortium mailing address		City		State	ZIP Code
(Area code) Employer telephone number		Employer email address			
Reason for selection	Reasonable suspic	ion	Post accident Return to c	duty 🗆	Follow-up
Test results The driver above has: Tested positive for drugs/alcohol on (attach report DR-500-013)					
□ Refused test on by: □ Failed to appear for testing □ Based on Positive/Refused Drug/Alcohol Test Report (attach report DR-500-013) □ Other:					

As the employer, motor carrier, or consortium, having a program subject to federal requirements under 49 CFR 40 or 655, I declare under penalty of perjury under the laws of the state of Washington that on the date of this test the foregoing and any attachments and information contained therein is true and correct.

Date a	nd place	

PRINT or TYPE name

Title

RCW 46.25.123

DR-500-005 (R/12/13)WA



Signature of employer, motor carrier, or consortium

TEP 3: Collector affixes bottle seal(s) to bottle(s). Collector dates seal(s). Donor initials seal(s), Donor completes STEP 5 on Copy 2 (MRO Copy) TEP 4: CHAIN OF CUSTODY - INITIATED BY COLLECTOR AND COMPLETED BY TEST FACILITY certify that the specimen given to me by the donor identified in the certification section on Copy 2 of this form was invested and released to the Delivery Service noted in accordance with applicable Federal requirements. Signature of Collector AM (PRINT) Collector's Name (First, MI, Last) Date (Mo/Day/Yr) CEEIVED AT LAB OR IITF: Primary Specimen Bottle Seal Intext (PRINT) Accessioner's Name (First, MI, Last) If NO, Enter remark in Step 5A. Signature of Accessioner If NO, Enter remark in Step 5A. FEP 5A: PRIMARY SPECIMEN REPORT - COMPLETED BY TEST FACILITY MDate (Mo/Day/Yr) NEGATIVE POSITIVE for: Marijuana Metabolite (Δ9-THCA) DILUTE Cocaine Metabolite (BZE) Amphetamine MDMA G-AcetyImorphine OXYC HYC PCP Codeine SUBSTITUTED INVALID RESULT Codeine		6
Preprior Name, Address, I.D. No. Preprior Name, Address, I.D. No. B. MRD Name, Address, Phone No. and Fax No. B. MRD Name, Address, Phone No. and Fax No. B. MRD Name, Address, Phone No. and Fax No. Denor SSN or Employee I.D. No. Specify Tosting Authority: HIS	FEDERAL DRU	
Preprior Name, Address, I.D. No. Preprior Name, Address, I.D. No. B. MRD Name, Address, Phone No. and Fax No. B. MRD Name, Address, Phone No. and Fax No. B. MRD Name, Address, Phone No. and Fax No. Denor SSN or Employee I.D. No. Specify Tosting Authority: HIS		
Employer Name, Address, I.D. No. B. MRO Name, Address, Phone No. and Fax No. Donor SSN or Employee I.D. No.		
Doror SSN or Employee LD No. Specify Testing Authon'ty: HINS		
Specify DOT Agency: INCSA IFA IF	 Employer Name, Address, I.D. No. 	B. MRO Name, Address, Phone No. and Fax No.
Specify DOT Agency: INCSA IFA IF		
Specify DOT Agency: INCSA IFA IF		
Specify DOT Agency: INCSA IFA IF		
Specify DOT Agency: INCSA IFA IF	C. Donor SSN or Employee I.D. No.	
Drug Tests to be Performent: THC, COC, PCP, OPI, AMP THC & COC ONI Other (specify) Collector Phone No. Collector Fax No. Collector Affixes bottle seal(s) to bottle(s). Collector dates seal(s). Donor initials seal(s). Donor completes STEP 5 on Copy 2 (MRO Copy) TEP 4: ChAIN OF CUSTODY - INITIATED BY COLLECTOR AND COMPLETED BY TEST FACILITY Whit if a genome geno Tom By the door dated and the catellacian core Capy 2 of the fax meas PHONY barries and the catellacian core Capy 2 of the fax meas PHONY Determined The Control of the catellacian core Capy 2 of the fax meas PHONY Determined The Control of the catellacian core Capy 2 of the fax meas PHONY Determined The Control of the catellacian core Capy 2 of the fax meas PHONY Determined The Control of the catellacian core Capy 2 of the fax meas PHONY Determined The Control of the catellacian core Capy 2 of the fax meas PHONY Determined The Control of the catellacian core cape 2 of the fax meas PHONE Determined The Control of the control		
L: Collector Phone No		
Collector Phone No. Collector Fax No. Collector		AMP THC & COC Only Other (specify)
Collector Fax No. EP 2: COMPLETED BY COLLECTOR (make remarks when appropriate) Collector neads specimen temperature within 4 minutes. mperature burners f0 ² and 100 PP by the low classified in the confidence of the control o	5. Collection Site Address.	Dellara Dises No
TEP 2: COMPLETED BY COLLECTOR (make remarks when appropriate) Collector reads specimen temperature within 4 minutes. migrature biowen 0° and 100° P? Was No, Enter Remark Collector: Split No, Enter Remark No Specifies BOTLE(s) RELEASEDTO: No No No No No No Specifies BOTLE(s) RELEASEDTO: No Specifies BOTLE(s) ReleaseDTO BOTLE(s) RELEASEDTO: No		Collector Phone No
migrareature between 60° and 100° F? No. Enter Remark Collector: Split Signature of Centry (Signature of Centry (Signature of Collector dates seal(s), Donor initials seal(s), Donor completes STEP 5 on Copy 2 (MRO Copy) TEP 3: Collector affixes both eseal(s) to both (s), Collector dates seal(s), Donor initials seal(s), Donor completes STEP 5 on Copy 2 (MRO Copy) TEP 3: Collector affixes both eseal(s) to both (s), Collector dates seal(s), Donor initials seal(s), Donor completes STEP 5 on Copy 2 (MRO Copy) TEP 3: Collector affixes both eseal(s) to both (s), Collector dates seal(s), Donor initials seal(s), Donor completes STEP 5 on Copy 2 (MRO Copy) TEP 4: CHAN OF CUSTODY - INITIATED BY COLLECTOR AND COMPLETED BY TEST FACILITY Signature of Calector Signature of Calector (PRINT) Collector's Name (First, M, Last) Date (MoDayn'ty) Time d Calector (PRINT) Collector's Name (First, M, Last) (PRINT) Collector (PRINT) (PRINT) Collector's Name (First, M, Last) (PRINT) Collector (PRINT) (PRINT) Collector's Name (First, M, Last) (PRINT) Collector (PRINT) (PRINT) Collector's Name (First, M, Last) (PRINT) Collector (PRINT) (PRINT) Collector (PRINT) (PRINT) Collector (PRINT) (PRINT) Collector (PRINT) (PRINT) Contry (PRINT) (PRINT) Contry (PRINT)		
EMARKS EMARKS EMARKS EMARKS EP 3: Collector affixes bottle seal(s) to bottle(s). Collector dates seal(s). Donor initials seal(s). Donor completes STEP 5 on Copy 2 (MRO Copy) (MRO Copy) (MRO CUSTODY - INITIATED BY COLLECTOR AND COMPLETED BY TEST FACLUTY SPECIMER BOTTLE(S) RELEASED TO: Sealed and released to the Delivery Service noted in accordance with applicable Federal requirements (
TEP 4: CHAIN OF CUSTODY - INITIATED BY COLLECTOR AND COMPLÉTED BY TEST FACILITY Tere 4: CHAIN OF CUSTODY - INITIATED BY COLLECTOR AND COMPLÉTED BY TEST FACILITY SPECIALEN BOTTLE(S) RELEASED TO: SPECIALEN ROTTLE(S) RELEASED TO: SPECIALEN ROTTLE(S) RELEASED TO: SPECIALEN ROTTLE(S) RELEASED TO: SPECIALEN ROTTLE(S) RELEASED TO: SPECIALEN RE	REMARKS	
TEP 4: CHAIN OF CUSTODY - INITIATED BY COLLECTOR AND COMPLÉTED BY TEST FACILITY Tere 4: CHAIN OF CUSTODY - INITIATED BY COLLECTOR AND COMPLÉTED BY TEST FACILITY SPECIALEN BOTTLE(S) RELEASED TO: SPECIALEN ROTTLE(S) RELEASED TO: SPECIALEN ROTTLE(S) RELEASED TO: SPECIALEN ROTTLE(S) RELEASED TO: SPECIALEN ROTTLE(S) RELEASED TO: SPECIALEN RE		
SPECIMEN BOTTLE(S) RELEASED TC: Signature of Collector AM (PRINT) Collector's Name (First, M, Last) Signature of Collector Signature of Corliging Technician/Signature Signature of Corliging Technic	TEP 4: CHAIN OF CUSTODY - INITIATED BY COLLECTOR	R AND COMPLETED BY TEST FACILITY
Signature of Collector AM (PRINT) Collector's Name (First, ML, Last) Date (Mo/Day/Yy) Time of Collector CECIVED AT LAB OR INTF: Primary Specimen Primary Specimen Signature of Accessioner Primary Specimen SPECIMEN BOTTLE(S) RELEASED TO (PRINT) Accessioner's Name (First, ML, Last) Date (Mo/Day/Yy) Time of Collection (PRINT) Accessioner's Name (First, ML, Last) Date (Mo/Day/Yy) Time of Collection (PRINT) Accessioner's Name (First, ML, Last) Date (Mo/Day/Yy) Time of Collection (PRINT) Accessioner's Name (First, ML, Last) Date (Mo/Day/Yy) Time of Collection (PRINT) Accessioner's Name (First, ML, Last) Date (Mo/Day/Yy) Time of Collection (PRINT) Collector's Name (First, ML, Last) Date (Mo/Day/Yy) Time of Collection (PRINT) Control (Marcia) (Marcharmphetamine) MDA G-Accetylimorphine OXYC (Direction) (PRINT) Control (Marcia) (Marcharmphetamine) MDA G-Accetylimorphine OXYC (Direction) (PRINT) Control (Marcia) (Marcharmphetamine) INVALID RESULT Extended to this form was examined to form the specime in Accordance with applicable Fielderal requirement (Signature of Centritying Technician/Scientist's Name (First, M, La	certify that the specimen given to me by the donor identified in the	e certification section on Copy 2 of this form was SPECIMEN BOTTLE(S) RELEASED TO:
(PRINT) Collector's Name (First, ML, Last) Date (Mo/Day/Yr) Tame of Collector ECEIVED AT LAB OR ITF: Bignature of Accessioner Primary Spocimen Botto Seal Intact PSECIMEN BOTTLE(S) RELEASED TO: Image: Collector of the seal intact Primary Spocimen Botto Seal Intact PSECIMEN BOTTLE(S) RELEASED TO: Image: Collector of the seal intact Primary Spocimen Botto Seal Intact PSECIMEN BOTTLE(S) RELEASED TO: Image: Collector of the seal intact Primary Spocimen Integration of the seal Intact PSECIMEN BOTTLE(S) RELEASED TO: Image: Collector of the seal intact Primary Spocimen Integration of the seal Intact PSECIMEN BOTTLE(S) RELEASED TO: Image: Collector of the seal intact Primary Spocimen Integration of the seal Intact PSECIMEN BOTTLE(S) RELEASED TO: Image: Collector of the seal intact Primary Spocimen Integration of the seal intact PSECIMEN BOTTLE(S) RELEASED TO: Image: Collector of the seal intact PSECIMEN BOTTLE OXYM IHYC Image: Collector of the seal intact PSECIMEN BOTTLE OXYM IHYC Image: Collector of the seal intact PSECIMEN BOTTLE OXYM IHYC Image: Collector of the seal intact PSECIMEN BOTTLE OXYM IHYC Image: Collector intact PSECIMEN BOTTLE		
PRINT Collector's Name (First, ML, Last) Date (Mo/Day/Yr) Time of Collections Name of Delivery Service ECEIVED AT LAB OR IITF: Signature of Accessioner Signature of Accessioner Prinary Spectrum Spectmen Bottle Seal Intact Prinary Spectrum Spectmen Bottle Seal Intact Prinary Spectrum Spectmen Bottle Seal Intact Prinary Spectrum Spectmen Accessioner Spectmen Accessio	Signature of Collector	700
ECEIVED AT LAB OR IITF: Signature of Accessioner Signature of Accessioner (PRINT) Accessioner's Name (First, ML Last) Permary Speciment Perm	(PRINT) Collector's Name (First. MI. Last)	
Signature of Accessioner (PRINT) Accessioner's Name (First, MI, Last) (PRINT) Accessioner's Name (First, MI, Last) (PRINT) Accessioner's Name (First, MI, Last) INDECIMEN REPORT - COMPLETED BY TEST FACILITY INDECIMEN REPORT - COMPLETED BY SPECIMEN BOTT INTER Colspan="2">INTER Colspan="2" INTER Colsp	RECEIVED AT LAB OR IITF:	Primary Specimen SPECIMEN BOTTLE(S) RELEASED TO:
(PRINT) Accessioner's Name (First, ML, Last) TEP 5A: PRIMARY SPECIMEN REPORT - COMPLETED BY TEST FACILITY REGATIVE for: POSITIVE for: Concenter Metabolite (BZE) Amphretamine MDA G-Acetylmorphine OXYC HYC DILUTE Coccenter Metabolite (BZE) Amphretamine MDA G-Acetylmorphine OXYC HYC Coccenter Metabolite (BZE) Amphretamine MDA G-Acetylmorphine OXYM HY Cocderine POSP] REJECTED FOR TESTING ADULTERATED SUBSTITUTED INVALID RESULT REMARKS: est Facility (if different from above) :	Signature of Accessione	
TEP 5A: PRIMARY SPECIMEN REPORT - COMPLETED BY TEST FACILITY INEGATIVE POSITIVE for: Marjuana Metabolite (B2E) Amphetamine MDA 6-Acetylmorphine OXYC HYC DILUTE Cocaine Metabolite (B2E) Amphetamine MDA 6-Acetylmorphine OXYM HYC REJECTED FOR TESTING ADULTERATED SUBSTITUTED INVALID RESULT Codeine OXYM HYC REJECTED FOR TESTING ADULTERATED SUBSTITUTED INVALID RESULT Codeine Codeine Codeine REMARKS:	(DDINT) Assessions's Name (East Million)	
DILUTE Coccaine Metabolite (BZE) Amphetamine MDA Morphine OXYM HY Codeine OXYM HY Codeine Codeine OXYM HY Codeine	TEP 5A: PRIMARY SPECIMEN REPORT - COMPLETED B	Y TEST FACILITY
REJECTED FOR TESTING ADULTERATED SUBSTRUTED INVALID RESULT NEMARKS:	DILUTE Cocaine Metabol	lite (BZE) Amphetamine MDA Morphine OXYM HY
REMARKS: est Facility (if different from above) : certify that the specimen identified on this form was examined upon receipt, handled using chain of custody procedures, analyzed, and reported in accordance with applicable Federal requirements Signature of Certifying Technician/Scientist (PRINT) Certifying Technician/Scientist's Name (First, ML Last) Date (Mo/Day/Yr) TEP 5b: COMPLETED BY SPLIT TESTING LABORATORY Laboratory Name PAILED TO RECONFIRMED FAILED TO RECONFIRM - REASON Laboratory Name Certify that the split specimen identified on this form was examined upon receipt, handled using chain of custody procedures, analyzed, and reported in accordance with applicable Federal requirements. Laboratory Name Image: Certify that the split specimen identified on this form was examined upon receipt, handled using chain of custody procedures, analyzed, and reported in accordance with applicable Federal requirements. Market in accordance with applicable Federal requirements Market in accordance with applicable Federal requirements. Market Signature of Certifying Scientists (PRINT) Certifying Scientist's Name (First, ML Last) Date (Mo/Day/Yr) Date (Mo/Day/Yr) Signature of Certifying Scientists Date (Mo/Day/Yr) Date (Mo/Day/Yr) Specimen identified on this procedures A PLACE O0000001 Date (Mo/Day/Yr) Date (Mo/Day/Yr) Date (Mo/Day/Yr)		
est Facility (if different from above) :	REMARKS:	
Certify that the specimen identified on this form was examined opon receipt, handled using chain of custody procedures, analyzed, and reported in accordance with applicable Federal requirements Signature of Certifying Technician/Scientist's Name (First, MI, Last)		
TEP 5b: COMPLETED BY SPLIT TESTING LABORATORY Laboratory Name	certify that the specimen identified on this form was examined upon recei	pt, handled using chain of custody procedures, analyzed, and reported in accordance with applicable Federal requirements
TEP 5b: COMPLETED BY SPLIT TESTING LABORATORY Laboratory Name	x	
Laboratory Name		
Laboratory Name I Certify that the split specimen identified on this form was examined upon receipt, handled using chain of custody procedures, analyzed, and reported in accordance with applicable Federal requirements. Laboratory Address X Laboratory Address Y Vignature of Certifying Scientist (PRINT) Certifying Scientist's Name (First, MI, Last) Vignature of Certifying Scientist (PRINT) Certifying Scientist's Name (First, MI, Last) Vignature of Certifying Scientist (PRINT) Certifying Scientist's Name (First, MI, Last) Vignature of Certifying Scientist (PRINT) Certifying Scientist's Name (First, MI, Last) Vignature of Certifying Scientist (PRINT) Certifying Scientist's Name (First, MI, Last) Vignative of Certifying Scientist (PRINT) Certifying Scientist's Name (First, MI, Last) Vignative of Certifying Scientist (PRINT) Certifying Scientist's Name (First, MI, Last) Vignative of Certifying Scientist (PRINT) Certifying Scientist's Name (First, MI, Last) Vignative of Certifying Scientist (PLACE (VER) 00000001 Vignative of Certifying Scientist (Mor/Day/Yr) Denor's Initials (Mor/Day/Yr) Determine (Mor/Day/Yr) Determine (Mor/Day/Yr) SEECUMEN UD NO. (Mor/Day/Yr)		_
Laboratory Address X	Leboratory Name	he split specimen identified on this form was examined upon receipt, handled using chain of custody procedures, analyzed,
Laboratory Address Signature of Certifying Scientist (PRINT) Certifying Scientist's Name (First, MI, Last) Date (Mo/Day/Yr) Image: Constraint of the second	and reported by	r autoroance with appricable reperar requirements.
Image: Non-Speciment in the image: Non-Sp	Laboratory Address Sign	ature of Certifying Scientist (PRINT) Certifying Scientist's Name (First, MI, Last) Date (Mo/Day/Yr)
Image: Non-Speciment in the image: Non-Sp		
Image: Non-Speciment in the image: Non-Sp		0000004
0000001 SPECIMEN ID NO. Over CAP SEAL Denor's Initials 00000001 SPECIMEN ID NO. B (SPLIT) OUCOOD1 SPECIMEN BOTTLE OVER CAP 00000001 SPECIMEN BOTTLE SEAL		
Denor's Initials	0000001	CAP SEAL
0000001 (SPLIT) OVER SPECIMEN BOTTLE Date (MorDay/Yr)	SPECIMEN ID NU.	
Immunitie B Over CAP SPECIMEN BOTTLE Date (Mo/Day/Yr) SPECIMEN UD NO SPECIMEN UD NO SPECIMEN UD NO SPECIMEN UD NO		0000001
SPECIMEN ID NO		(OVER) SPECIMEN BOTTLE Date (Moi/Day/Yr)
	(
		COPY 1 - TEST FACILITY COPY
COPY 1 - TEST FACILITY COPY		

	U.S. Departmen	it of Transporta	ation (DOT)	[Print Screening Results
		Testing Form			Here or Affix with
(The instructions for completin	ng this form are on the back	of Copy 3)		Tamper Evident Tape
Step 1: TO BE COMPLETED	BY ALCOHOL TECHNIC	CIAN			
A: Employee Name	(Desired) (Direct M.I. Lee			_ i	
B: SSN or Employee ID No.	(Print) (First, M.I., Las	SL)		_ !	
C: Employer Name Street City, State, Zip				 	
DER Name and		······	()		
Telephone No.	DER Name		DER Phone Number	— i	
D: Reason for Test: 🗆 Rando	m 🛛 Reasonable Susp 🗆 Po	st-Accident 🛛 Return to I	Duty 🛛 Follow-up 🗌 Pre-employ	ment	
STEP 2: TO BE COMPLETI	ED BY EMPLOYEE				
I certify that I am about to su identifying information provid			Transportation regulations and the	hat the	Print Confirmation Results Here or Affix with Tamper Evident
Signature of Employee			Date Month Day Year		Таре
STEP 3: TO BE COMPLET					
(If the technician conducting t each technician must complete individual in accordance with 40, that I am qualified to oper TECHNICIAN: □ BAT SCREENING TEST: (For B	he screening test is not the set their own form.) I certify t the procedures established i ate the testing device(s) iden STT DEVICE: REATH DEVICE * write in the	ame technician who will b that I have conducted alco in the US Department of T titified, and that the results SALIVA BREATH * e space below <u>only</u> if the tes	15-Minute Wait: OYes No ting device is <u>not</u> designed to <u>print.</u>	Part	
Test # Testing Device Name CONFIRMATION TEST: Re	Device Serial # <u>OR</u> Lot #		Time Reading Time Result		
REMARKS:					
	-6			 	Print Additional Results Here or Affix With Tamper Evident Tape
Alcohol Technician's Compan	y	Company Street Address	<u> </u>		
(PRINT) Alcohol Technician'	s Name (First, M.I., Last)	Company City, State, Zip	Description () Description () Descrip		
Signature of Alcohol Technician		Date Mon			
STEP 4: TO BE COMPLET	ED BY EMPLOYEE IF TES	ST RESULT IS 0.02 OR H	IGHER		
I certify that I have submitted	to the alcohol test, the resul	ts of which are accurately	recorded on this form. I underst ecause the results are 0.02 or grea		
Signature of Employee	· · · · · · · · · · · · · · · · · · ·	· · · · · · · · · · · · · · · · · · ·	Date Month Day Year		
Form DOT F 1380 (Rev. 5/200	(8)		OMB No. 210	5-0529	

COPY 1 – ORIGINAL – FORWARD TO THE EMPLOYER

Rev. August 2011

Federal Drug Testing Custody and Control Form (CCF) and/or U.S. Department of Transportation Alcohol Testing Form (ATF) Suppliers

*****The following list is being provided as potential sources for purchasing the Federal Drug Testing Custody and Control Form and/or U.S. Department of Transportation Alcohol Testing Form. The Department of Transportation is providing this information as a courtesy and does not consider this an endorsement of any company. Therefore, you may wish to consider other available sources.

Alpha Pro Solutions, Inc. ~ ATF only

735 Arlington Ave North, Ste. 104 St. Petersburg, FL 33701 Phone: 800-277-1997 Fax: 775-871-8538 www.alphaprosolutions.com

Atlantic Business Forms Inc. ~ CCF only

1520 Ednam Forrest Drive Richmond, VA 23233 Phone: 804-741-0537 Fax: 804-741-0538

CMI, Inc. ~ ATF only

316 East Ninth Street Owensboro, KY 42303 Phone: 866-835-0690 Fax: 270-685-6268 Contact: Customer Service www.alcoholtest.com

Draeger Safety Diagnostics, Inc. ~ ATF only

4040 W. Royal Ln, Ste 136 Irving, TX 75063 Phone: 866-385-5900 Fax: 972-929-1260 info@dsdi.biz

Intoximeters, Inc. ~ ATF only

8110 Lackland Road St. Louis, MO 63114 Phone: 800-451-8639 Fax: 314-429-4170 Contact: Customer Service www.intox.com

J. J. Keller & Associates, Inc. ~ CCF & ATF

3003 Breezewood Lane Neenah, WI 54957 Phone: 800-327-6868 Fax: 800-727-7516 www.jjkeller.com

Khantact USA, Inc. ~ ATF only 37 N. Hillside Ave. Hillside, IL 60162 Phone: 800-742-4909

Fax: 708-449-7832 www.kahntactusa.com

LAB Documents ~ CCF & ATF

1911 Vernon North Kansas City, MO 64116 Phone: 816-584-9033 Fax: 816-584-9034 Contact: mmaddox@mindspring.com

Lifeloc Technologies, Inc. ~ ATF only

12441 W. 49th Ave., Ste. 4 Wheat Ridge, CO 80033 Phone: 800-722-4872 Fax: 303-431-1423 info@lifeloc.com

Section 2

Commercial Driver's License Standards, Requirements, And Penalties

(49 CFR, Part 383)

PURPOSE of 49 CFR, Part 383: to help reduce or prevent commercial vehicle accidents, fatalities, and injuries by:

- Requiring that no driver has more than one driver's license.
- Disqualifying drivers who have committed certain serious traffic violations, or other specified offenses.
- Strengthening licensing and testing standards.

Commercial Driver's License Information System (CDLIS): The CDLIS enables the States to exchange information about the driving records and driver's licenses of commercial vehicle drivers. This helps assure that only one license is issued to a driver and that disqualified drivers are prevented from obtaining a CDL. Employers may obtain an abstract of driving records from the Washington State Department of Licensing.

A COMMERCIAL DRIVER'S LICENSE (CDL) IS REQUIRED TO OPERATE ANY OF THE FOLLOWING VEHICLES:

CDL CLASS A:Any combination of vehicles with a gross combination weight rating (GCWR) of26,001 pounds or more provided the GVWR of the vehicle(s) being towed is in excess of 10,000 pounds.CDL CLASS B:Any single vehicle with a GVWR of 26,001 pounds or more, or any such vehicletowing a vehicle not in excess of 10,000 pounds GVWR.

CDL CLASS C: Any single vehicle, or combination of vehicles, that meets neither the definition of Group A nor that of Group B as contained in this section, but that either is designed to transport 16 or more passengers including the driver, or is used in the transportation of hazardous materials as defined in § 383.5.

ENDORSEMENTS/RESTRICTIONS:

ENDORSEMENT P:	Passenger Endorsement (Required for drivers of passenger vehicles
	designed to carry 16 or more passengers including the driver and school
	buses.)
ENDORSEMENT S:	School Bus Endorsement
ENDORSEMENT H:	Placarded hazardous materials
ENDORSEMENT N:	Tank vehicles (Liquids/Gases)
ENDORSEMENT T:	Double and triple trailer combination unit
ENDORSEMENT X:	Both tank vehicles and placarded hazardous materials
RESTRICTION L:	Non-air brake commercial vehicles only
RESTRICTION Z:	No full air brake equipped commercial motor vehicles
RESTRICTION E:	No manual transmission equipped commercial motor vehicles
RESTRICTION O:	No tractor-trailer commercial motor vehicles
RESTRICTION M:	No Class A passenger vehicles
RESTRICTION N:	No Class A and B passenger vehicles
RESTRICTION K:	Declared intrastate only CDL driver
RESTRICTION V:	Medical Variance

*Air Brake Restrictions: If an applicant fails the air brake section of the knowledge test, or performs the skills test in a vehicle not equipped with air brakes, the applicant's CDL, if issued, will indicate the license holder may not operate any commercial vehicle equipped with air brakes.

DRIVERS EXEMPT FROM HAVING TO OBTAIN A CDL.

- 1. Farmers transporting farm equipment, supplies or products to or from a farm -- in a farm vehicle -- are exempt provided:
 - The vehicle is not used in the operation of for-hire motor carriage.
 - The vehicle is used within 150 miles of the farm.
- 2. Fire fighters and law enforcement officers operating emergency equipment are exempt provided:
 - They have completed the Emergency Vehicle Accident Prevention Program (EVAP).
 - They carry a card certifying completion.
- 3. Recreation Vehicle Operators are exempt when driving RV's for non-commercial purposes. This includes horse trailers and 2-axle rental trucks for non-commercial use.
- 4. Active duty military personnel who operate commercial motor vehicles for military purposes.

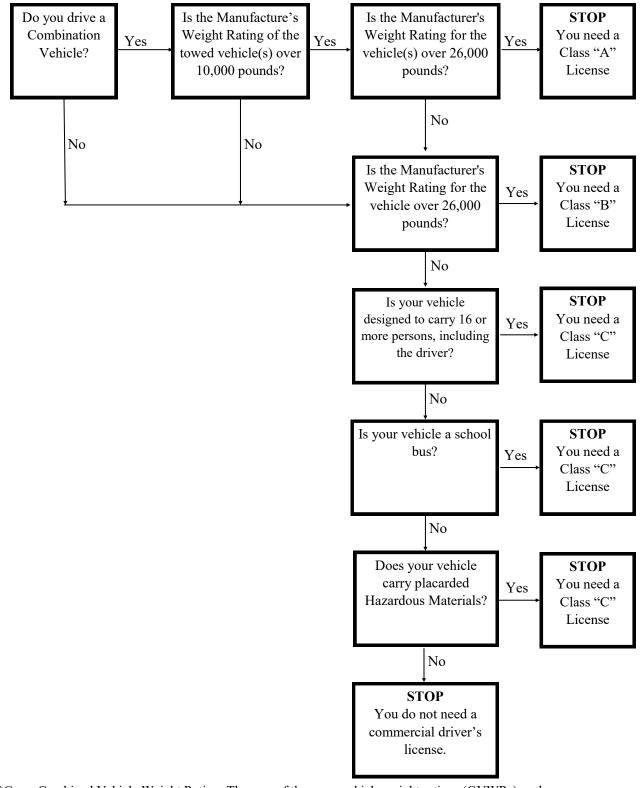
49 CFR, Part 383 contains the following provisions:

- A commercial driver cannot have more than one driver's license.
- A commercial driver seeking an endorsement must pass a written test and a skill test to qualify for a commercial driver's license.
- A commercial driver seeking endorsements for hazardous materials will be required to have a background check under provisions of the USA PATRIOT ACT of 2001. A driver with a current hazardous materials endorsement will be required to have a background check before renewal of the license endorsement.
- A driver must notify their employer of all traffic convictions committed while operating a commercial vehicle. Notification must be in writing within 30 days of the conviction.
- A driver must notify their employer of suspended, canceled, revoked licenses, or disqualification from driving a commercial motor vehicle (CMV) by the end of the business day following the day the employee received notice.
- A driver must give 10 years previous employment information when applying for employment as an operator of a commercial motor vehicle.
 - An employer may not allow a person to operate a commercial motor vehicle if:
 - > Driver's license is suspended, revoked or canceled.
 - > Driver is disqualified from driving.
 - > Driver has more than one driver's license.

Note: See chart on the following page to determine if you need a CDL.

DO YOU NEED A COMMERCIAL DRIVER'S LICENSE?

There are three types of Commercial Driver's Licenses, Class "A," Class "B," and Class "C." To see if you need a Commercial Driver's License, answer the questions and follow the arrows:



*Gross Combined Vehicle Weight Rating: The sum of the gross vehicle weight ratings (GVWRs) or the gross vehicle weights (GVWs) of the power unit and the towed unit(s), or any combination thereof, that produces the highest value.

Type of certification and status	Self-certify as this type if you	Medical documents required
 Non-excepted interstate commercial driver Status: Self-certification: Non-excepted interstate Medical certification: Certified 	 Cross state lines driving a commercial vehicle. Transport cargo that isn't from WA or is leaving WA. Deliver cargo to WA ports. Deliver goods, including logs, to WA ports. Deliver goods across state lines. Drive a school bus with passengers crossing state lines to events. 	Medical Examiner's Certificate – must be submitted to us and added to the driver record. Other documents: If you have a disqualifying medical condition, submit a current <u>Federal</u> <u>Exemption</u> and/or <u>SPE form</u> .
Excepted interstate commercial driver Status: • Self-certification: Excepted interstate • Medical certification: • No waiver requirements: No status • With waiver requirements: Certified	 Drive a school bus with students crossing state lines to and from school. Occasionally transport personal property without compensation. Operate a government vehicle or emergency response vehicle. Make emergency deliveries of propane or home heating oil. Drive across state lines for city, county, or state-owned and operated transit organizations. Haul or deliver mail, supplies, or other goods as an employee of federal, state, or local government. 	Medical Examiners Certificate – must be submitted to us and added to the driver record. Other documents: If you're required to have an <u>intrastate medical waiver</u> , it must be valid and you must carry it while driving in WA.
Non-excepted intrastate driver Status: • Self-certification: Non-Excepted intrastate • Medical certification: • No waiver requirements: No status • With waiver requirements: Certified	 Don't cross state lines while operating a commercial vehicle. Transport cargo that originated in and stays in WA. Driver a school bus that only transports passengers within WA. Drive trucks that only transport and deliver goods to and from WA addresses. 	Medical Examiners Certificate – must be submitted to us and added to the driver record. Other documents: If you're required to have an <u>intrastate medical waiver</u> , it must be valid and you must carry it when you're driving a commercial vehicle.
Excepted intrastate driver Status: • Self-certification: Excepted intrastate • Medical certification: Not required on file	Do not operate a commercial motor vehicle.	No documents required.

Self- Certification Options

DRIVERS CAN BE DISQUALIFIED OR LOSE THEIR COMMERCIAL DRIV-ER'S LICENSES FOR CERTAIN CONVICTIONS.

60-day and 120-day disqualifications:

If convicted on a railroad highway grade crossing violation, 60 days for first violation, 120 days for second violation within any three-year period.

If convicted on two serious traffic violations within 3 years, a driver may lose their license for 60 days. A third conviction within 3 years results in a 120-day disqualification.

Serious violations include the following:

- 1. Excessive speed (15 MPH or more over posted speed limit).
- 2. Reckless driving (RCW 46.61.500).
- 3. Negligent driving (RCW 46.61.525).
- 4. Following too close (RCW 46.61.145).
- 5. Improper/erratic lane changes.
 - Overtaking on the right (RCW 46.61.115).
 - Limitations on overtaking on the left (RCW 46.61.120).
 - Limitations on driving to the left of the center of the roadway (RCW 46.61.125).

180 days to two year's disqualifications:

A driver is disqualified for at least 180 days, up to two years, for the following convictions:

- Violation of an out-of-service order while transporting hazardous materials requiring placards.
- Violation of an out-of-service order while operating a bus designed to carry 16 or more passengers.

One year disqualifications:

A driver is disqualified for not less than one year for a first-time conviction on the following offenses:

- Driving under the influence of alcohol or any drugs;
- Driving with an alcohol concentration of .04 or more;
- Leaving the scene of an accident;
- Using a commercial vehicle in the commission of a felony;
- Refusing to take a blood-alcohol test; or
- A third conviction on railroad grade crossing violation within three year

Three year disqualifications:

A driver is disqualified for at least three years:

- If convicted of any of the above-listed one-year offenses while transporting hazardous materials;
- A second conviction in a period of 10 years on a violation of an out-of-service order involving transportation of placarded hazardous materials or a bus designed for 16 or more passengers.

Lifetime disqualifications:

A person may be disqualified from driving a commercial motor vehicle for life for the following:

- A second conviction for any of the above-listed offenses. (The second conviction may be for the same or a different offense.)
- For using a commercial motor vehicle in the commission of a felony involving the manufacture, distribution, or dispensing of a controlled substance, or possession with intent to manufacture, distribute, or dispense a controlled substance.
- Three or more disqualifications within 5 years for confirmed positive drug or alcohol test under 49 CFR Part 382 and 49 CFR Part 40.

Notification to employer and licensing State required: Upon conviction for any State or local traffic violation, drivers must notify the Department of Licensing (except for parking infractions) and must notify their employer(s) within 30 days. This notification must include the following information:

- Driver's full name.
- Driver's license number.
- Date of conviction.
- Details about the offense, including any resulting suspension, revocation, or cancellation of driving privileges.
- Indication of whether the violation happened in a commercial motor vehicle.
- Location of offense.
- Driver's signature.

Notification to employer of driver's license suspensions: Drivers must provide their employer(s) notice by the end of the business day following the day the driver is informed of suspension, inactivation, revocation, cancellation, disqualification, or loss of the right to operate a commercial motor vehicle for any period.

For further guidance concerning Washington State Commercial Driver Licenses, contact:

Driver Examining Department of Licensing P O Box 9030 Olympia, WA 98504-9030 Telephone: (360) 902-3859

Section 3

Qualifications Of Drivers

(49 CFR, Part 391)

Drivers must be qualified to operate commercial vehicles. Part 391 explains what a carrier must do to qualify drivers.

Generally, a commercial motor vehicle driver must meet the following requirements:

- Be in good health.
- Be at least 18 years of age (if operating exclusively in Washington intrastate commerce). Drivers operating in interstate commerce must be at least 21 years of age.
- Speak and read English well enough to converse with the general public, understand highway traffic signs and signals, respond to official questions, and make legible entries on reports and records.
- Be able to drive the vehicle safely.
- Be able to determine whether the vehicle is safely loaded.
- Know how to block, brace, and tie down cargo.
- Have only one valid commercial driver's license.
- Not be disqualified to drive a commercial motor vehicle.
- Provide an employing motor carrier with a list of all motor vehicle violations or a signed statement that the driver has not been convicted of any motor vehicle violations during the past 12 months. A disqualified driver must not be allowed to drive a commercial motor vehicle for any reason.
- Pass a driver's road test.
- Test negatively for controlled substances.
- Complete an application for employment.

PHYSICAL QUALIFICATIONS AND EXAMINATIONS

All drivers of commercial vehicles must pass a physical examination before operating a commercial motor vehicle. If the driver passes the physical, the driver will receive a medical examiner's certificate.

MEDICAL CERTIFICATE REQUIREMENTS CFR PART 391.41

Drivers subject to this part must not operate a commercial motor vehicle with a GVWR of 10,001 pounds or more, unless they are medically certified as physically qualified to do so, and, when on-duty has on their person the original, or a copy, of a current medical examiner's certificate that they are physically qualified to drive a commercial motor vehicle. Drivers are required to obtain their FMCSA medical examination from a **certified medical examiner that is listed on the National Registry**.

To find a list of certified medical examiners in your area, follow the link to the National Registry website at:

https://nationalregistry.fmcsa.dot.gov

Enter the City, State or ZIP Code to find an examiner. You can also use the Advanced Search option to look up a medical examiner by specific search criteria.

<u>CDL exception</u>. A driver required to have a commercial driver's license or a commercial learner's permit under 49 CFR part 383, and who has a current medical examiner's certificate documenting that they meet the physical qualification requirements of this part, no longer needs to carry on their person the medical examiner's certificate specified at § 391.43(h).

CDL drivers should carry a copy of the medical examiner's certificate for 15 days after the examination to allow time for the Department of Licensing to attach the certification to the driver's license.

The certificate must be renewed every two years, or sooner if instructed by the medical examiner.

Part 391.43 contains instructions for performing and recording physical examinations. The primary physical requirements are:

- Drivers must have good eyesight. Glasses or contact lenses are permitted.
- Drivers must hear well. Hearing aids are permitted.
- Drivers must not use nor be addicted to amphetamines, narcotics, or other drugs that may keep the driver from driving safely.
- Drivers cannot be clinically diagnosed as an alcoholic.

Common diseases or health problems that may keep a driver from passing the physical are:

- Chronic high blood pressure.
- Diabetes, if controlled by insulin.
- Breathing problems such as asthma and emphysema.
- Disqualifying heart disease.
- Impairment of normal body movements.
- Sickness that could cause fainting or passing out.
- Mental or nervous problems.

Information Regarding Application for INTRASTATE Medical Waivers:

There are provisions for waiver or disqualification for certain physical defects if the individual is otherwise qualified to drive. If a driver has lost or cannot use a foot, leg, hand, finger(s), or an arm, they cannot drive until a waiver is obtained.

The policy described below applies to commercial motor vehicle drivers who carry a Commercial Driver's License (CDL) but are not physically qualified to drive under the medical requirements of the Federal Motor Carrier Safety Regulations.

Procedure: Providing the driver is otherwise qualified to operate a commercial motor vehicle, a letter of application for a waiver must be submitted jointly by the person who seeks a waiver of the physical disqualification (driver applicant) and by the motor carrier that will employ the driver applicant. (If the driver is self-employed or currently unemployed, a letter from the motor carrier is not necessary.)

The letter must show:

- Name and complete address of the employing motor carrier.
- Name, license number and complete address of the driver applicant.
- Description of the driver applicant's impairment for which the waiver is requested.

The letter must be accompanied by:

- A copy of the DOT physical form (long form) showing the results of the medical examination.
- A medical evaluation summary completed by either a board qualified or board certified physician or orthopedic surgeon.

The medical evaluation summary must include:

- A statement by the doctor on how and why the impairment interferes with the ability of the driver to perform normal tasks associated with operating a commercial motor vehicle.
- An assessment and medical opinion of whether the condition will likely remain medically stable for at least two years.

MEDICAL ADVISORY CRITERIA SYNOPSIS

- 1. No loss of a foot, leg, hand or arm.
- 2. No impairment of a hand, finger, arm, foot, or leg, which interferes with the ability to perform normal tasks.
- 3. No clinical diagnosis or medical history of diabetes mellitus requiring insulin.
- 4. No clinical diagnosis of myocardial infarction, angina pectoris, coronary insufficiency, thrombosis or cardiovascular disease known to be accompanied by syncope, dyspnea, collapse, or congestive cardiac failure.
- 5. No clinical diagnosis of respiratory dysfunction.
- 6. No clinical diagnosis of high blood pressure.
- 7. No clinical diagnosis of rheumatic, arthritic, orthopedic, muscular, neuromuscular or vascular disease which interferes with the ability to control and operate a motor vehicle.
- 8. No established medical history or clinical diagnosis of epilepsy.
- 9. No mental, nervous, organic or functional disease or psychiatric disorder likely to interfere with the ability to operate a motor vehicle.
- 10. Distant visual acuity of at least 20/40 (Snellen) in each eye with or without corrective lenses.
- 11. Adequate hearing ability.
- 12. Does not use a controlled substance.
- 13. No current diagnosis of alcoholism.

For more information contact:

Department of Licensing CDL Medical Waiver Program P O Box 9030 Olympia, WA 98507 Telephone: (360) 902-3859 FAX: (360) 586-8351

Please Note: Department of Licensing issues waivers for CDL drivers only -- they do not issue waivers for non-CDL drivers.

NON-CDL INTRASTATE MEDICAL WAIVERS

A company operating under a UTC certificate/permit may use a driver that is not physically qualified to drive a commercial motor vehicle under Title 49 C.F.R. Part 391.41 if the driver:

- Holds a valid Washington state driver's license;
- Has received a doctor's statement that:
 - The driver's medical condition is not likely to interfere with the driver's ability to safely operate a commercial motor vehicle; and
 - The driver's condition is likely to remain stable for the next two years or other specified date, but not more than the two years that the medical certificate is valid.
- Operates commercial motor vehicles intrastate wholly within Washington state. For purposes of a doctor's statement of intrastate medical waiver, a commercial motor

Vehicle means a vehicle:

- With a gross vehicle weight rating under 26,001 pounds;
- Transporting 15 or ewer passengers, including the driver; or
- With a manufacturer's seating capacity of 15 or fewer passengers, including the driver.
- Companies that use a driver under an intrastate medical waiver must maintain a physical or digital copy of the doctor's statement in the driver's qualification file.

References

- WAC 480-15-575
- WAC 480-30-226
- WAC 480-31-150
- WAC 480-70-203

Multiple-employer drivers: (A driver who in any period of 7 consecutive days is employed or used as a driver by more than a single motor carrier.) The items that must be in a driver qualification file for a multiple-employer driver are the same as those for a regularly employed driver, except the file need not contain:

- An application for employment.
- Inquiries to past employers and state agencies.
- Annual review of driving record.
- Written record of violations.

The carrier must have on file the following information for multiple-employer drivers:

- Driver's name.
- Social Security Number.
- Motor vehicle operator's license.
- Road test and certificate.
- Controlled substance test results.

Drivers furnished by other motor carriers. A motor carrier using a driver regularly employed by another motor carrier must have on file a signed written certificate that includes the following information:

- Driver's name and signature.
- Certification of the driver's full qualifications.
- Expiration date of the driver's medical certificate.
- Compliance with drug and alcohol testing requirements.

The following records may be removed from the driver's qualification file, three (3) years after the date of execution:

- Response of each State agency to the annual driver record inquiry.
- Note relating to annual review of the driver's driving record.
- List or certificate relating to violations of motor vehicle laws.
- Medical examiner's certificate.
- Letter granting a waiver of a physical disqualification.

DRIVER INVESTIGATIVE HISTORY FILE (DIHF) (391.53)

- 1. Carrier is required to obtain and review prospective driver's safety performance history as a commercial motor vehicle driver.
- 2. Information contained in this file must be kept in a secured location with limited access.
- 3. DIHF does not have to be kept on those drivers not hired.
- 4. Applies to drivers hired after October 29th, 2004.
- 5. The DIHF must contain, as a minimum, the following information:
 - Copy of the driver's written authorization for the motor carrier to seek information about a driver's alcohol and controlled substance history.
 - A copy of the responses received for investigations into:
 - General driver identification and employment verification, including previous employer's name and address, date of contact, and information received.
 - Accident Information for the previous three years.
 - Part B violations of Part 382/Part 40.
 - Whether a driver failed to undertake or complete a rehabilitation program prescribed by a SAP.
 - Violations occurring after completion of a referral program.
 - Documentation of failures to contact a previous employer, or of the previous employer's failure to provide the required safety performance history.

Previous Employer's Response:

- 1. Must respond within 30 days after receiving the request.
- 2. Required to send a response confirming the non-existence of any safety performance history.
- 3. Provide contact information for any rebuttal.
- 4. Keep a record of each request for one year, including date, party to whom it was released, and a summary of what was provided.

DUE PROCESS RIGHTS

The driver applicant has the right to:

- Review the information provided by the previous employer(s).
- Have errors in the information corrected by the previous employer(s) and have that corrected information sent to the prospective employer.
- Have a rebuttal statement attached to the alleged erroneous information.

Hiring a driver with no previous driving experience?

Companies hiring drivers with no previous employment experience working for a DOT-regulated employer during the preceding three years, must document that no investigation was possible.

Driver Qualification File Checklist

<u>49 CFR 391</u> explains the minimum requirements for commercial motor vehicle drivers. Motor carriers are required to maintain a <u>qualification file</u> for each of their drivers. The following checklist will help you ensure that each driver qualification file is complete.

\checkmark		Form/Inquiry/Note to Include	Must Retain Document For
		Inquiry To State Agencies for Driving Record – Annual – $49 \text{ CFR } 391.25$ (a) and (c) Motor carriers must contact State agencies annually for an updated copy of each driver's MVR.	3 years from date of execution
	pdates	Review of Driving Record – Annual — <u>49 CFR 391.25(c) (2)</u> At least once every 12 months, the carrier must collect a current motor vehicle record (MVR) from the State issuing a driver's license, and review the MVR to determine whether the driver still meets the minimum requirements for safe driving, and to confirm they are not disqualified pursuant to 49 CFR 391.15. A note including the name of the person who performed this review and the date must be retained in the file with the MVR.	3 years from date of execution
			3 years from date of execution
		Employer note verifying that medical examiner is listed on National Registry of Certified Medical Examiners — Non-CDL drivers: <u>49 CFR 391.51(b)(8)(i)</u> ; CDL drivers: <u>49</u> <u>CFR 391.51(b)(8)(ii)</u> A note must be included in the driver's qualification file to verify that the medical examiner is listed on the National Registry of Certified Medical Examiners.	3 years from date of execution
		Driver's Application for Employment * — <u>49 CFR 391.21</u> A driver must not drive a CMV unless an application for employment is completed and signed.	Life of employment + 3 years after termination
	uments	Driver's Road Test Certificate or Equivalent — <u>49 CFR 391.31(e)</u> A person must not drive a commercial motor vehicle until he/she has successfully completed a road test and has been issued a certificate.	Life of employment + 3 years after termination
	itial DQ File Documents	Inquiry to Previous Employers: Safety Performance History Records Request ** – 49 CFR 391.23(a)(1)and(b) Carriers must investigate the driver's employment record during the preceding three years. This investigation must be completed within 30 days of the date employment begins. Carrier must retain a record of the request and all response documentation.	Life of employment + 3 years after termination
	lni	Safety Performance History Records: Driver Correction or Rebuttal **(if applicable)-49 <u>CFR 391.23(i)(2)</u> and <u>49 CFR 391.23(j)(3)</u>) Carriers must maintain a record of both the request for a driver's safety performance history and any related documentation, for example if a driver documents that information in the history is inaccurate.	Life of employment + 3 years after termination

\checkmark		Form/Inquiry/Note to Include	Must Retain Document For
		Inquiry To State Agencies for 3-Year Driving Record — <u>49 CFR 391.23(a)(1)and(b)</u> Carriers must contact State agencies for the driver's MVR for the past three years. Request must be made within 30 days of hire. MVR must be kept in the driver's personnel file, and updated annually. See "Review of Driving Record" entry above.	Life of employment + 3 years after termination
		Pre-Employment Drug and Alcohol Documents ** — <u>49 CFR 40.25(j)</u> ; <u>49 CFR 382.301</u> ; <u>49 CFR 391.23(e)</u> Before performing safety-sensitive functions, such as operating a CMV, the driver must undergo testing for controlled substances. However, if a driver meets certain exceptions, listed in 382.301(b), the employer is not required to submit the driver to testing; if exercising one of these exceptions, the employer must retain in the driver qualification file specific information, outlined in 382.301(c). In addition, as part of the investigation and inquiries employers are required to conduct for each driver they employ, as outlined in 391.23, employers must request information about previous drug and alcohol program violations from all previous DOT-regulated employers that employed the driver within the last three years in a position that required DOT drug and alcohol testing. This information supplements queries conducted in the Drug and Alcohol Clearinghouse, as required per 382.701, to cover the required three years. Any documentation collected from previous employers through these inquires must be retained in the driver qualification file. Clearinghouse query results do not need to be retained in the driver qualification file, as they are retained by FMCSA in the Clearinghouse.	See Controlled Substances and Alcohol chapter for recordkeeping requirements.
		The following additional documents are only required for certain types of drivers, or in specific s	ituations.
	ients	Longer Combination Vehicle (LCV) Driver Training Certificate — <u>49 CFR 380.401</u> A driver must not operate an LCV unless the driver can produce an LCV Driver Training Certificate or an LCV Driver Training Certificate of Grandfathering.	Life of employment + 3 years after termination
	l n itial DQ File Documents	Longer Combination Vehicle (LCV) Certificate of Grandfathering — <u>49CFR 380.111</u>	Life of employment + 3 years after termination
	l n itial D(Multiple-Employer Drivers — <u>49 CFR 391.63</u>	Life of employment + 3 years after termination
		Skill Performance Evaluation Certificate — <u>49 CFR 391.49</u>	3 years from date of execution

* The prospective employer must:

- Inform the applicant that the information provided on the application concerning previous employers may be used, and the applicant's previous employers will be contacted, for the purpose of investigating the applicant's safety performance history.
- Notify the driver in writing of their due process rights per 49 C.F.R. Part 391.23.

** Records must be maintained in secured location with controlled access.

This is an example driver employment application. Carriers do not need to use this exact form, but must have a completed and signed employment application for all drivers that contains the information listed in <u>49 CFR 391.21</u>.

DRIVER EMPLOYMENT APPLICATION

[COMPANY NAME, ADDRESS, PHONE NUMBER, AND EMAIL] An Equal Opportunity Employer

COMPLETE IN FULL OR IT WILL NOT BE CONSIDERED.

APPLICANT INFORMATION								
FIRST NAME			MIDDLE LAST NAME NAME					
PHONE	PHONE EMAIL							
DATE OF BIRTH	DATE OF BIRTH SOCIAL SECURITY #							
DATE OF APPLICATION		POSITION APPLIED FOR					DATE AVAILABLE FOR WORK	

Do you have legal right to work in the United States?

🗆 YES 🛛 NO

	PREVIOUS THREE YEARS RESIDENCY						
0	Attach additional sheet if more space is needed						
	STREET	СІТҮ	STATE	ZIP CODE	# OF YEARS AT ADDRESS		
CURRENT							
MAILING							
PREVIOUS							
PREVIOUS							
PREVIOUS							

LICENSE INFORMATION No person who operates a commercial motor vehicle shall at any time have more than one driver's license (49 CFR 383.21). I certify that I do not have more than one motor vehicle license, the information for which is listed below. Include all licenses held for the past 3 years; attach additional sheets if needed. STATE LICENSE # TYPE/CLASS ENDORSEMENTS EXPIRATION DATE STATE LICENSE # OPEC/LASS ENDORSEMENTS EXPIRATION DATE OPEC/LASS PREVOIUSLY HELD LICENSE EXPIRATION DATE DATE Image: Colspan="4">Image: Colspan="4">OPEC/LASS ENDORSEMENTS EXPIRATION DATE Image: Colspan="4">OPECOIUSLY HELD LICENSE Image: Colspan="4">OPECOIUSLY HELD LICENSE Image: Colspan="4">OPECOIUSLY HELD LICENSE Image: Colspan="4">OPECOIUSLY HELD LICENSE Image: Colspan="4">OPECOIUSLY HELD LICENSE

	DRIVING EXPERIENCE						
CLASS OF EQUIPMENT	TYPE OF EQUIPMENT (VAN, TANK, FLAT, ETC.)	DATE FROM	DATE TO	APPROX # OF MILES (TOTAL)			
STRAIGHT TRUCK							
TRACTOR & SEMI-TRAILER							
TRACTOR & 2 TRAILERS							
TRACTOR & TANKER							
OTHER							

Page 1 of 4

	ACCIDENT RECORD FOR THE PAST 3 YEARS						
	Attach additional sheet if more space is needed. Check this box if i	none 🗆					
DATES (List most recent first)	NATURE OF ACCIDENT (Head-on, rear-end, upset, etc.)	# FATALITIES	# INJURIES	CHEMICAL SPILLS (Y/N)			

TRAFFIC CONVICTIONS AND FORFEITURES FOR THE PAST 3 YEARS (OTHER THAN PARKING VIOLATIONS)								
	Attach additional sheet if more space is needed. Check this box if none \Box							
DATE CONVICTED (Month/Year)	VIOLATION	STATE OF VIOLATION	PENALTY (Forfeited bond, collateral and/or points)					
Have you eve If yes, explair	er been denied a license, permit, or privilege to opera n	te a motor v	rehicle? 🗆 YES 🗆 NO					

Has any license, permit, or privilege ever been suspended or revoked?	🗆 YES	
If yes, explain		

EMPLOYMENT HISTORY

The Federal Motor Carrier Safety Regulations (49 CFR 391.21) require that all applicants wishing to drive a commercial vehicle list all employment for the last three (3) years. In addition, if you have driven a commercial vehicle previously, you must provide employment history for an additional seven (7) years (for a total of ten (10) years). Any gaps in employment in excess of one (1) month must be explained.

Start with the last or current position, including any military experience, and work backwards (attach separate sheets if necessary). You are required to list the complete mailing address, including street number, city, state, zip; and complete all other information.

CURRENT (MOST RECENT) EMPLOYER						
NAME	PHONE					
ADDRESS						
	FROM	то				
POSITION HELD	MO/YR	MO/YR				
REASON FOR LEAVING	192 - 1937 1	SALARY				
EXPLAIN ANY GAPS IN EMPLOYMENT (Include month/year & reason)						

Page 2 of 4

SECOND (MOST RECENT) EMPLOYER		
mode subject to alcohol and controlled substances testing as required by 49 CFR, part 40?	□ YES	□ NO
Was the job designated as a safety-sensitive function in any Department of Transportation-regulated		
While employed here, were you subject to the Federal Motor Carrier Safety Regulations?	□ YES	

SECOND (I								
NAME					PHONE			
ADDRESS								
ų				FROM		то		
POSITION H	HELD			MO/YR		MO/YR		
REASON FO	DR LEAN	/ING				SALARY		
EXPLAIN ANY GAPS IN EMPLOYMENT (Include month/year & reason)								
While em	While employed here, were you subject to the Federal Motor Carrier Safety Regulations? \Box YES \Box NO							
Was the job designated as a safety-sensitive function in any Department of Transportation-regulated mode subject to alcohol and controlled substances testing as required by 49 CFR, part 40?								

THIRD (MOST RECENT) EMPLOYER								
NAME		PHONE						
ADDRESS						ų		
				FROM		то		
POSITION H	HELD			MO/YR		MO/YR		
REASON FO	REASON FOR LEAVING SALARY							
EXPLAIN ANY GAPS IN EMPLOYMENT (Include month/year & reason)								
While employed here, were you subject to the Federal Motor Carrier Safety Regulations?								
Carristerana masesata	Was the job designated as a safety-sensitive function in any Department of Transportation-regulated mode subject to alcohol and controlled substances testing as required by 49 CFR, part 40?							

EDUCATION						
SCHOOL	NAME & LOCATION	COURSE OF STUDY	YEARS	GRAD	UATE	DETAILS
			COMPLETED	Y	N	r
High School						
College						
Other						

OTHER QUALIFICATIONS

Please list any other qualifications that you have and which you believe should be considered.

Page 3 of 4

TO BE READ AND SIGNED BY APPLICANT

I authorize you to make investigations (including contacting current and prior employers) into my personal, employment, financial, medical history, and other related matters as may be necessary in arriving at an employment decision. I hereby release employers, schools, health care providers, and other persons from all liability in responding to inquiries and releasing information in connection with my application.

In the event of employment, I understand that false or misleading information given in my application or interview(s) may result in discharge. I also understand that I am required to abide by all rules and regulations of the Company.

I understand that the information I provide regarding my current and/or prior employers may be used, and those employer(s) will be contacted for the purpose of investigating my safety performance history as required by 49 CFR 391.23. I understand that I have the right to:

- Review information provided by current/previous employers;
- Have errors in the information corrected by previous employers, and for those previous employers to resend the corrected information to the prospective employer; and
- Have a rebuttal statement attached to the alleged erroneous information, if the previous employer(s) and I cannot agree on the accuracy of the information.

This certifies that I completed this application, and that all entries on it and information in it are true and complete to the best of my knowledge. Note: A motor carrier may require an applicant to provide more information than that required by the Federal Motor Carrier Safety Regulations.

Applicant Signature	Date	
Applicant Name (printed)		

	SAFETT FERFORING	ANCE HISTORY RECORI	DS REQUEST	
PART 1:	TO BE COMPI	LETED BY PROSPECTIV	/E EMPLOYEE	
I, (Print Name)				
	First M.I.	Last	Social S	ecurity Number
Hereby authorize:			D	ate of Birth
Previous Employe	r:			
Street:			Telephone:	
City, State, Zip: _			Fax No.:	
	ward the information requested by g records within the previous 3 ye	ears from		ol and Controlled
To:	Prograative Employer		· · ·	
	Prospective Employer:			
			i elephone	
	200 200			
	Dity, State, Zip:			
confidentiality, suc	i §40.25(g) and 391.23(h), release h as fax, email, or letter.			n that ensures
Prospective emplo	yer's fax number:			
Prospective emplo	yer's email address:		_	
22	1000 1000 Di 1000 Di			
	Applicant's Signature			Date
	being requested in compliance w			
PART 2:		PLETED BY PREVIOUS	EMPLOYER	
The applicant nam	A ned above was employed by us. ۱	ACCIDENT HISTORY Yes 🗆 No 🗆		
Employed as	from	(m/y)	to (m/y)	
1. Did he/she driv Bus □ Cargo Tar	ve motor vehicle for you? Yes □ nk □ Doubles/Triples □ Other	No □ If yes, what type? \$ (Specify)	Straight Truck 🗖 Tra	actor-Semitrailer 🛛
	ving your employ: Discharged ⊏ y performance history to report, cł			
	mplete the following for any accide ears prior to the application date			
Date	Location	# Injuries	# Fatalities	Hazmat Spill
1				
2				
			27 	
	ormation concerning any other actions or retained under internal comp		nt that were reported t	to government
	AGA UNICONSTANTINGUISTING	2683000 · · · · · · · · · · · · · · · · · ·		
×				
Any other remarks	i -			
-				
7				
	Signat	ture:		
		1222022363 8		
	Title:		Date:	

PART 3:	TO BE COMPLETED BY PREVIOUS EMPLOYER
	DRUG AND ALCOHOL HISTORY
	bject to Department of Transportation testing requirements while employed by this employer, please in the dates of employment from to, complete bottom of Part 3,
Driver was subject	to Department of Transportation testing requirements from toto
1. Has this per YES □	son had an alcohol test with the result of 0.04 or higher alcohol concentration?
	son tested positive or adulterated or substituted a test specimen for controlled substances?
3. Has this per	son refused to submit to a post-accident, random, reasonable suspicion, or follow-up alcohol or ibstance test?
the second se	son committed other violations of Subpart B of Part 382, or Part 40?
5. If this persor rehabilitatior documentati	has violated a DOT drug and alcohol regulation, did this person complete a SAP-prescribed program in your employ, including return-to-duty and follow-up tests? If yes, please send on back with this form.
6. For a driver	who successfully completed a SAP's rehabilitation referral and remained in your employ, did this quently have an alcohol test result of 0.04 or greater, a verified positive drug test, or refuse to be tested
6. For a driver driver subse YES □ In answering these employers in the p	who successfully completed a SAP's rehabilitation referral and remained in your employ, did this quently have an alcohol test result of 0.04 or greater, a verified positive drug test, or refuse to be tested NO □ e questions, include any required DOT drug or alcohol testing information obtained from prior previous revious 3 years prior to the application date shown on page 1.
6. For a driver driver subse YES □ In answering these employers in the p	who successfully completed a SAP's rehabilitation referral and remained in your employ, did this quently have an alcohol test result of 0.04 or greater, a verified positive drug test, or refuse to be tested NO e questions, include any required DOT drug or alcohol testing information obtained from prior previous revious 3 years prior to the application date shown on page 1.
6. For a driver driver subse YES □ In answering these employers in the p Name: Company:	who successfully completed a SAP's rehabilitation referral and remained in your employ, did this quently have an alcohol test result of 0.04 or greater, a verified positive drug test, or refuse to be tested NO equestions, include any required DOT drug or alcohol testing information obtained from prior previous revious 3 years prior to the application date shown on page 1.
6. For a driver driver subse YES □ In answering these employers in the p Name: Company: Street:	who successfully completed a SAP's rehabilitation referral and remained in your employ, did this quently have an alcohol test result of 0.04 or greater, a verified positive drug test, or refuse to be tested NO equestions, include any required DOT drug or alcohol testing information obtained from prior previous revious 3 years prior to the application date shown on page 1.
6. For a driver driver subse YES □ In answering these employers in the p Name: Company: Street: City, State, Zip:	who successfully completed a SAP's rehabilitation referral and remained in your employ, did this quently have an alcohol test result of 0.04 or greater, a verified positive drug test, or refuse to be tested NO equestions, include any required DOT drug or alcohol testing information obtained from prior previous revious 3 years prior to the application date shown on page 1.
6. For a driver driver subse YES □ In answering these employers in the p Name: Company: Street: City, State, Zip: Part 3 Completed I	who successfully completed a SAP's rehabilitation referral and remained in your employ, did this quently have an alcohol test result of 0.04 or greater, a verified positive drug test, or refuse to be tested NO e questions, include any required DOT drug or alcohol testing information obtained from prior previous revious 3 years prior to the application date shown on page 1. Telephone: Dy (Signature): Date: TO BE COMPLETED BY PROSPECTIVE EMPLOYER
6. For a driver driver subse YES □ In answering these employers in the p Name: Company: Street: City, State, Zip: Part 3 Completed I	who successfully completed a SAP's rehabilitation referral and remained in your employ, did this quently have an alcohol test result of 0.04 or greater, a verified positive drug test, or refuse to be tested NO e questions, include any required DOT drug or alcohol testing information obtained from prior previous revious 3 years prior to the application date shown on page 1. Telephone: y (Signature): Date:
6. For a driver driver subse YES □ In answering these employers in the p Name: Company: Street: City, State, Zip: Part 3 Completed I PART 4a: This form was (che	who successfully completed a SAP's rehabilitation referral and remained in your employ, did this quently have an alcohol test result of 0.04 or greater, a verified positive drug test, or refuse to be tested NO e questions, include any required DOT drug or alcohol testing information obtained from prior previous revious 3 years prior to the application date shown on page 1. Telephone: Dy (Signature): Date: TO BE COMPLETED BY PROSPECTIVE EMPLOYER
6. For a driver driver subse YES □ In answering these employers in the p Name: Company: Street: City, State, Zip: Part 3 Completed I	who successfully completed a SAP's rehabilitation referral and remained in your employ, did this quently have an alcohol test result of 0.04 or greater, a verified positive drug test, or refuse to be tested NO □ e questions, include any required DOT drug or alcohol testing information obtained from prior previous revious 3 years prior to the application date shown on page 1. Telephone: Telephone: Date: TO BE COMPLETED BY PROSPECTIVE EMPLOYER Cok one) □ Faxed to previous employer □ Mailed □ Emailed □ Other
6. For a driver driver subse YES □ In answering these employers in the p Name: Company: Street: City, State, Zip: Part 3 Completed I PART 4a: This form was (che By: PART 4b:	who successfully completed a SAP's rehabilitation referral and remained in your employ, did this quently have an alcohol test result of 0.04 or greater, a verified positive drug test, or refuse to be tested NO
6. For a driver driver subse YES □ In answering these employers in the p Name: Company: Street: City, State, Zip: Part 3 Completed I PART 4a: This form was (che By: PART 4b: Complete below w	who successfully completed a SAP's rehabilitation referral and remained in your employ, did this quently have an alcohol test result of 0.04 or greater, a verified positive drug test, or refuse to be tested NO
6. For a driver driver subse YES □ In answering these employers in the p Name: Company: Street: City, State, Zip: Part 3 Completed I PART 4a: This form was (che By: PART 4b: Complete below w Information received	who successfully completed a SAP's rehabilitation referral and remained in your employ, did this quently have an alcohol test result of 0.04 or greater, a verified positive drug test, or refuse to be tested NO equestions, include any required DOT drug or alcohol testing information obtained from prior previous revious 3 years prior to the application date shown on page 1. Telephone: To BE COMPLETED BY PROSPECTIVE EMPLOYER TO BE COMPLETED BY PROSPECTIVE EMPLOYER Date:

 PAGE 1 PART 1: Prospective Employee Complete the information required in this section Sign and date Submit to the Prospective Employer 	 PAGE 2 PART 3: Previous Employer Complete the information required in this section Sign and date Return to Prospective Employer
 PAGE 2 PART 4a: Prospective Employer Complete the information Send to Previous Employer 	 PAGE 2 PART 4b: Prospective Employer Record receipt of the information Retain the form
 PAGE 1 PART 2: Previous Employer Complete the information required in this section Sign and date Turn form over to complete SIDE 2 SECTION 3 	

RECORDS REQUEST FOR DRIVER/APPLICANT SAFETY PERFORMANCE HISTORY

This request is made by the driver/applicant in compliance with the Department of Transportation regulations.

§391.23(i)(2) Drivers who have previous Department of Transportation regulated employment history in the preceding three years, and wish to review previous employer-provided investigative information must submit a written request to the prospective employer, which may be done at any time, including when applying, or as late as thirty (30) days after being employed or being notified of denial of employment. The prospective employer must provide this information to the applicant within five (5) business days of receiving the written request. If the prospective employer has not yet received the requested information from the previous employer(s), then the five-business-days deadline will begin when the prospective employer receives the requested safety-performance history information. If the driver has not arranged to pick up or receive the requested records within thirty (30) days of the prospective employer making them available, the prospective motor carrier may consider the driver to have waived his/her request to review the records.			
PART 1:	COMPLETED B	Y THE DRIVER/APPLICANT	
TO:	·		
	Prospective Employer:		
	Street/P.O. Box:		
	City, State, Zip:	Telephone #	
FROM:			
	Driver/Applicant:	Social Security/I.D. #	
	Street:		
		Telephone #	
I am submitting this written request to obtain copies of my Department of Transportation Safety Performance History for the preceding three years. I understand, for records requested from a prospective employer, that I must arrange to pick up or receive the requested records within thirty (30) days of the records being made available or I have waived my request to review the records. This information should be:			
Driver/Applica	nt Signature:	Date: // M D Y	
PART 2:			
The informatic prospective er days deadline Information s Name: Street:	n must be provided to the applicant within nployer has not yet received the requested will begin when the prospective employer		
By: Sig	nature/person providing information	Release Date:// Telephone # M D Y	

COPY 1 PROSPECTIVE EMPLOYER

CORRECTION REQUEST OF

ERRONEOUS SAFETY PERFORMANCE HISTORY INFORMATION

This request is made by the driver/applicant in compliance with the Department of Transportation regulations, §391.23, investigations and inquiries, paragraphs (j)(1) and (2) as printed below.

§391.23(j)(1)	Driver wishing to request correction of erroneous information in records received pursuant to paragraph (i) of
	this section must send the request for the correction to the previous employer that provided the records to
	the prospective employer.

§391.23(j)(2) After October 29, 2004, the previous employer must either correct and forward the information to the prospective motor carrier employer, or notify the driver within 15 days of receiving a driver's request to correct the data that it does not agree to correct the data. If the previous employer corrects and forwards the data as requested, that employer must also retain the corrected information as part of the driver's safety performance history record and provide it to subsequent prospective employers when requests for this information are received. If the previous employer corrects the data and forwards it to the prospective motor carrier employer, there is no need to notify the driver.

PART 1:	COMPLETED B	Y THE DRIVER/APPLICANT
TO:	Prospective Employer:	
		Telephone #
FROM:	Driver/Applicant:	
	Social Security/I.D. #	
	Street:	
	City, State, Zip:	Telephone #
l request corre	ection of erroneous information in my Safe	ty Performance History. Please forward to the following
prospective er	mployer: Company Name:	
	Attention:	
	Street:	
	City, State, Zip:	
Explanation of	f desired correction (attach documents as	necessary)
Driver/Applica	nt Signature:	Date://
Drivor	Retain CORV A DRIVER RECORD for up	M D Y ur files, Submit copies 1, 2, and 3 to your previous employer.
	·	
PART 2: Disposition of	of the requested information:	THE PREVIOUS EMPLOYER
□ Informatio	n was corrected and forwarded to the pros	
Return co	was notified on// that py 3 to the driver.	he previous employer does not agree to correct the data.
	ent to: Company Name:	
	Attention:	
	Street:	
	City, State, Zip:	
Comments:		
Ву:		Release Date:///////
Signa	· · · · ·	
PART 3:		THE PROSPECTIVE MOTOR CARRIER EMPLOYER
	information was received on/	
		Location:
Received by:	Signature	Title
		Y 1 PROSPECTIVE EMPLOYER

				other spect of this collection of information, including suggestions for reducing this busiden to: information Collection General Motor Carter Safety Administration, MC-8RA, 1, 200 New Xersey Avenue, SE, Washington, D.C. 205-90.
U.S. Department of Transportation Federal Motor Carrier Safety Administration	Medical Examination of the commentation of the	Medical Examiner's Certificate (bor commentationner weated Certification)		
I certify that I have examined Last Name:	First Name:	In accordance with (please check only one):	se check only one):	
 the Federal Motor Carrier Safety Regulations (<u>49 CFR 391.41-391.49</u>) the Federal Motor Carrier Safety Regulations (<u>49 CFR 391.41-391.49</u>) I find this person is qualified, and, if applicable, only when <i>Erbeck all</i>. 		driving dutles, I find this person is qu riances (which will only be valid for II	alified, and, if applica trastate operations),	and, with knowledge of the driving duties, I find this person is qualified, and, if applicable, only when <i>[check all that apply]</i> OR with any applicable State variances (which will only be valid for intrastate operations), and, with knowledge of the driving duties, <i>hat apply</i> :
Wearing corrective lenses Accompanied by awaiver/exemption Wearing hearing aid Accompanied by a Skill Performance Evaluation (SPE) Certificate	waiver/exemption ormance Evaluation (SPE) Certificate	Interview Driving within an exempt intracity zone (49 CFR 391.62) (Federal) ifficate Qualified by operation of 49 CFB 391.64 (Federal) ifficate Grandfathered from State requirements (State)	opt Intracity zone (49 of 49 CFR 391.64 (Fer ate requirements (50	CFR 391.62) (Federal) denal) ate)
The information I have provided regarding this physical examination Is MCSA-5875, with any attachments embodies my findings completely a	strue and complete. A complete Medic and correctly, and is on file in my office.	true and complete. A complete Medical Examination Report Form, nd obrectly, and is on file in my office.		Medical Examiner's Certificate Expiration Date
Medical Examiner's Signature		Medical Examiner's Telephone Number		Date Certificate Signed
Medical Examiner's Name (please print or type)		O MD O Physician Assistant O DO O Chiropractor	Advanced Practice Nurse O other Practitioner (specify)	ctice Nurse oner (specify)
Medical Examiner's State License, Certificate, or Registration Num	ther	Issuing State	Natio	National Registry Number
Driver's Signature		Driver's License Number	Issuin	ssuing State/Province
Driver's Address	ab:	State/ProvInce:	Zip Code:	CLP/CDL Applicant/Holder

DRIVER'S ROAD TEST EXAMINATION

LAST NAME:		FIRST NAME:	MI:	(maiden name if applicable):	
ADDRESS:					
CITY:		STATE:		ZIP;	
TELEPHONE: (F	Ð :	(CELL)	SPE TEST	ING SITE STATE:	
must be giv whether the	en the test by another pers	on. The test shall be t has demonstrated t	e given by a pers	by it. However, a driver who is a on who is competent to evaluate capable of operating the vehicle a	and determine
Rating of Perf	formance:				
	Pre-trip inspection (As r	required by Sec. 392	2.7)		
	Coupling and un-coupling units)	g of combination unit	s, (if the equipm	ent the driver may drive includes c	combination
	Placing the equipment in operation				
	Use of the vehicle's controls and emergency equipment				
	Operating the vehicle in traffic and while passing other vehicles.				
	Turning the vehicle				
	Braking, and slowing t	the vehicle by mean	ns other than bi	aking	
	Backing, and parking the vehicle.				
	Other, Explain				
Type of equip	pment used in giving test:	. <u></u>			
	(DD/MM/YYY		R'S NAME (<u>PRII</u>		
		EXAMINE	R'S NAME (<u>SIG</u>	NATURE)	
If the road tes	t is successfully completed	, the person who adn	ninistered the tes	t will complete a certificate of driv	ver's road test.
Remarks:					

CERTIFICATE OF DRIVER'S ROAD TEST

Instructions: If the road test is successfully completed, the person who gave it shall complete a Certificate of the driver's road test. The original or copy of the Certificate shall be retained in the employing motor carrier's driver qualification file of the person examined and a copy given to the person who was examined. (49 CFR 391.33(e) (f) (g))

CERTIFICATION OF ROAD TEST	
DRIVERS LAST NAME: FIRST NAME:	MI:
(MAIDEN NAME IF APPLICABLE):	
Social Security Number	
Operator's or Chauffeur's License Number:	
State of Issuance:	_
Type of Power Unit:	
Type of Trailer(s):	
If Passenger carrier, type of Bus:	
This is to certify that the above-named driver completed a road test under my supervision on(DD/MM/YYYY) consisting of approximately:	у
It is my considered opinion that this driver possesses sufficient driving skill safely operate the type of commercial motor vehicle listed above.	to
Examiner's Name (Print):	
Examiner's Name (Signature):	
Title:	
State Test Site:	
Organization and Address of Examiner:	

ANNUAL REVIEW OF DRIVING RECORD

MOTOR CARRIER INSTRUCTIONS: Review the driver's motor vehicle record and other information described in 49 CFR 391.25 of the Federal Motor Carrier Safety Regulations. Complete the information requested below.

DRIVER NAME: LAST, FIRST, MI	SOCIAL SECURITY NUMBER		DATE OF EMPLOYMENT
HOME TERMINAL (CITY AND STATE)	DRIVER'S LICENSE NUMBER	STATE	EXPIRATION DATE

I have reviewed the driving record of the above-named driver in accordance with 49 CFR 391.25 and find that he/she (check one):

Meets minimum requirements for safe driving.

Is disqualified to drive a motor vehicle pursuant to Section 391.15 Actions

taken with driver:

MOTOR CARRIER NAME MOTOR CARRIER ADDRESS

REVIEWER PRINTED NAME

REVIEWER SIGNATURE

TITLE

DATE OF REVIEW

MULTIPLE-EMPLOYER DRIVERS

Instructions: If a motor carrier employs a person as a multiple-employer driver (as defined in 49 CFR 390.5), the motor carrier shall comply with all requirements of Part 391, except the carrier need not—

- (1) Require the person to furnish an application for employment (391.21);
- (2) Make an inquiry into the person's driving record during the preceding three years to the appropriate State agency(s) and an investigation of the person's employment record during the preceding three years (391.23);
- (3) Perform annual review of the person's driving record (391.25); or
- (4) Require the person to furnish a record of violations or a certificate (391.27).

The checklist below may be helpful to ensure that required documents are obtained.

DRIVER QUALIFICATION FILE CHECKLIST			
Name			
Social Security Number			
Driver's License Number_			
Type of License	State		
In addition to the above in	nformation, copies of the following must be obtained.		
	Medical Examiner's Certificate		
	Road Test (or equivalent)		
	Certificate of Road Test		
	Controlled Substances Test		

Certificate of Training for Entry Level Commercial Drivers

Driver's first name, middle initial, last name

I certify that the above named driver has completed the training requirements set forth in the Federal Motor Carrier Safety Regulations for entry level driver training in accordance with 49 CFR 380.503

- Driver Qualification Requirements (49 CFR 391)
- Hours of Service of Drivers (49 CFR 395)
- Driver Wellness
- Whistleblower Protection (29 CFR 1978)

Name of Director of Safety

Certificate Issuance Date

Organization Name

Organization Address

Longer Combination Vehicle (LCV) Driver-Training Certificate of Grandfathering

I certify that ______ has presented evidence of meeting the prerequisites set forth in the Federal Motor Carrier Safety Regulations (49 CFR 380.111) for the substitute for LCV driver training and is qualified to operate the LCVs indicated below:

YES D	NO □	LCV Doubles
		LCV Triples

DRIVER NAME (First name, MI, Last name)

Commercial Driver's License Number	STATE

ADDRESS OF DRIVER (Street Address, City, State, and Zip Code)

FULL NAME OF MOTOR CARRIER	Telephone Number

ADDRESS OF PRINCIPAL PLACE OF BUSINESS (Street Address, City, State, and Zip Code)

SIGNATURE OF MOTOR CARRIER OFFICIAL	DATE ISSUED

Section 4

Driver Operation

(49 CFR, Part 392)

49 CFR, Part 392 contains 7 subparts describing requirements while driving commercial motor vehicles. A brief summary of each of the subparts follows.

SUBPART A -- GENERAL

Applicability: All carriers and their employees must be instructed in and must obey the rules of this part if responsible for:

- Management, maintenance, operation or driving of commercial motor vehicles.
- Hiring, supervising, training, assigning, or dispatching of drivers.

Driving prohibitions: A driver may not drive if they:

- Have consumed an alcoholic beverage within 4 hours of going on duty, while on duty, or while driving. A driver is forbidden to possess an alcoholic beverage while on duty, unless it is a manifested part of the shipment.
- Are under the influence of alcohol, schedule I drugs, narcotics or amphetamines (including pep pills and bennies) or any other substance (including prescription or over the counter drugs) causing the driver to drive unsafely.
- Are ill or fatigued to the point that driving or alertness may be impaired, or the illness, fatigue or any other cause makes it unsafe to begin (or continue) to drive the vehicle.

Schedules to conform with speed limits: No motor carrier shall schedule a run nor permit nor require the operation of any commercial motor vehicle between points in such period of time as would necessitate the commercial motor vehicle being operated at speeds greater than those prescribed by the jurisdictions in or through which the commercial motor vehicle is being operated.

Equipment, inspection and use: No commercial motor vehicle shall be driven unless the driver has satisfied themself that the following parts and accessories are in good working condition:

- Service brakes
- Parking brakes
- Lighting devices and reflectors
- Rear-vision mirror or mirrors
- Horn
- Windshield wipers
- Tires
- Wheels and Rims
- Coupling devices
- Emergency equipment
- Steering mechanism

Cargo securement: No person shall drive a commercial motor vehicle and a motor carrier shall not require or permit a person to drive a commercial motor vehicle unless the vehicle's cargo is properly distributed and secured.

SUBPART A - GENERAL (CONT)

Operating authority required: A motor vehicle providing transportation requiring operating authority must not be operated:

Safety registration required: A commercial motor vehicle providing transportation in interstate commerce must not be operated without a safety registration and an active USDOT number.

SUBPART B -- DRIVING

Railroad grade crossings, stopping required: Generally, buses and vehicles transporting hazardous materials must stop at railroad crossings.

No driver of a commercial motor vehicle shall drive onto a highway-rail crossing without having sufficient space to drive completely through the crossing without stopping.

After stopping within at least 50 feet of, but not closer than 15 feet of a crossing, the driver may drive the vehicle across the tracks in a gear that permits the vehicle to complete the crossing without a change of gear.

Hazardous Conditions: Extreme caution in the operation of a commercial motor vehicle shall be exercised when hazardous conditions, such as those caused by snow, ice, sleet, fog, mist, rain, dust, or smoke, adversely affect visibility or traction. Speed shall be reduced when such conditions exist. If conditions become sufficiently dangerous, the operation of the commercial motor vehicle shall be discontinued and shall not be resumed until the commercial motor vehicle can be safely operated. Whenever compliance with the foregoing provisions of this rule increases hazard to passengers, the commercial motor vehicle may be operated to the nearest point at which the safety of passengers is assured.

Seat belts: Drivers are required to wear seat belts when operating the vehicle. Driver of propertycarrying commercial motor vehicles must ensure all passengers are properly restrained by the required seat belt assemblies.

SUBPART C -- STOPPED VEHICLES

Unattended commercial motor vehicles: A vehicle stopped upon a highway or shoulder must activate the vehicle's hazard warning flashers at once. The driver must leave the flashers on until warning devices (triangles, reflectors, flares, etc.) are activated. The flashers must again be used while the warning devices are being picked up before the vehicle moves on.

The parking brake should be set and any other steps taken to keep the vehicle from moving before the driver leaves the vehicle unattended.

Placement of warning devices: After making an emergency stop, the driver must set out emergency warning devices as soon as possible; but in any event, within ten minutes. The warning devices must be placed as follows (except where specific rules apply):

- 1. One warning device must be placed on the traffic side of the vehicle, within 10 feet of in the direction of approaching traffic..
- 2. A second device must be placed facing approaching traffic approximately 100 feet away in the center of the lane or shoulder where the vehicle is stopped.
- 3. The third device must be placed about 100 feet away from the others, in the opposite direction from the stopped vehicle, and also one in the center of the lane or shoulder.

SUBPART C - STOPPED VEHICLES (CONT)

Fuses: Flame-producing devices may not be used when certain types of hazardous material are being transported.

Lighted fuse or other flame-producing emergency signal shall not be attached to any part of a commercial motor vehicle.

SUBPART D -- USE OF LIGHTED LAMPS AND REFLECTORS

Lights and reflectors are to be clean and not hidden by cargo, tail board, or other obstructions.

SUBPART F -- FUELING PRECAUTIONS

- A driver or employee may not smoke or expose any open flame near a vehicle being fueled.
- Extra fuel shall be carried only in properly mounted tanks.
- The number of times buses are fueled while carrying passengers shall be minimized.
- A driver shall not fuel with the engine running.

SUBPART G -- PROHIBITED PRACTICES

Unauthorized persons prohibited: Unless specifically authorized in writing to do so by the motor carrier under whose authority the commercial motor vehicle is being operated, no driver shall transport any person on any commercial vehicle other than a bus.

Towing buses: No loaded bus shall be towed or pushed.

Carbon monoxide: No person shall dispatch or drive any commercial motor vehicle or permit any passengers thereon, if:

- An occupant has been affected by carbon monoxide.
- Carbon monoxide has been detected in the interior of the commercial motor vehicle.
- Mechanical condition has been discovered which would be likely to produce a hazard to occupants.

Radar detectors: Federal Motor Carrier Safety Regulations prohibit use of radar detectors, including the following:

- A driver of a commercial vehicle shall not use radar detectors.
- A driver shall not operate any commercial motor vehicle that is equipped with a radar detector.
- Motor carriers shall not require or permit a driver to violate the radar detector provisions.

Cellphone/Texting: Driver is prohibited from using any hand-held device, cellphone or texting while operating a motor vehicle. Subpart H limits the use of electronic devices.

SUBPART G -- PROHIBITED PRACTICES (CONT)

Safe Operation, Buses: No person shall drive a bus and a motor carrier shall not require or permit a person to drive a bus unless:

- All standees on the bus are rearward of the standee line or other means prescribed in §393.90 of this subchapter.
- All aisle seats in the bus conform to the requirements of §393.91 of this subchapter; and
- Baggage or freight on the bus is stowed and secured in a manner which assures -
 - 1. Unrestricted freedom of movement to the driver and their proper operation of the bus;
 - 2. Unobstructed access to all exits by an occupant of the bus; and
 - 3. Protection of occupants of the bus against injury resulting from the falling or displacement of articles transported in the bus.

Heater, flame-producing; on commercial motor vehicle in motion: No open flame heater used in the loading or unloading of the commodity transportation shall be in operation while the commercial vehicle is in motion.

Section 5

Insurance Requirements

MINIMUM LEVELS OF FINANCIAL RESPONSIBILITY FOR MOTOR CARRIERS, AUTO TRANSPORTATION COMPANIES (AIRPORTERS and BUSES), PASSENGER CHARTER CARRIERS, AND SOLID WASTE COLLECTION COMPANIES.

Motor carriers of property, for-hire carriers of passengers, and solid waste collection companies must have a minimum amount of liability and property damage insurance.

- A motor carrier is required to have an insurance company file evidence of liability and property damage insurance with the Washington Utilities & Transportation Commission (UTC). The insurance filed must be written by a company authorized to write such insurance in Washington state or by an unauthorized insurer providing surplus lines coverage subject to provisions of RCW 48.15.040.
- Failure to file and keep insurance in full force and effect shall be cause for dismissal of an application or cancellation of a permit.
- Evidence of insurance shall be submitted on a uniform motor carrier bodily injury and property damage liability certificate of insurance (Form E).

An instruction sheet and example of forms are provided on the following pages of this manual.

MINIMUM LEVELS OF FINANCIAL RESPONSIBILITY FOR MOTOR CARRIERS AND PASSENGER CARRIERS OPERATING IN INTERSTATE COMMERCE.

Motor carriers of property operating commercial motor vehicles in interstate or foreign commerce must have a minimum amount of insurance as prescribed in 49 CFR, Part 387. Motor carriers operating in interstate commerce must have proof of the minimum level of insurance at the company's principal place of business.

Private carriers operating in Washington intrastate commerce are not required to file insurance with the Washington Utilities and Transportation Commission. They must comply with insurance limit requirements contained in Title 46 RCW.

Proof of insurance for interstate carriers can be any of the following:

- Endorsement(s) for Motor Carrier Policies of Insurance for Public Liability under Sections 29 and 30 of the Motor Carrier Act of 1980 (Form MCS-90) issued by an insurer(s).
- Endorsement(s) for Motor Carrier Policies of Insurance for Public Liability Under Section 18 of the Bus Regulatory Reform Act of 1982 (Form MCS-90B) issued by an insurer(s).
- A Motor Carrier Surety Bond for Public Liability Under Sections 29 and 30 of the Motor Carrier Act of 1980 (Form MCS-82) issued by a surety.
- A Motor Carrier Public Liability Surety Bond Under Section 18 of the Bus Regulatory Reform Act of 1982 (Form MCS 82B) issued by a surety.
- A written decision, order, or authorization of the Interstate Commerce Commission authorizing the motor carrier to self-insure under 49 CFR, Part 1043.5.
- BMC 91X public liability insurance form.

See following chart regarding Schedule of Limits for minimum levels of financial responsibility.



Licensing Services 360-664-1222

Consumer Help Line 888-333-WUTC (9882) consumer@utc.wa.gov

TTY 800-416-5289

Education and Outreach 360-664-1110

Media Line 360-664-1116

The UTC regulates the services of privately or investor owned utility and transportation companies. Our mission is to ensure that services are fairly priced, available, reliable and safe.

Regulated companies:

- Telephone
- Electricity
- Natural Gas
- Water
- Garbage
- Recycling
- Residential Movers
- Charter Buses
- Airport Shuttles
- Commercial Ferries
- Natural Gas Pipeline

General Information

360-664-1160 www.utc.wa.gov

PO Box 47250 Olympia WA 98504



Motor Carrier Insurance Requirements

If you want to operate as a common carrier, household goods mover, solid waste company, or passenger carrier in the state of Washington you must have a permit or certificate from the Utilities and Transportation Commission (commission) and valid insurance. To apply for a permit or certificate, you must provide proof of liability and property damage insurance. You must also maintain proof of insurance to keep your permit or certificate active.

Form E or Form G - Liability and Property Damage Insurance

Your insurance company must file Form E, Uniform Motor Carrier Bodily Injury and Property Damage Liability Certificate of Insurance. Form E is the standard proof of insurance form issued by insurance companies. You may also file a Form G, Surety Bond, as proof of insurance.

Certificate of Insurance or Binder

We will accept an insurance certificate or binder from your insurance company for a period of **up to 60 days**, but it must be replaced by a Form E **before the 60 days expires**. Insurance certificates or binders must show the UTC as the certificate holder.

Cancellations

Insurance companies must notify the UTC thirty (30) days before your insurance policy expires. If your policy expires, the UTC will suspend your permit or certificate for 30 days. If you do not submit proof of insurance within the 30 days, your permit or certificate will be cancelled. UTC staff will send a letter to notify you if we intend to suspend or cancel your permit or certificate. Prior to canceling your permit or certificate, we will offer you an opportunity for a hearing to explain why we should not cancel your permit or certificate.

Motor Carrier Insurance

Specific requirements for all insurance forms

The UTC will reject insurance forms that do not meet these requirements, which means you will not have valid proof of insurance on file.

- The name on the insurance form **MUST MATCH EXACTLY** the individual, partners, or corporate name on your application for a permit or certificate. It may include a d/b/a or trade name.
- Insurance forms must be received from an insurance company authorized to write insurance in the state of Washington. You may check with the Office of the Insurance Commissioner to determine if your insurance company is authorized in Washington.
- All insurance forms must include:

The policy number.

The name of the insurance company.

The signature of the insurance company's authorized representative.

An issue date and effective date.

Cargo Insurance

If you are a household goods carrier, you must maintain proof of cargo insurance at your place of business. For vehicles with a gross vehicle weight of less than 10,000 pounds, you must have \$10,000 minimum levels of cargo insurance. For vehicles 10,000 pounds or more, you must have \$20,000 minimum levels.

For More Information

Licensing Services (360) 664-1222

Consumer Help Line

888-333-WUTC (9882) consumer@utc.wa.gov

TTY 800-416-5289

Media Line

360-664-1116

REQUIRED INSURANCE FILING

CARRIERS WITH THIS PERMIT	FOR THESE OPERATIONS OR VEHICLE USAGE	MUST FILE ONE OF THE FOLLOWING FORMS	AT THESE MINIMUM INSURANCE LEVELS
Common Carrier Household Goods	Vehicles under 10,000 GVWR hauling non-hazardous property.	Form E Certificate of Insurance. Form G, Surety Bond. Insurance Binder, good for only 60 days.	\$300,000 Combined Single Limit (CSL)
Common Carrier Household Goods	Vehicles 10,000 GVWR or more hauling non-hazardous property.	Form E Certificate of Insurance. Form G, Surety Bond. Insurance Binder, good for only 60 days.	\$750,000 CSL
Household Goods	Vehicles under 10,000 GVR	Cargo Form H	\$10,000
Household Goods	Vehicles over 10,000 GVR	Cargo Form H	\$20,000
Common Carrier	Vehicles 10,000 GVWR or more hauling: Oil (49 CFR 172.101). Hazardous waste, hazardous materials, and hazardous substances listed in 49 CFR 172.101, but not listed in paragraph above.	Form E Certificate of Insurance. Form G, Surety Bond. Insurance Binder, good for only 60 days.	\$1,000,000 CSL
Common Carrier	Any vehicle hauling: Hazardous substances in bulk, in vehicles with capacities exceeding 3,500 water gallons Explosives A or B in any quantity Poison gas in any quantity Liquefied compressed gas or compressed gas, in bulk in containers exceeding 3,500 water gallons Highway route controlled quantity radio-active materials	Form E Certificate of Insurance. Form G, Surety Bond. Insurance Binder, good for only 60 days.	\$5,000,000 CSL

REQUIRED INSURANCE FILING

CARRIERS WITH THIS PERMIT	FOR THESE OPERATIONS OR VEHICLE USAGE	MUST FILE ONE OF THE FOLLOWING FORMS	AND OBTAIN THESE MINIMUM INSURANCE LEVELS
Solid Waste Collection Companies	Solid waste collection vehicles under 10,000 GVWR.	Form E Certificate of Insurance. Form G, Surety Bond. Insurance Binder, good for only 60 days.	\$300,000 CSL
Solid Waste Collection Companies	Solid waste collection vehicles 10,000 GVWR or more.	Form E Certificate of Insurance. Form G, Surety Bond. Insurance Binder, good for only 60 days.	\$750,000 CSL
Solid Waste Collection Companies	Solid waste collection vehicles that transport quantities of biomedical waste not subject to federal regulation.	Form E Certificate of Insurance. Form G, Surety Bond. Insurance Binder, good for only 60 days.	\$1,000,000 CSL
Passenger carriers	Vehicles with a seating capacity of 15 passengers or less, including the driver.	Form E Certificate of Insurance. Form G, Surety Bond. Insurance Binder, good for only 60 days.	\$1,500,000 CSL
Passenger carriers	Vehicles with a seating capacity of 16 passengers or more, including the driver.	Form E Certificate of Insurance. Form G, Surety Bond. Insurance Binder, good for only 60 days.	\$5,000,000 CSL
Non-profit Special Needs	Vehicles with a seating capacity of 15 passengers or less, including the driver.	Form E Certificate of Insurance. Form G, Surety Bond. Insurance Binder, good for only 60 days.	\$500,000 CSL
Non-profit Special Needs	Vehicles with a seating capacity of 16 passengers or more, including the driver.	Form E Certificate of Insurance. Form G, Surety Bond. Insurance Binder, good for only 60 days.	\$1,000,000 CSL
Rail Contract Crew Carrier	Passenger Vehicles	Form E Certificate of Insurance Form G, Surety Bond, Insurance Binder, good for only 60 days.	\$5,000,000 CSL \$1,000,000 Uninsured and Underinsured Motorist Coverage

	Form E				
UNIFORM MOTOR CARRIER BODILY INJURY AND PROPERTY					
DAMAGE LIABILITY CERTIFICATE OF INSURANCE					
(Executed in Triplicate)					
Filed with	(hereinafter called Commission)				
(Name of Commission)					
This is to certify that the					
	(Name of Company)				
(hereinafter called Company) of					
	(Home Address of Company)				
has issued to	_ of				
(Name of Motor Carrier)	(Address of Motor Carrier)				

a policy or policies of insurance effective from ______12:01 A.M. standard time at the address of the insured stated in said policy or policies and continuing until canceled as provided herein, which, by attachment of the Uniform Motor Carrier Bodily Injury and Property Damage Liability Insurance Endorsement, has or have been amended to provide automobile bodily injury and property damage liability insurance covering the obligations imposed upon such motor carrier by the provisions of the motor carrier law of the State in which the Commission has jurisdiction or regulations promulgated in accordance therewith.

Whenever requested, the Company agrees to furnish the Commission a duplicate original of said policy or policies and all endorsements thereon.

This certificate and the endorsement described herein may not be canceled without cancellation of the policy to which it is attached. Such cancellation may be effected by the Company or the insured giving thirty (30) days' notice in writing to the State Commission, such thirty (30) days' notice to commence and run from the date notice is actually received in the office of the Commission.

Countersigned at _____

this ______ day of ______ 20_____

Authorized Company Representative

Insurance Company File No. _____

Revised 01/05/2017	OMB	OMB No.: 2126-0008 Expiration: 01/31/202	
	USDOT Number:	Date Received:	
A Federal Agency may not conduct or sponsor, and a person is not rec with a collection of information subject to the requirements of the Pap valid OMB Control Number. The OMB Control Number for this infor is estimated to be approximately 2 minutes per response, including the reviewing the collection of information. All responses to this collectio any other aspect of this collection of information, including suggestion Motor Carrier Safety Administration, MC-RRA, Washington, D.C. 20	erwork Reduction Act unless that collec mation collection is 2126-0008. Public r e time for reviewing instructions, gatheri n of information are mandatory. Send co ns for reducing this burden to: Informati	tion of information displays a current eporting for this collection of information ng the data needed, and completing and mments regarding this burden estimate or	
States Department of Transportation Motor Carrier Safety Administration			
Endorsement for Motor Carrier Policies of Ir	surance for Public Liabili	ty	
under Sections 29 and 30 of the Motor Carri	er Act of 1980		
Issued to	of	tate or province)	
Name of Insurance Company:			
Countersigne	d by: (authorized company representati	ve)	
The policy to which this endorsement is attached provides provides attached provides attached provides attached	(authorized company representati primary or excess insurance, as indi	cated for the limits shown (check only on	
	(authorized company representati primary or excess insurance, as indi r amounts in excess of \$ amounts in excess of \$	cated for the limits shown (check only on for each accident.	
The policy to which this endorsement is attached provides p This insurance is primary and the company shall not be liable for This insurance is excess and the company shall not be liable for a	(authorized company representati primary or excess insurance, as indi r amounts in excess of \$ emounts in excess of \$ ent. hinistration (FMCSA), the company es, upon telephone request by an	cated for the limits shown (check only on for each accident. for each accident in excess of the agrees to furnish the FMCSA a duplicate authorized representative of the FMCSA ,	

(continued on next page)

FORM MCS-90 Page 1 of 3

FORM MCS-90 Revised 01/05/2017

OMB No.: 2126-0008 Expiration: 01/31/2020

DEFINITIONS AS USED IN THIS ENDORSEMENT

Accident includes continuous or repeated exposure to conditions or which results in bodily injury, property damage, or environmental damage which the insured neither expected nor intended.

Motor Vehicle means a land vehicle, machine, truck, tractor, trailer, or semitrailer propelled or drawn by mechanical power and used on a highway for transporting property, or any combination thereof.

Bodily Injury means injury to the body, sickness, or disease to any person, including death resulting from any of these.

Property Damage means damage to or loss of use of tangible property.

The insurance policy to which this endorsement is attached provides automobile liability insurance and is amended to assure compliance by the insured, within the limits stated herein, as a motor carrier of property, with Sections 29 and 30 of the Motor Carrier Act of 1980 and the rules and regulations of the Federal Motor Carrier Safety Administration (FMCSA).

In consideration of the premium stated in the policy to which this endorsement is attached, the insurer (the company) agrees to pay, within the limits of liability described herein, any final judgment. recovered against the insured for public liability resulting from negligence in the operation, maintenance or use of motor vehicles subject to the financial responsibility requirements of Sections 29 and 30 of the Motor Carrier Act of 1980 regardless of whether or not each motor vehicle is specifically described in the policy and whether or not such negligence occurs on any route or in any territory authorized to be served by the insured or elsewhere. Such insurance as is afforded, for public liability, does not apply to injury to or death of the insured's employees while engaged in the course of their employment, or property transported by the insured, designated as cargo. It is understood and agreed that no condition, provision, stipulation, or limitation contained in the policy, this endorsement, or any other endorsement thereon,

Environmental Restoration means restitution for the loss, damage, or destruction of natural resources arising out of the accidental discharge, dispersal, release or escape into or upon the land, atmosphere, watercourse, or body of water, of any commodity transported by a motor carrier. This shall include the cost of removal and the cost of necessary measures taken to minimize or mitigate damage to human health, the natural environment, fish, shellfish, and wildlife.

Public Liability means liability for bodily injury, property damage, and environmental restoration.

or violation thereof, shall relieve the company from liability or from the payment of any final judgment, within the limits of liability herein described, irrespective of the financial condition, insolvency or bankruptcy of the insured. However, all terms, conditions, and limitations in the policy to which the endorsement is attached shall remain in full force and effect as binding between the insured and the company. The insured agrees to reimburse the company for any payment made by the company on account of any accident, claim, or suit involving a breach of the terms of the policy, and for any payment that the company would not have been obligated to make under the provisions of the policy except for the agreement contained in this endorsement.

It is further understood and agreed that, upon failure of the company to pay any final judgment recovered against the insured as provided herein, the judgment creditor may maintain an action in any court of competent jurisdiction against the company to compel such payment.

The limits of the company's liability for the amounts prescribed in this endorsement apply separately to each accident and any payment under the policy because of anyone accident shall not operate to reduce the liability of the company for the payment of final judgments resulting from any other accident.

(continued on next page)

FORM MCS-90 Page 2 of 3

FORM MCS-90 Revised 01/05/2017

OMB No.: 2126-0008 Expiration: 01/31/2020

SCHEDULE OF LIMITS — PUBLIC LIABILITY

Type of carriage	Commodity transported	January 1, 1985
(1) For-hire (in interstate or foreign commerce, with a gross vehicle weight rating of 10,000 or more pounds).	Property (nonhazardous)	\$750,000
(2) For-hire and Private (in interstate, foreign, or intrastate commerce, with a gross vehicle weight rating of 10,000 or more pounds).	Hazardous substances, as defined in <u>49 CFR 171.8</u> , transported in cargo tanks, portable tanks, or hopper- type vehicles with capacities in excess of 3,500 water gallons; or in bulk Division 1.1, 1.2, and 1.3 materials, Division 2.3, Hazard Zone A, or Division 6.1, Packing Group I, Hazard Zone A material; in bulk Division 2.1 or 2.2; or highway route controlled quantities of a Class 7 material, as defined in <u>49 CFR 173.403</u> .	\$5,000,000
(3) For-hire and Private (in interstate or foreign commerce, in any quantity; or in intrastate commerce, in bulk only; with a gross vehicle weight rating of 10,000 or more pounds).	Oil listed in <u>49 CFR 172.101;</u> hazardous waste, hazardous materials, and hazardous substances defined in <u>49 CFR 171.8</u> and listed in <u>49 CFR 172.101</u> , but not mentioned in (2) above or (4) below.	\$1,000,000
(4) For-hire and Private (In interstate or foreign commerce, with a gross vehicle weight rating of less than 10,000 pounds).	Any quantity of Division 1.1, 1.2, or 1.3 material; any quantity of a Division 2.3, Hazard Zone A, or Division 6.1, Packing Group I, Hazard Zone A material; or highway route controlled quantities of a Class 7 material as defined in <u>49 CFR 173.403</u> .	\$5,000,000

*The schedule of limits shown does not provide coverage. The limits shown in the schedule are for information purposes only.

SPIN

FORM MCS-90 Page 3 of 3

Section 6

Parts And Accessories Necessary For Safe Operation

(49 CFR, Part 393)

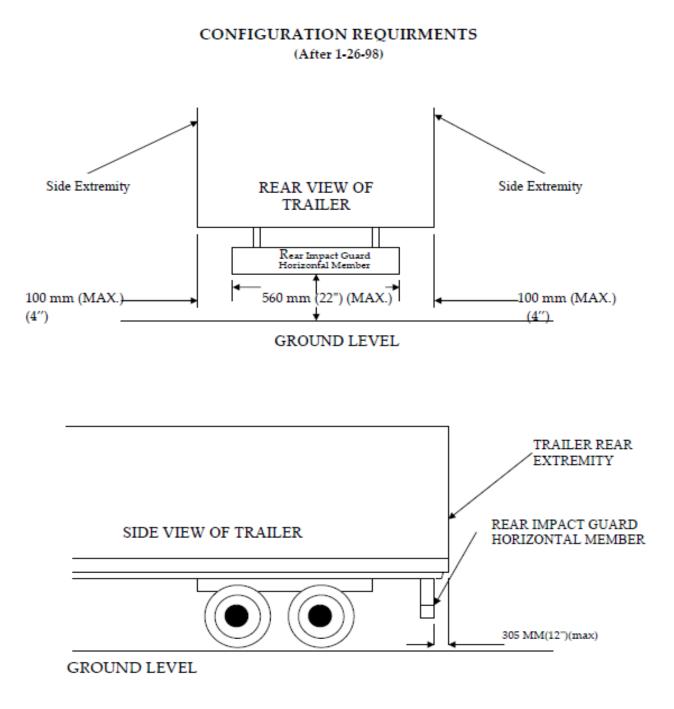
Washington Utilities and Transportation Commission Page

Every motor carrier, its officers, agents, drivers, representatives, and employees involved with the inspection and/or maintenance of equipment must understand and obey the rules of part 393. A carrier cannot operate a commercial motor vehicle unless it is properly equipped.

Parts and accessories shall be in safe and proper operating conditions at all times.

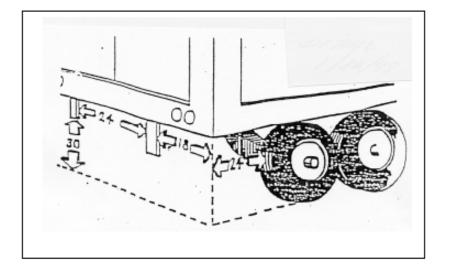
Specific equipment requirements are contained in the following subparts of 49 CFR, Part 393:

SUBPART B -	Lamps, reflective devices, and electrical wiring
SUBPART C -	Brakes
SUBPART D -	Glazing and window construction
SUBPART E -	Fuel systems
SUBPART F -	Coupling devices and towing methods
SUBPART G -	Miscellaneous parts and accessories
SUBPART H -	Emergency equipment
SUBPART I -	Protection against shifting or falling cargo
SUBPART J -	Frames, cab and body components, wheels, steering, and suspension systems
49 CFR 393.89	All passenger-carrying vehicles must comply with this rule per training to drive shaft protection.
RCW 46.37.400	Requires additional mirrors and back-up devices on certain vehicles. You should review this rule to see if it applies to your vehicles.
RCW 46.37.500	Requires motor vehicles and trailers to be equipped with fenders, covers, flaps, or splash aprons adequate for minimizing the spray or splash of water or mud from the roadway to the rear of the vehicle.



Parts and Accessories Necessary for Safe Operation (49 CFR, Part 393)

REAR END PROTECTION 49 CFR 393.86 (Before 1-26-98)



- Body/Chassis
 - o More than 30" above ground
 - Empty
- Bumpers or Similar Device
 - o Not exceed 30" from ground
 - Not exceed 24" between
 - o Not exceed 18" from side
 - Not exceed 24" from rear
- Substantially Constructed
- Firmly Attached

REFLECTIVE TAPE FOR TRAILERS

On March 31, 1999, the Federal DOT issued a rule which requires trailers over 10,000 lbs. and 80 inches wide or more to be retrofitted with reflective tape (Ref. 393.13).

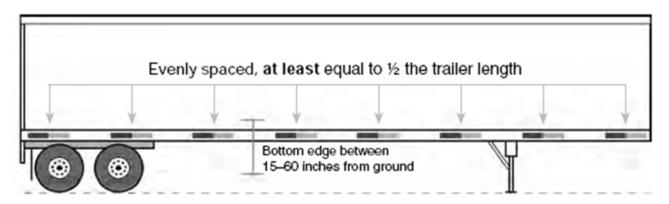
Trailers built on or after December 1, 1993, must already have reflective tape when built; that tape must be maintained in the same manner as when the trailer was new.

Trailers built before December 1, 1993, must be retrofitted with tape meeting the same color and reflection requirements.

White 12" inverted "L" along the top rear (with modifications for flat-beds and tankers).

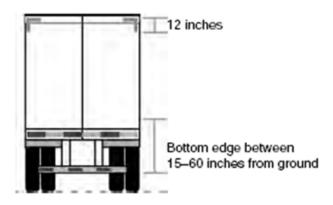
Alternating red and white on lower rear and along the sides evenly spaced and covering at least half the length of the trailer:

- 14 feet on a 28-foot trailer
- 20 feet on a 40-foot trailer
- 24 feet on a 48-foot trailer
- 26½ feet on a 53-foot trailer



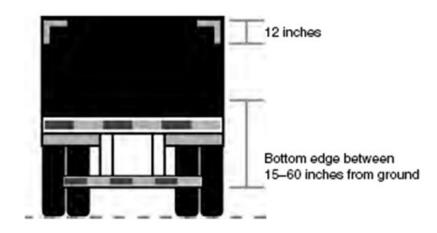
For box trailers, the rear reflective tape must be as shown:

- Full-width across the rear-end protection ("ICC bumper")
- · Full-width across the lower rear cargo area
- Two 12" inverted "L" near the top rear corners



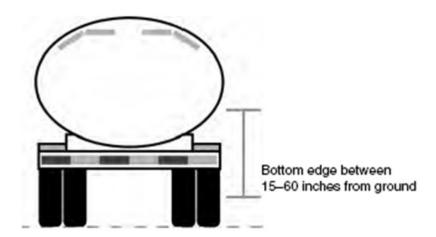
For flat-bed trailers, the rear tape must be has shown:

- · Full-width across the rear-end protection ("ICC bumper")
- · Full-width across the lower rear cargo area
- . Two 12" inverted "L" near the top rear header board



For tanker trailers, the rear tape must be has shown:

- · Full-width across the rear-end protection
- . Four 12" white strips near the top rear



Trailers must be in compliance by June 1, 2001. Trailers with tape colors other than red and white must be retrofitted by June 1, 2009.

Section 7

Accidents

The Code of Federal Regulations (CFR), Part 390.5 defines accident as an occurrence involving a commercial motor vehicle operating on a public road in interstate or intrastate commerce which results in:

- A fatality;
- Bodily injury to a person, who as a result of the injury, immediately receives medical treatment away from the scene of the accident; or
- Disabling damage to one or more motor vehicles requiring the motor vehicle to be transported way from the scene by a tow truck or other motor vehicle.

The term accident *does not* include:

- An occurrence involving only boarding and alighting from a stationary motor vehicle; or
- An occurrence involving only the loading of unloading or cargo; or
- An occurrence in the course of the operation of a passenger car or a multipurpose passenger vehicle by a motor carrier and is not transporting passengers for hire or hazardous materials of a type and quantity that require the motor vehicle to be marked or placarded in accordance with 49 CFR, Part 177.823.

Accident register required (see sample accident register form at the end of this section). 49 CFR, Part 390.15 requires that motor carriers maintain for a period of three years after an accident occurs, an accident register containing at least the following information:

- > Time and place of accident
- > Driver's name
- > Number of injuries and fatalities
- > Hazardous materials (other than fuel) released (if any)

The carrier must also maintain copies of all accident reports required by State or other governmental entities or insurers.

A Guide to Determining Preventability of Accidents

Description: A preventable accident is one that occurs because the driver fails to act in a reasonably expected manner to prevent it. In judging whether the driver's actions were reasonable, one seeks to determine whether the driver drove defensively and demonstrated an acceptable level of skill and knowledge. The judgment of what is reasonable can be based on a company-adopted definition, thus establishing a goal for its safety management programs.

Note that the above definition of a preventable accident is focused on the actions of the driver. It is the commonly used definition in evaluating driver performance. A broader definition, which can be used to evaluate the driver's and the motor carrier's actions, is given by the FMCSR as follows: Preventable accident on the part of the motor carrier means an accident that (1) involved a commercial motor vehicle, and (2) could have been averted but for an act, or failure to act, by the motor carrier, or the driver.

The heart of accident analysis is the determination of preventability, based on the facts furnished in the motor carrier's recordable accident register, and from various other sources. Each accident must be judged individually. Certain types will generally fall in the non-preventable category, and certain others, in the absence of extenuating circumstances and conditions, fall in the preventable category. The types of accidents shown below do not cover every accident that may occur, but they are intended to provide general guidance in determining preventability.

Non-preventable Accidents

Struck in rear by other vehicle Non-preventable if

- Driver's vehicle was legally and properly parked.
- Driver was proceeding in their own lane of traffic at a safe and lawful speed.
- Driver was stopped in traffic due to existing conditions or was stopped in compliance with traffic sign or signal or the directions of a police officer or other person legitimately controlling traffic.
- Driver was in proper lane waiting to make turn.

Struck while parked Non-preventable if

- Driver was properly parked in a location where parking was permitted.
- Vehicle was stopped, parked, or left standing in accordance with Section 392.21 and 392.22 of the Federal Motor Carrier Safety Regulations.
- Body/Chassis
 - > More than 30" above ground
 - > Empty
- Bumpers or Similar Device
 - > Not exceed 30" from ground
 - > Not exceed 24" between
 - > Not exceed 18" from side
 - > Not exceed 24" from rear
- Substantially Constructed
- Firmly Attached

Preventable Accidents

Accidents at intersections

Preventable if

- Driver failed to control speed so that they could stop within available sight distance.
- Driver failed to check cross-traffic and wait for it to clear before entering intersection.
- Driver pulled out from side street in the face of oncoming traffic.
- Driver collided with person, vehicle, or object while making right or left turn.
- Driver collided with vehicle making turn in front of them.

Striking other vehicle in rear

Preventable if

- Driver failed to maintain safe following distance and have their vehicle under control.
- Driver failed to keep track of traffic conditions and did not slow down.
- Driver failed to ascertain whether vehicle ahead was moving slowly, stopped, or slowing down for any reason.
- Driver misjudged rate of overtaking.
- Driver came too close before pulling out to pass.
- Driver failed to wait for vehicle ahead to move into the clear before starting up.
- Driver failed to leave sufficient room for passing vehicle to get safely back in line.

Sideswipe and head-on collisions

Preventable if

- Driver was not entirely in the proper lane of travel.
- Driver did not pull to right and slow down or stop for a vehicle encroaching on their lane of travel when such action could have been taken without additional danger.

Struck in rear by other vehicle

Preventable if

- Driver was passing slower traffic near an intersection and had to make sudden stop.
- Driver made sudden stop to park, load, or unload.
- Vehicle was improperly parked.
- Driver rolled back into vehicle behind them while starting on grade.

Squeeze plays and shutouts

Preventable if

• Driver failed to yield right-of-way when necessary to avoid accident.

Backing accidents

Preventable if

- Driver backed up when backing could have been avoided by better planning of their route.
- Driver backed into traffic stream when such backing could have been avoided.
- Driver failed to get out of cab and check proposed path of backward travel.
- Driver depended solely on mirrors when it was practicable to look back.
- Driver failed to get out of cab periodically and recheck conditions when backing a long distance.
- Driver failed to check behind vehicle parked at curb before attempting to leave parking space.
- Driver relied solely on a guide to help them back.
- Driver backed from blind side when they could have made a sight-side approach.

Accident involving rail-operated vehicles

Preventable if

- Driver attempted to cross tracks directly ahead of train or streetcar.
- Driver ran into side of train or streetcar.
- Driver stopped or parked on, or too close to, tracks.

Accidents while passing

Preventable if

- Driver passed where view of road ahead was obstructed by hill, curve, vegetation, traffic, adverse weather conditions, etc.
- Driver attempted to pass in the face of closely approaching traffic.
- Driver failed to warn driver of vehicle being passed.
- Driver failed to signal change of lanes.
- Driver pulled out in front of other traffic overtaking from rear.
- Driver cut in too short while returning to right lane.

Accidents while being passed

Preventable if

• Driver failed to stay in their own lane and hold speed, or reduce it, to permit safe passing.

Accidents while entering traffic stream

Preventable if

- Driver failed to signal when pulling out from curb.
- Driver failed to check traffic before pulling out from curb.
- Driver failed to look back to check traffic if they were in position where mirrors did not show traffic conditions.
- Driver attempted to pull out in a manner that forced other vehicles to change speed or direction.
- Driver failed to make full stop before entering from side street, alley, or driveway.
- Driver failed to yield right-of-way to approaching traffic.

Pedestrian accidents

Preventable if

- Driver did not reduce speed in area of heavy pedestrian traffic.
- Driver was not prepared to stop.
- Driver failed to yield right-of-way to pedestrian.

Mechanical defects accidents

Preventable if

- Defect was of a type that driver should have detected in making pre-trip or en route inspection of vehicle.
- Defect was of a type that driver should have detected during the normal operation of the vehicle.
- Defect was caused by driver's abusive handling of the vehicle.
- Defect was known to the driver, but ignored.
- Driver was instructed to operate with known defect.

All types of accidents

Preventable if

- Driver was not operating at a speed suitable for the existing conditions of road, weather, and traffic.
- Driver failed to control speed so that they could stop within assured clear distance
- Driver misjudged available clearance.
- Driver failed to yield right-of-way to avoid accident.
- Driver failed to accurately observe existing conditions.
- Driver was in violation of company operating rules or special instructions, the regulations of an Federal or State regulatory agency, or any applicable traffic laws or ordinances.

REVENUE NECESSARY TO PAY FOR ACCIDENT LOSSES

This table shows the dollars of revenue required to pay for different amounts of costs for accidents.

Generally, it is necessary for a motor carrier to generate an additional \$1,250,000 of revenue to pay the cost of a \$25,000 accident, assuming an average profit of 2%. The amount of revenue required to pay for losses will vary with the profit margin (as shown in the chart below).

YEARLY ACCIDENT COSTS		VS	. PROFIT MARG	âIN	
00313	1%	2%	3%	4%	5%
\$1,000	\$100,000	\$50,000	\$33,000	\$25,000	\$20,000
5,000	500,000	250,000	167,000	125,000	100,000
10,000	1,000,000	500,000	333,000	250,000	200,000
25,000	2,500,000	1,250,000	833,000	625,000	500,000
50,000	5,000,000	2,500,000	1,667,000	1,250,000	1,000,000
100,000	10,000,000	5,000,000	3,333,000	2,500,000	2,000,000
150,000	15,000,000	7,500,000	5,000,000	3,750,000	3,000,000
200,000	20,000,000	10,000,000	6,666,000	5,000,000	4,000,000

REVENUE REQUIRED TO COVER LOSSES

Accident costs consist of any/or all of the following:

- Vehicle damage
- Loss of revenue
- Administrative costs
- Police reports
- Cargo damage
- Possible effects on cost of insurance
- Possible effect on cost of Workmen's Compensation insurance
- Towing
- Storage of damaged vehicle
- Damage to customer relationships
- Legal fees
- Customer's loss of revenue directly attributable to accident

ACCIDENT REGISTER	Date Location City/State Driver's Name Number of Vehicles Hazmat Date Location City/State Driver's Name Injuries Fatalities Towed Incident														
	Date														
	Index Number														

Revised October 2023

Section 8

Driver's Hours Of Service

(49 CFR, Part 395)

General hours of service definitions and requirements:

Recaps: It is recommended that carriers and drivers keep a summary (recap) of drivers' hours worked and hours available. This will help prevent hours of service violations.

Records of Duty Status required: Every carrier must require every driver to make a record of duty status for each 24-hour period, **unless** operating under the short-haul provisions described below.

Electronic Logging Device (ELD) required: Most motor carriers who are required to prepare hoursof-service records of duty status, are required to have an ELD. A motor carrier required to use an ELD must use only an ELD that is listed on the Federal Motor Carrier Safety Administration's registered ELDs list.

Exemptions to ELD requirements:

- Drivers who operate under the short-haul exceptions may continue using timecards; they are not required to keep RODS and will not be required to use ELDs.
- Drivers who use paper RODS for not more than 8 days out of every 30-day period.
- Drivers who conduct drive-away/tow-away operations, in which the vehicle being driven is the commodity being delivered.
- Drivers of vehicles manufactured before model year 2000.
- For more information see: <u>https://eld.fmcsa.dot.gov/FAQ/</u>

Forwarding to carrier: The driver must give or send by mail the original of the driver's records of duty status (log) to his/her employing carrier within 13 days after completing the record. When a motor carrier uses a driver initially or intermittently, that carrier must obtain from him/her a signed statement giving the total time on duty during the immediately preceding 7 days and the time at which he/she was last relieved of duty. (Sample form for recording this information is attached on following pages.) The carrier must then keep the record of duty status (log) for 6 months at the carrier's principal place of business.

On-duty time: means all time from the time a driver begins to work or is required to be in readiness to work until the time the driver is relieved from work and all responsibility for performing work. On-duty time shall include:

(1) All time at a plant, terminal, facility, or other property of a motor carrier or shipper, or on any public property, waiting to be dispatched, unless the driver has been relieved from duty by the motor carrier;
 (2) All time inspecting, servicing, or conditioning any commercial motor vehicle at any time;

(3) All driving time as defined in the term driving time;

(4) All time in or on a commercial motor vehicle, other than:

(i) Time spent resting in or on a parked vehicle, except as otherwise provided in § 397.5 of this subchapter;

(ii) Time spent resting in a sleeper berth; or

(iii) Up to 3 hours riding in the passenger seat of a property-carrying vehicle moving on the

highway immediately before or after a period of at least 7 consecutive hours in the sleeper berth; (5) All time loading or unloading a commercial motor vehicle, supervising, or assisting in the loading or unloading, attending a commercial motor vehicle being loaded or unloaded, remaining in readiness to operate the commercial motor vehicle, or in giving or receiving receipts for shipments loaded or unloaded;

(6) All time repairing, obtaining assistance, or remaining in attendance upon a disabled commercial motor vehicle;

(7) All time spent providing a breath sample or urine specimen, including travel time to and from the collection site, to comply with the random, reasonable suspicion, post-crash, or follow-up testing required by part 382 of this subchapter when directed by a motor carrier;

(8) Performing any other work in the capacity, employ, or service of, a motor carrier; and

(9) Performing any compensated work for a person who is not a motor carrier

Hours of Service Rules for Property-Carrying Operations:

Drivers of property carrying vehicles must comply with the following:

- May drive a maximum of 11 hours after 10 consecutive hours off duty.
- May not drive beyond the 14th consecutive hour after coming on duty, following 10 consecutive hours off duty.
- May not drive after 60/70 hours on duty in 7/8 consecutive days.
- CMV drivers using the sleeper berth provision allows drivers to split their 10hour off-duty period in different ways (e.g., 7/3, 8/2, 7.5/2.5), provided one offduty period (whether in or out of the sleeper berth) is at least 2 hours long, and the other involves at least 7 consecutive hours spent in the sleeper berth. The periods must add up to 10 hours, and when used together, neither time period counts against the maximum 14-hour driving window.
- Motor carrier must retain all supporting documents.

Rest Breaks Required

Property Carrier drivers must not drive if more than 8 hours have passed since the driver last started driving without resting for a period of at least 30 minutes. Drivers may use on-duty not driving, sleeper berth or off-duty status as the 30-minute rest break. This rule does not apply to drivers operating under a short- haul provision.

34 Hour Restart

Property carrier drivers may end any period of 7/8 consecutive days with the beginning of an off-duty period of 34 or more consecutive hours.

Short – Haul Provision

150 air-mile exemption: (For Property-carrying operations only) A driver does not have to create a record of duty status (log) if all the following apply:

- The driver operates within a 150 air-mile radius of the normal work reporting location;
- The driver returns to the work reporting location and is released from work within 14 hours of initial reporting on-duty;
- At least 10 consecutive hours off-duty separate each 14 consecutive hours on duty;
- The motor carrier maintains and retains for 6 months accurate and true time records showing the following:
 - > The time the driver reports for duty each day;
 - > The total number of hours the driver is on-duty each day;
 - > The time the driver is released from duty each day; and
 - > The total time for the previous 7 days for drivers that are used for the first time or intermittently.
- Motor Carriers must retain each supporting document generated or received in the normal course of business including bills of lading, itinerary, schedule, dispatch records, trip record, expense receipt, payroll records, electronic mobile communication record from fleet management systems, etc.

Note: Drivers utilizing the short-haul provision must adhere to the maximum driving time requirements in 49 CFR § 395.5.

16-Hour Short-Haul Exception

A <u>non-CDL</u> property-carrying driver may drive beyond the 14th consecutive hour after coming on-duty if all the following apply:

- The driver operates within a 150 air-mile radius of the location where the driver reports to and is released from work;
- The driver returns to the normal work reporting location at the end of each duty tour;
- The driver does not drive after the 14th hour after coming on duty on 5 days of any period of 7 consecutive days; and
- The driver does not drive after the 16th hour after coming on duty on 2 days of any period of 7 consecutive days;
- The motor carrier maintains and retains for 6 months accurate and true time records showing the following:
 - > The time the driver reports for duty each day;
 - > The total number of hours the driver is on duty each day;
 - > The time the driver is released from duty each day; and
 - > Total time for the previous 7 days a driver is used for the first time or intermittently.

Short-haul drivers who normally use the 150-air-mile exemption and do not complete a standard grid log or electronic logging device will have to complete a log on days when they use this exception, because they are working beyond the 14-hour limit.

Hours of Service Rules for Passenger-Carrying Operations:

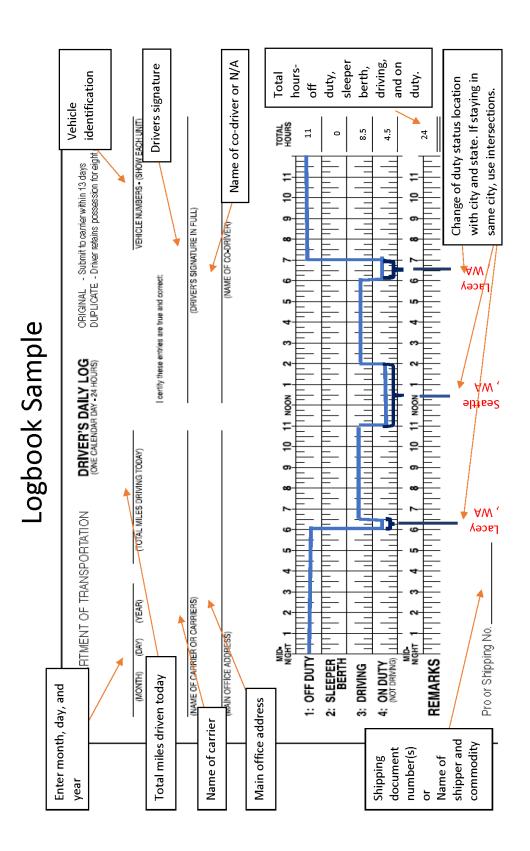
Drivers of passenger carrying vehicles must comply with the following:


- May drive a maximum of 10 hours after 8 consecutive hours off duty.
- May not drive after having been on duty 15 hours following 8 consecutive hours off duty.
- May not drive after 60/70 hours on duty in 7/8 consecutive days.
- CMV drivers using the sleeper berth provision must take at least 8 consecutive hours in the sleeper berth. This may be split into 2 periods, each at least 2 hours long.
- Motor Carrier must retain each supporting document generated or received in the normal course of business including bills of lading, itinerary, schedule, dispatch records, trip record, expense receipt, payroll records, electronic mobile communication record from fleet management systems, etc.

<u> Short – Haul Provision</u>

150 air-mile exemption: (For Passenger-carrying operations only) A driver does not have to make a record of duty status (log) if all the following apply:

- The driver operates within a 150 air-mile radius of the normal work reporting location.
- The driver returns to the work reporting location and is released from work within 14 consecutive hours.
- At least 8 consecutive hours off duty separate each 14 consecutive hours on duty.
- The driver does not exceed 10 hours maximum driving time following 8 consecutive hours off duty.
- The motor carrier maintains and retains for 6 months accurate and true time records showing the following:
 - > The time the driver reports for duty each day.
 - > The total number of hours the driver is on duty each day.
 - > The time the driver is released from duty each day.
- Motor Carrier must retain each supporting document generated or received in the normal course of business including bills of lading, itinerary, schedule, dispatch records, trip record, expense receipt, payroll records, electronic mobile communication record from fleet management systems, etc.





		r	_				_			_		_		_	_	_	_		_		_										7	
	о , , , , , ,		X		NO	-CALL																										
	CHECK IF LOG SHEET IS ATTACHED		SATURDAY	Date:	TIME	0	z	0	ч	F	0	Z	0	н	F	0	Z	0	ц	F	0	z	0	н	F	Total	On-Duty	Hours	Total On-	duty Hours	Last 7 days	
	9 0				NO	-CVII																										
	CHECK IF LOG SHEET IS ATTACHED		FRIDAY	Date:	TIME	0	z	0	F	F	0	N	0	F	F	0	z	0	ц	ц	0	z	0	н	F	Total	On-Duty	Hours	Total On-	duty Hours	Last 7 days	
er	D DC		X		NO	'CNILI																										
Employee Number.	CHECK IF LOG SHEET IS ATTACHED		THURSDAY	Date:	TIME	0	z	0	F	н	0	z	0	н	F	0	z	0	F	F	0	z	0	Ъ	F	Total	On-Duty	Hours	Total On-	duty Hours	Last 7 days	
Empl	8			X		NO	.CNLI			_										-										Γ		7
	CHECK IF LOG SHEET IS ATTACHED		WEDNESDAY	Date:	TIME	0	z	0	F	F	0	Z	0	F	F	0	N	0	F	H	0	z	Q	Р	н	Total	On-Duty	Hours	Total On-	duty Hours	Last 7 days	
	8 0				NO	'OIL			-																							
	CHECK IF LOG SHEET IS ATTACHED		TTUESDAY	Date:	TIME	0	z	0	F	F	0	z	0	Ъ	F	0	z	0	ц	н	0	z	0	н	F	Total	On-Duty	Hours	Total On-	duty Hours	Last 7 days	
	о е		X		NO	CNL																										
	CHECK IF LOG SHEET IS ATTACHED		MONDAY	Date:	TIME	0	Z	0	F	F	0	Z	0	Ъ	F	0	N	0	ц	F	0	Z	0	F		Total	On-Duty	Hours	Total On-	duty Hours	Last 7 days	
ignature	С. с				NO	-CNILI																										
Employee Signature_	CHECK IF LOG SHEET IS ATTACHED		SUNDAY	Date:	TIME	0	z	0	F	F	0	z	0	F	н	0	Z	0	ц	ц	0	z	0	н		Total	On-Duty	Hours	Total On-	duty Hours	Last 7 days	

DRIVER'S TIME RECORD

Driver's Name (print)	_ Employee No	Month	Year
DRIVERS MAY PREPARE THIS REPORT INSTEA THE FOLLOWING APP * Operates within 150 mile radius. * Returns to headquarters and is released from wor * At least 10 consecutive hours off duty separate ea * At least 8 consecutive hours off duty separate eac	LIES: k within 14 consecutive hours. ich 14 hours of duty(property).		INTERMITTENT DRIVERS Shall complete this form for 7 days preceding any day driving is performed. This includes the preceding month.

Date	Start Time "All Duty"	End Time "All Duty"	Total Hours	Driving Hours	Truck Number	Headquarters
1						
2						
3						
4						
5						
6						
7						
8						
9						
10						
11						
12						
13						
14						
15						
16						
17						
18						
19						
20						
21						
22						
23						
24						
25						
26						
27						
28						
29						
30						
31						

To be prepared monthly by each DOT certified driver unless time record is exclusively kept on Driver's Daily Log. Indicate "days off". Check box if <u>no</u> driving is performed during this month and the first 7 days of the following month. Mail this report to your Division Manager of Administration.

Hours-Of-Service Record for First Time or Intermittent Drivers

Instructions: When using a driver for the first time or intermittently, a signed statement must be obtained, giving the total time on duty (driving and on-duty) during the immediately preceding seven days and the time at which the driver was last relieved from duty prior to beginning work.

Name (Printed)										
	<u>Day</u>	Total time on duty								
	1									
	2									
	3									
	4									
	5									
	6									
	7									
	Tota	il								
		ontained hereon is true to the best of my eriod of release from duty was from								
	to									
(Hour/date)		(Hour/date)								
Driver's Signature		Date								

Inspection, Repair, And Maintenance

(49 CFR, Part 396)

Each carrier must inspect, repair, and maintain all motor vehicles under its control.

Required records:

- Identification of the vehicle including company number (if so marked), make, serial number, year, and tire size. Also, if the carrier does not own the vehicle, the records must show the name of the person providing the vehicle.
- A preventative maintenance schedule.
- Record of inspection, repairs, and maintenance conducted on all vehicles.
- A record of tests conducted on push-out windows, emergency doors, and emergency door marking lights on buses. These tests must be conducted at least once every 90 days

Record Retention: Maintenance records must be kept for a period of one year where the vehicle is housed or maintained.

They must be kept for a period of at least six months after the vehicle leaves the carrier's control.

Roadside inspection reports: Any driver who receives a roadside inspection report must deliver it to their employing motor carrier. An official of the motor carrier must examine the roadside inspection report and ensure that any violations or defects noted on the report are corrected. The motor carrier must sign the report and maintain a copy for 12 months from the date of the inspection.

Pre-trip Inspection: Before starting out, the driver must be satisfied that the motor vehicle is in safe operating condition. If the last driver vehicle inspection report (DVIR) notes any defects, the driver must review and sign to acknowledge that necessary repairs have been completed.

Driver Vehicle Inspection Report (DVIR): Every carrier must require its drivers to complete a DVIR at the end of each day if defects are found.. The report must identify the commercial motor vehicle and list any defects that could affect its safe operation. Every driver is responsible for preparing such a report for each commercial motor vehicle driven.

The DVIR report must cover at least the following parts and accessories:

 Service brakes (including trailer brake connections.) Parking (hand) brakes. Steering mechanism. Lighting devices and reflectors. Tires. 	 Horn. Windshield wipers. Coupling devices. Wheels and rims. Emergency equipment. Rear vision mirrors.
--	--

Every carrier must keep the original DVIR, the certification or repairs, and the certification of the driver's review for at least three months. The report must contain all the required signatures. All defects that affect the safe operation of the vehicle(s) must be corrected prior to dispatching the vehicle.

Periodic Inspection:

- Conducted on all commercial motor vehicles under the carrier's control.
- At least once a year.
- Inspect all Appendix A components (refer to example).
- Retain a copy of the periodic inspection where the vehicle is housed or maintained.
- Retain proof of the periodic inspection on the vehicle.

Periodic Inspector's Qualifications:

Motor carriers must ensure that persons performing periodic inspections are qualified. Inspectors must:

- Understand the inspection standards of Part 393 and Appendix A.
- Be able to identify defective components.
- Have knowledge and proficiency in methods, procedures, and tools.

Inspectors may have gained experience or training by:

- Completing a State or Federal training program, or earning a State or Canadian Province qualifying certificate in commercial motor vehicle safety inspections.
- A combination of other training or experience totaling at least one year.

Motor carriers must retain evidence of an inspector's qualifications until one year after the inspector ceases to perform inspections for the carrier.

Brake inspector qualification:

The motor carrier is responsible for ensuring that all inspections, maintenance, repairs, and service to brakes of commercial motor vehicles comply with these regulations. The carrier must ensure that the employees responsible for brake inspection, maintenance, service, or repairs meet minimum brake inspector qualifications.

The brake inspector must:

- Understand and be able to perform the brake service and inspection.
- Know the methods, procedures, tools and equipment needed.

• Be qualified to perform brake service or inspection by training and/or experience. Qualifying brake training or experience includes successful completion of:

- A State, Canadian Province, Federal agency, or union training program.
- A State-approved training program.
- Training that led to attainment of a State or Canadian Province qualifying certificate to perform assigned brake service or inspection tasks, including passage of CDL air brake test in the case of a brake inspection.

OR

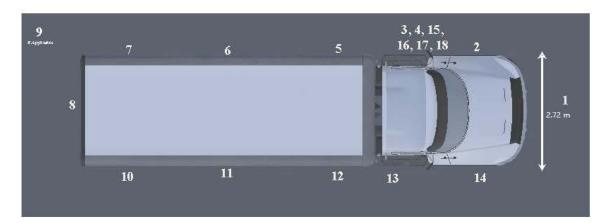
One year of brake-related training, experience, or a combination of both.

Motor carriers must maintain evidence of inspector qualifications at the principal place of business or the location where the inspector works. Evidence must be retained for the period during which the brake inspector is employed in that capacity, and for one year thereafter.

Sample maintenance forms/records and pre-trip and post trip inspection diagrams are contained at the end of this section.

Driver's Walk-Around Safety Inspection Truck

Based on the North American Standard Inspection Procedures



- 1. Inspect Front of Tractor
 - Check Headlamps, turn signals (do not use four-way flashers to check turn signals) and all other required lamps for improper color. Operation, mounting, and visibility.
 - Check windshield wipers and washers for proper operations.
 - Check the function of the horn.
 - Inspect Left Front Side of Tractor
 - Check front wheel, rim, hub, and tire.
- 3. Inspect Left Saddle Tank Area
 - Check fuel tank area.
 - Check exhaust system.
- 4. Inspect Trailer Front

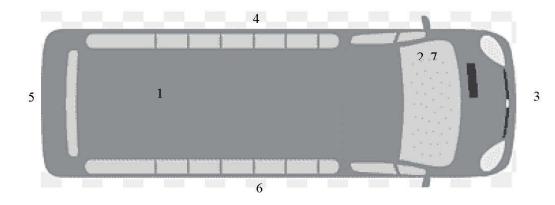
2.

- Check air and electrical lines.
- Check driveline/driveshaft.
- 5. Inspect Left Rear Tractor Area
 - Check wheels, rims, hubs, and tires.
 - Check the lower, upper and slider components of the fifth wheel assembly.
 - Check all required lamps.
- 6. Inspect Left Side of Trailer
 - Check frame and body.
 - Check condition of hoses,
 - Check van and open-top trailer bodies.
 - Check cargo securement.
- 7. Inspect Left Rear Trailer Wheels
 - Check Wheels, rims, hubs, and tires.
 - Check sliding tandem.
- 8. Inspect Rear of Trailer
 - Check tail, stop, turn signals, all other required lights, and lamps/flags on projecting loads.
 - Check cargo securement.
 - Inspect the rear impact guard (if applicable)

- 9. Inspect Double, Triple, and Full Tailers
 - Check safety devices on full trailers/converter dollies.
 - Check the safety devices (chains/wire rope) for improper repairs or missing components.
 - Inspect pintle hook, eye, and drawbar for cracks, excessive movement, and improper repairs.
- 10. Inspect Right Rear Trailer Wheels
 - Check as in step 7.
- Inspect Right Side of Trailer
 Check as in step 6.
- 12. Inspect Right Rear Tractor Area
- Check as in step 5.13. Inspect Right Saddle Tank Area
- Check as in step 3.
- 14. Inspect Right Front Side of TractorCheck as in step 2.
- Inspect Low Air Pressure Warning Device and Brake Pedal.
 - Ensure that the low air pressure warning device activates with the key "on" and the driver pumping the foot valve to exhaust air.
- Inspect the brake pedal.
- 16. Test Air Loss RateWith the engine running, t
 - With the engine running, the spring brakes released, and pressure between 80-90 psi (551-620 kPa), have the driver apply the service brakes.
 - Air pressure should be maintained or build.
- 17. Check Steering Wheel Lash
 - With the engine running, measure steering wheel lash while wheels are straight.
- 18. Complete the Inspection
 - Complete all paperwork.

Driver's Walk-Around Safety Inspection Bus

Based on the North American Standard Inspection Procedures



1. Check Passenger Area

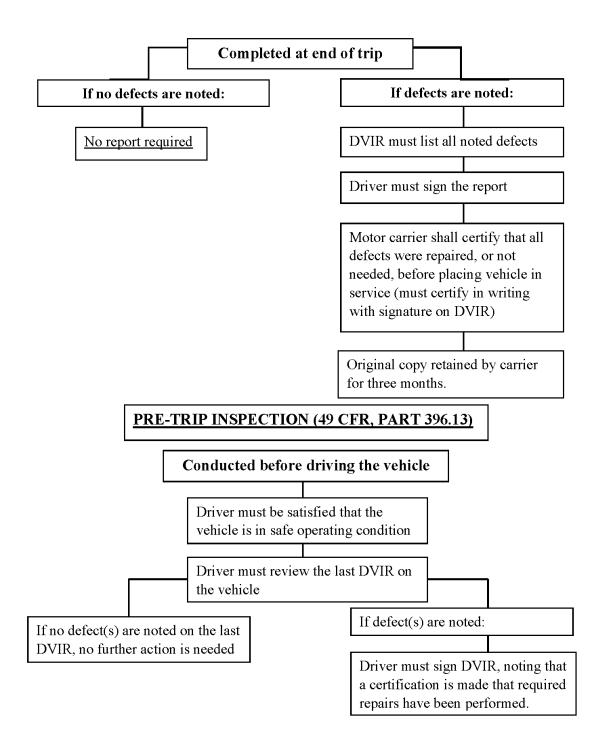
- Check windows, emergency doors, and emergency exits.
- Check for the fire extinguisher.
- Check seats and floor and look for unacceptable items being used for temporary seating.
- Ensure the aisles are clear of obstructions.
- 2. Check Driver's Compartment
 - Check driver's seat and seat belt, low air warning device, ABS malfunction lamp, and steering wheel lash, and column.
 - Inspect the brake pedal. (valve and treadle assembly).
- 3. Inspect Front Outside of Vehicle
 - Check headlamps, turn signals, emergency flashers, windshield, windshield wipers, suspension, and brake components.
 - Inspect bumper and spare tire.
 - Inspect Left Side of Vehicle
 - Check Wheels, rims, hubs, and tires.
 - Check fuel cap(s)

4.

5

- Check battery compartment.
- Check for body damage.
- Check cargo bays and reflective warning devices.
- Inspect Rear of Vehicle
- Check exhaust system.
 - Check tail, stop, and turn signals, four-way flashers, and all other required lamps for improper color, operation, mounting, and visibility.
- Check engine compartment for belts, fluid leaks, and frame integrity.
- 6. Inspect Right Side of Vehicle
 - Check Wheels, rims, hubs, tires, fuel caps, and exterior condition as described in step 4.
- 7. Check Air Loss Rate
 - When an air leak is discovered, conduct an air loss rate test.
 - With the parking brakes released, the governor cut in, the reservoir pressure between 80-90 psi (551-620 kPa) and the engine at idle, have the driver apply the service brakes and hold.
 - Ensure the air pressure maintains or builds upon application and release.
- 8. Complete the Inspection
 - Complete all paperwork.

DRIVER/VEHICLE INSPECTION REPORT (49 CFR 396.11)



Driver Vehicle Inspection Report

Date: _____ Vehicle Number: _____

Driver instruction: Check any defective items that were observed by or reported to you. Give details under "Remarks".

Service Brakes, Parking Brakes	Windshield Wipers
Steering	Mirrors
Lights	Coupling Devices
Tires	Wheels and Rims
Horn	Emergency Equipment

Other:_____

Remarks: _____

_____ Condition of the above vehicle is Satisfactory.

Driver'	S	Signature:
DIIVCI	2	Jighatare.

_____ Above defects corrected.

_____Above defects need not be corrected for safe vehicle operation.

Mechanic's or carrier official's signature certifying repairs:

_____Date:_____

Next day driver's signature:

Date: _____

This report to be maintained for 90 days from date prepared.

Driver's Vehicle Inspection Report

Check any defective Item and give details under "Remarks."

DATE:_____

TRUCK/TRACTOR	NO.
---------------	-----

- Air Compressor
 Horn
- □ Air Lines □ Battery
- Brake Accessories
- Brakes
- Carburetor
- Clutch
- Defroster
- Drive Line
- Fifth Wheel
- Front Axle
- Fuel Tanks
- Heater

- Lights
- Head Stop
- Tail Dash
 - Turn Indicators
 - Mirrors
 - Muffler

 - Oil Pressure
 - On-Board
 - Recorder
 - Radiator
 - Rear End
 - Reflectors
 - Safety Equipment Fire Extinguisher Flags-Flares-Fusees Spare Bulbs & Fuses Spare Seal Beam

- Springs
- □ Starter
- Steering
- Tachograph
- Tires
- Transmission
- Wheels
- Windows
- Windshield Wipers
 - Other

TRAILER(S) N0.(S)_____

Image: Brake ConnectionsImage: HitchImage: TarpaulinImage: BrakesImage: Landing GearImage: TiresImage: Coupling ChainsImage: Lights - AllImage: WheelsImage: Coupling (King) PinImage: RoofImage: OtherImage: DoorsImage: SpringsImage: Springs	Wheels
---	--------

Remarks:

CONDITION OF THE ABOVE VEHICLE IS SATISFACTORY

Driver's Signature

□ ABOVE DEFECTS CORRECTED

□ ABOVE DEFECTS NEED NOT BE CORRECTED FOR SAFE OPERATION OF VEHICLE

MECHANIC'S SIGNATURE	DATE:	
OWNING DRIVER'S SIGNATURE	DATE:	

VEHICLE INSPECTION, REPAIR, AND MAINTENANCE RECORD

VEHICLE IDENTIFICATION

MAKE

VIN

MODEL YEAR

TIRE SIZE

COMPANY NUMBER

OWNER (If leased)

INSPECTION, REPAIR, MAINTENANCE INFORMATION

-	R	М	DATE	MILEAGE	TYPE	NEXT DUE SERVICE
			(MM/DD/YY)			(DATE OR MILEAGE)
			 R – repair: M –	L		

I = inspection; R = repair; M = maintenance

Note: For buses, pushout windows, emergency exits, and exit lighting must be inspected every 90 days.

Bus Emergency Exits Inspection

Make:	Serial Number:
Year:	Tire Size:
Company No/Other ID:	Owner, if leased:

Inspections are due every 90 days

<u> </u>		luc every 50 days	
Operations	Check	Check	Check
	Pushout	Emergency	Emergency
Dates Performed	Windows	Doors	Door Lights
			0

Vehicle History Record

Annual Vehicle Inspection Report

Report FLEET UNIT NUMBER Number DATE

MOTOR CARRIER OPERATOR			INSPECTOR'S NAME (PRINT OR TYPE)				
ADDRESS			THIS INSPECTOR MEETS THE QUALIFICATION REQUIREMENTS IN SECTION 396.19.				
CITY, STATE, ZIP CODE			VEHICLE IDENTIFICATION (17) AND COMPLETE	C. PLÁTE	NO.		
VEHICLE TYPE TRACTOR TRAILER TRUC	СK			INSPECTION AGENCY/LOCATION (OPTIONAL)			
VEF	HCL	e co	MPO	NENTS INSPECTED			
ITEM	ОК	NEEDS REPAIR	REPAIRED DATE	ITEM	OK	NEEDS REPÁIR	REPAIRED DATE
1. BRAKE SYSTEM				7. STEERING MECHANISM			
a. Service Brakes				a. Steering Wheel Free Play			
b. Parking Brake System				b. Steering Column			
c. Brake Drums or Rotors				c. Front axle beam and ALL steering components other			
d. Brake Hose				than steering column d. Steering Gear Box			
e. Brake Tubing				d. Steering Gear Box e. Pitman Arm			
f. Low Pressure Warning Device				e. Pitman Arm f. Power Steering	+		
g. Tractor Protection Valve				g. Ball and Socket Joints			
h. Air Compressor				h. Tie Rods and Drag Links			
i. Electric Brakes				i. Nuts			
j. Hydraulic Brakes							
k. Vacuum Systems				j. Steering System 8. SUSPENSION			
2. COUPLING DEVICES				a. Any U-bolt(s), spring hanger(s), or other axle			
a. Fifth Wheels				positioning part(s) cracked, broken, loose or missing resulting in shifting of an axle from its normal position.			
b. Pintle Hooks				b. Spring Assembly			
c. Drawbar/Towbar Eye				c. Torque, Radius, or Tracking Components			
d. Drawbar/Towbar Tongue				9. FRAME			
e. Safety Devices				a. Frame Members			
f. Saddle-Mounts				b. Tire and Wheel Clearance			
3. EXHAUST SYSTEM				c. Adjustable Axle Assemblies (Sliding Subframes)			
a. Any exhaust system determined to be leaking ot a point forward of or directly below the driver/sleeper compartment.				10. TIRES			
b. A bus exhaust system leaking or discharging to the atmosphere in violation of standards (1), (2), or (3).				a. Tires on any steering axle of a power unit.			
c. No part of the exhaust system of any motor vehicle				b. All other tires.			
shall be so located as would be likely to result in burning, charring, or damaging the electrical wiring, the fuel				11. WHEELS AND RIMS	<u> </u>		
supply, or any combustible part of the motor vehicle.				a. Lock or Side Ring	<u> </u>		
4. FUEL SYSTEM				b. Wheels and Rims			
				c. Fasteners			
b. Fuel tank filler cap missing				d. Welds			
c. Fuel tank securely attached 5. LIGHTING DEVICES				12. WINDSHIELD GLAZING			
All lighting devices and reflectors required by Section				Requirements and exceptions as stated pertaining to any crack, discoloration or vision reducing matter (reference 393.60 for exceptions).			
393 shall be operable. 6. SAFE LOADING				13. WINDSHIELD WIPERS			
a. Part(s) of vehicle or condition of loading such that the spare tire or any part of the load or dunnage can fall				Any power unit that has an inoperative wiper, or missing or damaged parts that render it ineffective.			
onto the roadway.				List any other condition which may prevent safe operation			
b. Protection against shifting cargo				of this vehicle.			

Instructions: Mark column entries to verify inspection: X_OK, X_NEEDS REPAIR, NA_IF ITEMS DO NOT APPLY, _____ REPAIRED DATE. CERTIFICATION: THIS VEHICLE HAS PASSED ALL THE INPECTION ITEMS FOR THE ANNUAL VEHICLE INSPECTION REPORT IN ACCORDANCE WITH 49 CFR 396.

INSPECTOR QUALIFICATIONS – Certification – 49 CFR – Part 396.19

Motor carriers are responsible for ensuring that individuals performing an annual inspection under 396.19 are qualified as follows:

- □ Understands the inspection criteria set forth in Part 393 and Appendix G, and can identify defective components.
- □ Is knowledgeable of and has mastered the methods, procedures, tools, and equipment used when performing an inspection.
- □ Is capable of performing an inspection by reason of experience, training, or both, and qualifies in one of the following categories (check all that apply):
 - 1.
 Successfully completed a State or Federal training program, or has a certificate from a State or Canadian Province that qualifies the person to perform commercial vehicle safety inspection. Specify:______

or

- - B. _____ years experience as a mechanic or inspection in a motor carrier maintenance program. Name and date:
 - C. _____ years experience as a mechanic or inspection in truck maintenance at a commercial garage, fleet leasing company, or similar facility. Name of facility and dates:
 - D. _____ years experience as a commercial vehicle inspector for a State, Provincial, or Federal Government. Where and dates:

I certify the above information is true and accurate to the best of my knowledge.

Signature of Mechanic/Inspector	Date
Signature of Motor Carrier/ Company Employer/Supervisor	Date
Evidence of Inspector qualification are on file at:	

BRAKE INSPECTION QUALIFICATIONS

Certification – 49 CFR – Part 396.25

"Brake Inspector" means any employee of a motor carrier who is responsible for ensuring all brake inspections, maintenance, service, or repairs to any commercial motor vehicle, subject to the motor carrier's control, meet the applicable Federal standards.

No motor carrier shall require or permit any employee who does not meet minimum brake inspector qualifications to be responsible for the inspection, maintenance, service, or repairs of any brakes on its commercial motor vehicles.

Minimum Qualifications

- □ Understands and can perform brake service and inspection.
- □ Is knowledgeable of and has mastered the methods, procedures, tools, and equipment necessary to perform brake service and inspection.
- □ Is capable of performing brake service or inspection by reason of experience, training, or both, and qualifies in one of the following categories (check all that apply):
 - 1.
 Has successfully completed an apprenticeship program sponsored or approved by a State, Canadian Province, a Federal agency, or labor union, or has a certificate from a State or Canadian Province that qualifies the person to perform brake service or inspections. Specify:

or

- 2. Has brake-related training or experience or both, totaling at least one year as follows):
 - A. Participation in a brake maintenance or inspection raining program sponsored by a brake or vehicle manufacturer or similar commercial training program. Where and date:
 - B. _____ years experience performing brake maintenance or inspection in a motor carrier maintenance program. Name and date:
 - C. _____years experience performing brake maintenance or inspection at a commercial garage, fleet leasing company, or similar facility. Name of facility and dates:

I certify the above information is true and accurate to the best of my knowledge.

Signature of Mechanic/Inspector	Date
Signature of Motor Carrier/	
Company Employer/Supervisor	Date
Evidence of Inspector qualifications are on file at:	

Transportation Of Hazardous Material

(49 CFR, Part 397)

Hazardous materials are any substance defined by the Secretary of Transportation capable of posing an unreasonable risk to health and safety or to property. Hazardous materials fall into one of the following basic classes and divisions.

Explosives 1.1 Explosives 1.2 Explosives 1.3 Explosives 1.4 Explosives 1.5 Explosives 1.6 Flammable Gas, 2.1	Non-Flammable Gas, 2.2 Poison Gas, 2.3 Flammable & Combustible Liquids, 3 Flammable Solids, 4.1 Spontaneously Combustible,4.2 Dangerous When Wet, 4.3 Oxidizer, 5.1	Organic Peroxide, 5.2 Poison Liquid or Solid, 6.1 Infectious Substance, 6.2 Radioactive, 7 Corrosive, 8 Miscellaneous, 9 Consumer Commodities ORM-D
--	--	--

To determine if a material you are transporting is hazardous, contact the shipper that provided the material or see the definitions of these materials in the hazardous materials regulations.

A motor carrier that transports a hazardous material must comply with the Federal Hazardous Material Regulations, 49 CFR 100-180. These regulations include requirements for registration, training, shipping papers, labels, placards, and packages. In addition, there are additional requirements in the Federal Motor Carrier Safety Regulations, including insurance requirements, operational restrictions, Commercial Drivers' License endorsements, routing, parking, attendance requirements for hazardous materials, and security plans.

To obtain additional information about hazardous material regulations, contact:

- FMCSA /WSP (360) 753-9875, (360) 596-3800
- FMCSA www.fmcsa.dot.gov/regulations/hazardous-materials
- PHMSA www.phmsa.dot.gov/hazmat 1-800-467-4922

Note: Carriers transporting internal combustion engines could be transporting hazardous materials.

Commercial Vehicle Safety Alliance (CVSA)



CVSA members include the United States, Canada, Mexico, and associated industry members. The Washington Utilities and Transportation Commission and the Washington State Patrol are members of CVSA.

The goals of CVSA are:

- To bring about overall improvement in commercial vehicle and hazardous materials transportation safety.
- To avoid duplication of inspection efforts by the various jurisdictions.
- To minimize delays for the operating industry.
- To increase the number of on-highway inspections.
- To improve the safety of equipment and drivers operating on our highways.

CVSA Inspection Levels:

- Level 1 North American Standard (NAS) Inspection*
- Level 2 Walk-Around Driver/Vehicle Inspection
- Level 3 Driver/Credential Inspection
- Level 4 Special Inspections
- Level 5 Vehicle-Only Inspection*
- Level 6 Enhanced North American Standard (NAS) Inspection for Transuranic Waste and Highway Route Controlled Quantities (HRCQ) of Radioactive Material*
- Level 7 Jurisdictional Mandated Commercial Vehicle Inspection

*Only vehicles passing Levels 1, 5, and 6 inspections receive CVSA decals.

- A vehicle that does not pass the CVSA inspection will not receive a CVSA decal and may be placed out of service, in accordance with the North American Standard Out-of-Service Criteria.
- Drivers may be placed out of service for various driver violations, such as logbook, licensing, etc.

Note: Copies of NAS out-of-service criteria used by all CVSA-affiliated states, provinces, and agencies are available to the public by contacting the address listed below.

Commercial Vehicle Safety Alliance

99 M Street SE Suite 1025 Washington, D.C 20003 Phone: (202) 998-1002 Fax: (301) 830-6144 cvsahq@cvsa.org www.cvsa.org

DIFFERENCES IN THE LEVELS OF INSPECTION

Inspection Items	Level 1	Level 2*	Level 3	Level 4	Level 5**
1. Drivers license	✓	>	~		
2. Medical examiner's certificate and	 Image: A set of the set of the	~	 		
waiver (if applicable)					
Alcohol and drugs	 Image: A set of the set of the	 Image: A start of the start of	 Image: A start of the start of		
 Drivers log (hours-of-service and duty status) 	~	~	~		
5. Seatbelt system	 Image: A start of the start of	 Image: A start of the start of	 Image: A start of the start of		~
6. Periodic inspection documentation	 Image: A set of the set of the	 Image: A start of the start of	 Image: A start of the start of		~
7. Brake system	 Image: A start of the start of	 Image: A start of the start of			~
8. Coupling devices	 Image: A set of the set of the	 Image: A set of the set of the			~
9. Exhaust system	 Image: A start of the start of	 Image: A set of the set of the			 Image: A start of the start of
10. Frame	~	~			~
11. Fuel system	~	>			~
12. Brake, head, tail lamps, turn signals,	 Image: A set of the set of the	•			~
and lamps on projecting loads					
13. Safe loading of cargo	 Image: A set of the set of the	 Image: A set of the set of the			 Image: A start of the start of
14. Steering mechanism	~	>			>
15. Suspension	✓	 			✓
16. Tires	✓	 Image: A start of the start of			✓
17. Wheels, rims, and hubs	 Image: A set of the set of the	 Image: A set of the set of the			 Image: A set of the set of the
18. Van and open-top trailer bodies	~	>			>
19. Windshield wipers	✓	>			>
20. Emergency exits (for buses)	✓	>			>
 Hazardous materials requirements (as applicable) 	~	~	~		~
22. One time special inspection of a particular item				~	
CVSA decal issued for "Pass" inspection (no violations/defects found in items 7-20)	~				~

Notes:

- * Level 2 inspection only includes those items that can be inspected without physically getting under the vehicle
- ** Level 5 inspections are conducted without a driver present

Safety Compliance Investigation

A terminal safety investigation is a comprehensive review of a motor carrier's compliance with all applicable federal and state safety regulations. This involves a review of the regulations with company management, review of documents relating to accidents, drivers and equipment, as well as inspection of equipment at the carrier's terminal.

Companies may receive a terminal safety review for one of the following reasons:

- To obtain a current safety rating
- Safety complaints
- Upon carrier request
- Routine Compliance Reviews
- High accident ratio
- High vehicle defect ratio
- Previous "Conditional" and/or "Unsatisfactory" safety rating

What can a carrier expect when contacted for a terminal safety investigation? An investigator will contact the carrier official and make an appointment to do the terminal audit. In addition, the investigator will provide the official with information regarding the types of records and vehicles that will be inspected during the course of this safety review.

The following parts and subparts contained in Title 49 CFR, will be inspected for compliance:

- Part 40 Procedure for Transportation Workplace Drug and Alcohol Testing Programs
- Part 380 Special Training Requirements
- **Part 382 -- Controlled substance and alcohol use and testing.** (Applies to every person who operates a commercial motor vehicle in interstate or intrastate commerce and who is subject to commercial driver's license (CDL) requirements.)
- Part 383 -- Commercial Driver's License Standards
- Part 385 -- Safety Fitness Procedure
- Part 387 Minimum Levels of Financial Responsibility for Motor Carriers and/or Intrastate Insurance Requirements
- Part 390 Accident Register
- Part 391 -- Qualifications of Drivers
- Part 392 -- Parts and Accessories Necessary for Safe Operations
- **Part 395 -- Hours of Service for Drivers** (Or Washington Administrative Codes for certain drivers hours of service regulations.)
- Part 396 -- Inspection, Repair and Maintenance
- Part 397 -- Transportation of Hazardous Materials; Driving and Parking Rules
- Parts 100 through 177 -- Hazardous Materials Regulations

Upon completion of a UTC safety compliance review, the carrier will receive an intrastate safety rating. This rating will consist of one of the following:

- Satisfactory
- Conditional
- Unsatisfactory

Carrier officials may be requested to submit a compliance letter within 15 days detailing corrective action the carrier will take to correct violations found. Companies may be rechecked at a future date to ensure compliance.

Safety Profiles

A carrier's safety profile is generated upon completion of a Compliance Review. The carrier profile consists of the following:

- Carrier Safety Rating
- Current Insurance Status

Carrier profiles are maintained by the UTC on the following industries:

- Charter/Excursion Companies (WAC 392-144-045 requires school districts to obtain a carrier profile from the UTC before contracting with a Charter Bus/Excursion Bus company)
- Auto Transportation Companies
- Private Non-profit Passenger Carriers
- Household Goods Carriers
- Solid Waste Carriers

To obtain a carrier profile from the UTC, contact:

Washington Utilities and Transportation Commission: carrierprofilerequests@utc.wa.gov

To obtain an interstate carrier safety profile, contact:

Federal Motor Carrier Safety Administration (360) 753-9875 or

Safety and Fitness Electronic Records (SAFER)

https://safer.fmcsa.dot.gov

Suggestions For Establishing An Effective Safety Program

Carrier Quick Start Guide

This guide is intended to assist you in the start-up of your new company. This checklist is not a complete list of requirements but identifies the most common violations identified with new carriers. For additional information consult Achieving a Satisfactory Motor Carrier Safety Record, Federal Motor Carrier Safety Administration and State regulations.

INSURANCE

- Certificate of Liability or MCS-90 showing policy limits on each vehicle operated under your permit with the commission.
- Proof of cargo insurance
- □ Insurance claim information for any accidents.
- Accident Register (if applicable)

DRIVER QUALIFICATION FILES

(FOR ALL DRIVERS WHO OPERATE VEHICLES WITH A GVWR OF 10,001 OR MORE)

- Collect and retain medical certificates for all drivers or driving abstracts showing medical certificate information for CDL drivers. (covering the previous three years, if applicable) Put copy in file.
- □ Verify medical examiner's listing on the National Registry for each medical certificate and make a note on the file copy to include date and initials when it was verified.
- All drivers must complete driver specific employment applications prior to driving for the company. (per CFR 391.21)
- Obtain initial motor vehicle abstracts for all drivers within 30 days of hire and retain the original copy.
- D Obtain and review annual driver's list of traffic violations after one year employment.
- Review driver's list of traffic violations and motor vehicle abstracts annually. Complete employer's certification of driver record after each annual review.
- Employer's note verifying driver self-certification status for any medical certificate renewals for CDL drivers.
- Complete a road test AND issue a certificate indicating successful completion of the road test. (May obtain a copy of a driver's CDL license in lieu of a road test)
- Obtain Safety Performance History, from any DOT regulated previous employer or document good faith effort to obtain information. Must be requested within 30 days of hire.
- Conduct employee criminal background checks on all employees you intend to hire.

CONTROLLED SUBSTANCE TESTING RECORDS (CDL DRIVERS)

- Develop a controlled substance testing policy.
- Register company in FMCSA Drug and Alcohol Clearinghouse
- Run pre-employment query of potential drivers in Clearinghouse
- Run query of all drivers annually in Clearinghouse
- D Obtain a driver receipt stating they have received controlled policy testing information.
- Enroll drivers in a random testing pool.
- Conduct pre-employment tests for all new hires.
- Complete supervisor reasonable suspicion certification and retain copy of the certificate.

HOURS OF SERVICE (RECORDS OF DUTY STATUS)

- Develop timesheets, paper logs, or ELD logs for all drivers. Timesheets must contain start time, end time and total time for short-haul. (Note: Bills of Lading are not time sheets)
- Maintain supporting documentation including but not limited to: trip records, dispatch logs, fuel records, bills of lading, receipts, estimates, driver payroll, etc.

MAINTENANCE RECORDS (MARKED FOR INDIVIDUAL VEHICLES)

- D Obtain DOT inspections prior to using commercial vehicle.
- Maintain records for each vehicle by completing the record of repairs form and inspection schedule form.
- D Obtain Inspector certifications and Brake certifications for all mechanics working or inspecting your vehicle(s).
- Create and maintain driver vehicle inspection reports (DVIRS) as required.

DEVELOPING A RISK MANAGEMENT OR SAFETY PLAN

The cornerstone of a good company safety effort is a risk management or safety plan. This written document sets out your company policy and procedures. It need not be a complicated document, but something that conveys how your company handles the hiring process, keeps vehicles in good condition, and spells out rules of conduct for employees.

Even an owner-operator will benefit from written procedures such as those describing the vehicle inspection, repair, and maintenance process.

There are many benefits for coming up with a written safety plan. It puts all of your employees on the same playing field and lets them know what is acceptable and non-acceptable behavior. It answers questions about what should be done in certain situations such as qualifying drivers, accident response, or time intervals for preventive maintenance.

Safety plans could help to limit your liability in a lawsuit as it details your commitment to safety and shows that you will enforce your own policies to keep your operation safe.

There are four main points that you should address in your safety plan:

- 1. Showing how your drivers are qualified to operate commercial vehicles.
- 2. Describing how your vehicles are maintained in safe operating condition.
- 3. Documenting how your drivers are complying with the maximum hours of service requirements.
- 4. Describing how drivers and other employees receive a timely warning for violating the FMCSRs and setting forth a progressive disciplinary policy.

You will have substantial latitude in how you comply with some of the federal motor carrier safety regulations (FMCSRs). If you can simplify the regulations to meet your needs, you will more easily understand them and get your company into substantial compliance quickly.

Let your safety records do the talking ... beginning with a strong foundation in a safety plan!

Remember, your fleet is unique, so when you are looking at guidelines for a general safety plan outline, keep that in mind and work these four major sections around your operations.

The Introduction and Policy – Part 1

Start your safety plan with a brief outline of your operation. Describe what you do and some background on the company. Try to include your company mission statement, if you have one. Add the responsibilities of management and the commitment towards safety throughout the organization. Show who the persons responsible for safety are, and include a brief description of their duties and qualifications. You should also point out how you communicate with other employees (i.e., safety meetings, orientations, on-the-job training, daily briefings or contacts, etc.) for the purpose of forwarding information on safety policies and procedures to be used.

The Hiring, Training, and Retention Process for Employees - Part 2

This section will provide a description of how you locate and recruit potential employees and the minimum requirements that your have set for selecting a driver.

Your orientation of new employees should be found in this part. Describe what you do to pass along company policies and procedures, work rules, what is your on-going communication policy with employees.

If you have on-the-job or formal training, include that information in this section. Show how training, on-going courses, meetings, or other safety-related matters are addressed and planned.

Once you have hired an employee, you should strive to retain them because you have a big investment just in the hiring and orientation process itself. Describe what the company does to retain drivers, including incentives, benefits, and employee recognition programs.

Be sure to address non-driving positions such as dispatchers or mechanics.

Include information on some of the required records that are kept on employees (i.e., driver qualification files, controlled substance/alcohol testing, time records/hours of service, disciplinary procedures). Explain their intended use and show who has control of them.

Equipment Inspection, Repair and Maintenance – Part 3

This part of the safety plan discusses your efforts to effectively manage equipment selection, inspection, repair, and maintenance.

You can start by describing the equipment that you use and its intended use. Does the equipment fit the need?

Describe briefly the process for routine vehicle inspections to ensure that your equipment is operating at levels you have deemed necessary. This should include the requirements for pre-trip and post-trip inspections as well as periodic inspections.

You should describe the program you use to ensure that routine maintenance is performed on schedule and according to accepted industry practices. Make notations of the recommended service intervals and what work is normally performed during each type of service. Many motor carriers use manufacturer's specifications or a time/mileage interval based on the type of operations.

One of the most important parts of the safety plan will be the discussion of what processes and procedures your company employs to ensure that any necessary repairs are properly made in accordance with your own, or industry, standards. In other words, if a driver reports a defect to equipment, you need to show that is was repaired. Show the communication between the driver, mechanic, and management in this process. You should also describe the programs for routine maintenance and routine vehicle inspection, including processes and procedures that will be used for owner-operators. **Remember, if the repair or service was not documented – it wasn't done!**

Note the qualifications or minimum standards for your annual inspectors and brake inspectors. Your mechanics and outside vendors need to be qualified to be working on your commercial motor vehicle.

Close this part of the plan with a complete discussion of the records that are maintained on each vehicle describing the inspection, repair, and maintenance process. This would include what goes into the maintenance record, the driver/vehicle inspection report process, the requirement for a periodic (annual) inspection, and how results of roadside or terminal inspections performed by law enforcement or regulatory agencies are handled.

Management Systems - Part 4

Management personnel or owners should take the lead in ensuring that the safety performance of the fleet is periodically assessed, evaluated, and improved where needed. You should be able to document how you evaluate and demonstrate compliance with the FMCSRs.

In this part of the safety plan, discuss how you measure compliance in the following areas:

- **Hours of service.** Show that your drivers are complying with the hours-of-service requirements. Make sure a competent person is monitoring your records to prevent hours violations or form and manner errors. Discuss what the company does to combat driver fatigue (i.e., scheduling, training, off-duty time, etc.)
- **Qualified drivers.** Discuss how you periodically monitor or audit your driver qualification files to make sure they are current and your drivers are properly qualified.
- Equipment operation. Indicate how your inspection, repair, and maintenance procedures are set up. Is management actively involved in this process and are you keeping track of repairs to determine if your maintenance intervals and equipment specifications are up to par?
- Monitoring/self-auditing. Show what the company is doing to ensure compliance with the regulations. Provide examples of your monitoring process and show how often self-audit or assessments are performed. This setup can give you early warning of violations of company policies/procedures or of the FMCSRs. Don't get yourself in a position where you rely on law enforcement or regulatory authorities to perform this task for you.

Management should use all tools available to make a fair assessment of your company safety program. You can review and analyze accident data available from states, police agencies, or insurance companies to detect trends in crash causes. Consider setting up an internal accident review committee.

You can compare your company with others in the industry. Obtain a copy of your federal motor carrier safety profile and compare your operation with other similar companies in your industry. Are your crash rates, out-of-service ratios, or violation numbers below the national average?

If you aren't actively managing the drivers of vehicle operations on a daily basis, delegate someone in your organization that is responsible for the safety effort. Make your drivers, dispatchers, mechanics, and other personnel accountable for their actions. Demonstrate how changes in your safety efforts are implemented and following through with consequences and enforcement procedures for noncompliance.

Performing a review or self-audit of your operations on a regular basis can shed light on what you are doing right and what can be changed to get your company into compliance with the safety regulations. Make it a working tool – one that will work to make your operation safe and save you money through less downtime, fewer crashes, and high employee morale. People enjoy working for companies that put safety in the forefront. It shows that you are a responsible employer and that you really care about the health and welfare of your workers.

Marking of Vehicles

The following are the marking requirements for vehicles permitted by the UTC and operated exclusively in **Intrastate** commerce. For interstate marking requirements, refer to Title 49, CFR, Part 390.21.

Household Goods Carriers (WAC 480-15-565)

- Carrier's permit name and number, as registered with the commission
- USDOT number
- Displayed on both sides of the vehicle
- Legible during daylight hours, from 50 feet while the vehicle is not moving
- In colors that contrast with the background color of the vehicle
- Permanent markings required. Carriers may use temporary markings for leased vehicles, when the rental agreement or lease has a term of 30 days or less.
- Carriers must display the USDOT number on both sides of self –propelled motor vehicles.

Common Carriers (RCW 81.80.305)

- Carrier's permit name or number, or both.
- Displayed on each side of each power unit.
- Clearly legible.
- Letter no less than three inches high.
- Colors must contrast with the surrounding body panel.
- Permanent markings. Leased vehicles may display either permanent markings or placards on the driver and passenger doors of the power unit.
- Common carrier holding both intrastate and interstate authority may display either the USDOT certificate number, UTC permit number, or both.

Solid Waste Carriers (WAC 480-70-206)

- Carrier's certificate name and/or registered trade name, and certificate number.
- Displayed on each side of the vehicle.
- Clearly legible.
- Permanent markings except for leased or substitute vehicles.

Passenger Transportation Companies (WAC 480-30-231)

- Carrier's certificate holder's name or registered trade name, and certificate number on each side of the vehicle.
- Carriers with both intrastate and interstate operations may display its USDOT number in addition to, or in place of, its UTC certificate number.
- A destination sign is required for vehicles operating a scheduled, regular route service.
- Each motor vehicle must display:
 - Company identification or unit number.
 - In colors that contrast the with the background color of the vehicle.
 - Legible during daylight hours, from 50 feet while the vehicle is not moving.
 - Permanent markings required. Carriers may use temporary markings for leased vehicles, when the rental agreement or lease has a term of 30 days or less.

Private, Nonprofit Transportation Providers (WAC 480-31-110)

- Registered provider name and certificate number.
- Displayed on the driver and passenger side of the vehicle.
- Clearly legible.
- Letters no less than three inches high.
- Displayed in a color that contrasts with the surrounding body panel.
- Permanent markings.
- Leased vehicles may display either permanent markings or placards on the driver and passenger sides of the vehicle.
- Providers holding both intrastate and interstate authority may display either the USDOT certificate number, UTC certificate number, or both.
- When the name of the provider would create an embarrassment to the person with special transportation needs, the name of the provider may be omitted when authorized by a letter from the secretary of the UTC.

Bus Operations

Charter and excursion transportation companies are required to have a satisfactory safety rating while performing services with public schools.

WAC 392-144-040, Application to contractors.

(1) Every contract between a school district and a private school bus contractor for pupil transportation services shall provide for compliance with the requirements of this chapter and establish the responsibility of the contractor or school district, or both, to assure compliance with such requirements.

(2) Each driver employed by a private school bus contractor under contract with a school district to provide pupil transportation services shall meet the requirements of this chapter, and shall be subject to the denial, suspension, and revocation of authority to operate a motor vehicle under this chapter.

(3) Every contract between a school district and a charter bus carrier or excursion carrier, or subcontracted carrier shall require a carrier profile report indicating a satisfactory rating from the Washington utilities and transportation commission before any service is provided. No driver under this subsection shall have unsupervised access to children. Supervision of children under this subsection shall be provided by a responsible employee of the school district.

CONFIGUIRING EMERGENCY EXITS ON BUSES

All emergency exits must be marked with:

- Clearly legible signs indicating exit and method to open.
- The words "emergency door" or "emergency exit" @ least one inch high.
- Refer to the Emergency Exit Worksheet to determine bus exit space requirements for buses.

Emergency Exit Worksheet

METHOD 1: WORKSHEET TO DETERMINE COMPLIANCE WITH BUS EXIT SPACE REQUIREMENTS (FOR BUSES MANUFACTURED AFTER SEPTEMBER 1, 1973)

I.	CALCULATE	TOTAL	EMERGENCY	EXIT	SPACE REQUIRED:
----	-----------	-------	-----------	------	-----------------

	Α.	Number of mfgdesignated seating positions, including dr	river		
	Β.	Multiply by 67 sq. in. per seat	х	67	sq. in.
11.	C. CA	Equals total emergency exit space required LCULATE MINIMUM 40% REQUIRED FOR EACH SIDE:	=		sq. in.
	A.	Total exit space required (from line IC)			sq. in.
	Β.	Multiply by 40%	х		
	C.	Equals exit space required on each side of bus	=		sq. in.
III.	CA	LCULATE EXISTING EXIT SPACE ON BUS:		* <u>8</u>	
	А. + B. + С. + D.	LEFT SIDE: doors x 536 sq. in. for each exit windows x *(max 536) for each **Left subtotal RIGHT SIDE: One front entry door exit windows x *(max 536) for each **Right subtotal REAR / ROOF EXITS: Rear exit door/window (if any, enter 536) roof hatches x *(max 536) for each Rear/roof subtotal TOTAL EXIT SPACE PROVIDED (Add three subtotals)	+ = + = =		sq. in. sq. in. sq. in. sq. in. sq. in. sq. in. sq. in. sq. in. sq. in. sq. in.
		IIID MUST BE EQUAL TO OR GREATER THAN LINE	IC.		

*Enter actual size of unobstructed exit when fully opened. maximum 536. **Must be greater or equal to line IIC.



U.S. Department of Transportation 400 Seventh Street, S.W. Washington, D.C. 20590

Pipeline and Hazardous Materials Safety Administration

DOT GUIDANCE FOR THE SAFE TRANSPORTATION OF MEDICAL OXYGEN FOR PERSONAL USE ON BUSES AND TRAINS

The Department of Transportation recommends that bus and train operators take the following precautions to assure that medical oxygen being transported for passengers' personal use is handled and transported safely:

FOR TRANSPORTATION IN THE PASSENGER COMPARTMENT

- Only transport oxygen in a cylinder maintained in accordance with the manufacturer's instructions. The manufacturer's instructions and precautions are usually printed on a label attached to the cylinder.
- Before boarding, inspect each cylinder to assure that it is free of cracks or leaks, including the area around the valve and pressure relief device. Listen for leaks; do not load leaking cylinders on the bus or train. Visually inspect the cylinders for dents, gouges or pits. A cylinder that is dented, gouged, or pitted should not be transported.
- Limit the number of cylinders to be transported on board the vehicle to the extent practicable.
- Except in emergency situations, the bus or rail operator should consider limiting the number of passengers requiring medical oxygen.
- Cylinders used for medical oxygen are susceptible to valve damage if dropped. Handle these cylinders with care during loading and unloading operations. Never drag or roll a cylinder. Never carry a cylinder by the valve or regulator.
- Do not handle oxygen cylinders or apparatus with hands or gloves contaminated with oil or grease.
- Secure each cylinder to prevent movement and leakage. "Secured" means the cylinder is not free to move when the vehicle or train is in motion. Each cylinder should be equipped with a valve protection cap.

- Never store or secure oxygen cylinders or other medical support equipment in the aisle. Make sure that the seating of the passenger requiring oxygen does not restrict access to exits or use of the aisle.
- Since the release of oxygen from a cylinder could accelerate a fire, secure each cylinder away from sources of heat or potential sparks.
- Under <u>no</u> circumstances should smoking or open flames (cigarette lighter or matches) be permitted in the passenger compartment when medical oxygen is present.
- When you reach your destination, immediately remove all cylinders from the bus or train.

FOR TRANSPORTATION IN THE CARGO COMPARTMENT

- Place each cylinder in a box or crate or load and transport in an upright or horizontal position.
- > Valves must be protected against damage, except when in use.
- > Secure each cylinder against movement.
- The total weight for oxygen cylinders permitted in a bus cargo compartment is 45 kg (99 lbs). A carrier may elect to transport up to 200 kg (440 lbs) in the cargo compartment if the oxygen cylinders are necessary to protect the health and safety of the passengers. However, we strongly recommend limiting the total weight of the cylinders to 45 kg (99 lbs) except under extraordinary circumstances.
- Oxygen cylinders offered for transportation and transported in rail cars on a passenger train may not exceed 34 lbs (75 kg) gross weight per cylinder.

For further information, contact PHMSA's Hazardous Materials Information Center at 1-(800) 467-4922.

Robert A. McGuire Associate Administrator for Hazardous Materials Safety

June 30, 2006

Record Keeping Requirements of the Federal Motor Carrier Safety Regulation

CFR 49, Part 390.31, Copies of records or documents.

All records and documents required to be maintained under this subchapter must be maintained for the periods specified. Except as otherwise provided, copies that are legible and accurately reflect the information required to be contained in the record or document may be maintained in lieu of originals. To be acceptable in lieu of original records, photographic copies of records must meet the following minimum requirements per CFR 49, Part 390.32:

390.32 Electronic documents and signatures.

(a) *Applicability*. This section applies to documents that entities or individuals are required to retain, regardless of whether FMCSA subsequently requires them to be produced or displayed to FMCSA staff or other parties entitled to access. This section does not apply to documents that must be submitted directly to FMCSA.

(b) *Electronic records or documents*. Any person or entity required to generate, maintain, or exchange documents to satisfy requirements in chapter III of subtitle B of <u>title 49</u>, <u>Code of Federal Regulations</u> (<u>49 CFR 300–399</u>) may use electronic methods to satisfy those requirements.

(c) Electronic signatures.

(1) Any person or entity required to sign or certify a document to satisfy the requirements of chapter III of subtitle B of <u>title 49</u>, <u>Code of Federal Regulations</u> (<u>49 CFR parts 300–399</u>) may use an electronic signature, as defined in § <u>390.5T of this part</u>.

(2) An electronic signature may be made using any available technology that otherwise satisfies FMCSA's requirements.

(d) *Requirements*. Any person or entity may use documents signed, certified, generated, maintained, or exchanged using electronic methods if the documents accurately reflect the information otherwise required to be contained in them. Records, documents or signatures generated, maintained, or exchanged using electronic methods do not satisfy the requirements of this section if they are not capable of being retained, are not used for the purpose for which they were created, or cannot be accurately reproduced within required timeframes for reference by any party entitled to access. Records or documents generated electronically do not satisfy the requirements of this section if they do not include proof of consent to use electronically generated records or documents, as required by 15 U.S.C. 7001(c).

Recordkeeping Requirements of the Federal Motor Carrier Safety Regulations

The following table summarizes the recordkeeping requirements of the Federal Motor Carrier Safety Regulations under 49 CFR Parts 40, 382, 383, 387, and 390-399. See also §390.29 for general recordkeeping requirements, and §390.31 for information concerning photocopies.

TOPIC DOCUMENT(S) TO BE RETAINED	RETENTION PERIOD	RETENTION LOCATION
Drugs & Alcohol Records related to the education and training of: (Parts 40 and 382) • breath alcohol technicians (BATs), • screening test technicians (STTs), • supervisors, and • drivers. Required documentation includes: • Materials on drug and alcohol awareness, including a copy of company policy • Documentation of compliance with requirement to provide drivers with educational material, including driver's signed receipt of materials • Documentation of BAT training (§40.51(a)) • Certification that training complies with the rules. See §40.333 and §382.401. See §40.333 and §382.401.	2 years after the individual ceases to perform those functions	· · · · · · · · · · · · · · · · · · ·

*Test results includes:		
 Copy of alcohol test form, with results; Copy of drug test chain of custody form; Documents sent to the employer by the MRO; Documentation of any refusal to submit; Documents provided by a driver to dispute results and Previous employer test results (see §§382.301(c) and 40.25, outlined below) 	·,	
See §40.333 and §382.401.		
Records related to the collection process (except EBT calibration records):	2 years	
 Collection logbooks (if used); Documents related to the random selection process; Documentation of BAT training; Documentation of reasoning for reasonable suspicion testing; Documentation of reasoning for post-accident testing; Documents verifying a medical explanation for the inability to provide adequate breath or urine for testing; and Consolidated annual calendar year summaries. See §40.333 and §382.401. Negative and cancelled drug test results* Alcohol test results with concentration less than 0.02 	e 1 year	
0.02 *Test results includes:		
 Copy of alcohol test form, with results; Copy of drug test chain of custody form; Documents sent to the employer by the MRO; Documentation of any refusal to submit; Documents provided by a driver to dispute results and Previous employer test results (see §§382.301(c) and 40.25, below) 	, ,	

	 For employers using the exception to pre-employment testing in §382.301(b): Names and addresses of the testing programs in which the prospective employee participated; Verification that the driver participates or participated in the program(s); Verification that the program(s) conforms to Part 40; Verification that the driver is qualified under the rules of Part 40, including that the driver has not refused to be tested for controlled substances; The date the driver was last tested for controlled substances; and The results of any tests taken within the previous six months and any other violations of Subpart B. Note: An employer who uses but does not employ a driver more than once per year to operate CMVs must obtain the above information at least once every six months. 	5 years for any positive results, 1 year for negative results	
Driver	See §382.301(c).	Employment : 1	Dereennel er Driver
Driver Training	Entry-level driver training certificate (§380.509).		Personnel or Driver Qualification file
(Part 380)	Longer Combination Vehicle (LCV) Driver-Training Certificate (§380.401) or Certificate of Grandfathering (§380.111).	Unspecified	Driver Qualification file
	 LCV driver-instructor qualification file, including: Evidence that the instructor has met the requirements of §380.301 or 380.303; and A copy of the individuals currently valid CDL with the appropriate endorsements. (§391.55) 	uses the instructor	LCV Driver- Instructor Qualification file or personnel file
CDLs	Notification for conviction for driver violations. Must		Driver Qualification
(Part 383)	include the information listed in §383.31(c). Note: Notifications of CDL suspensions (§383.33) have no recordkeeping requirements. See §383.31 and the interpretations to §391.27.		file
Financial Responsibility (Part 387)	 Form MCS-90 or MCS-82, or an FMCSA document authorizing self-insurance, for motor carriers. Form MCS-90B or MCS-82B for passenger carriers. See §387.7(d) and §387.31(d). 	Continuously	Unspecified
Accidents (Part 390)	 Accident register. Copies of accident reports required by states, other governmental entities, or insurers. See §390.15(b). 	3 years (or one year for accidents occurring on or before 4/29/03)	Unspecified
	Pee 2010/10/10		

Driver Qualification	 Application for employment (§391.21), Motor vehicle record from states (§391.23) (must 	Employment + 3 years	Driver Qualification file
(Part 391)	be obtained within 30 days of employment),3. Road test form and certificate (§391.31(g)), or license or certificate accepted in lieu of road test		Note: May be combined with personnel file.
	 (391.33), 4. Medical exam certificate (original or a copy)* (391.43(g)), 		Note: The long medical exam form
	 Any letter granting a waiver of a physical disqualification*, Annual review of driving record* (§391.25), 		is to be kept in the office of the medical examiner (see
	7. Any other matter relating to a drivers qualifications or ability to drive a motor vehicle safely,		Medical Qualification below).
	 Previous-employer inquiries for drivers hired before October 30, 2004 (§391.23), and Certificate of training, for drivers transporting highway route controlled Class 7 (radioactive) materials (§397.101(e)). 		
	*The following may be removed 3 years after execution:		
	 Medical examiner's certificate, Annual motor vehicle record from state(s), Note relating to annual review of driving record, Annual list of violations (prepared by the driver), and Letter granting a waiver of a physical disqualification. 		
	See §391.51.		
	Safety performance history of driver/applicants (i.e., previous employer information), including name and address, date of contact (or attempts made), and information received about a driver/applicant (§391.23) (must be placed into file within 30 days of hire).	Employment + 3 years	History File in a secure location with controlled access Note: May be
	A copy of the drivers written authorization for the motor carrier to seek information about a drivers alcohol and controlled substances history as required under §391.23(d).		combined with personnel file, Driver Qualification file, Drug/Alcohol file, etc., but must be in a secure location
	Corrections or rebuttals received from former or current drivers concerning their safety performance histories (§391.23(j)) (should be placed in appropriate file where corrected or rebutted information is stored).		with limited access.
	NOTE: Drug/alcohol inquiries sent to a drivers former employer(s) in compliance with §391.23 are deemed to be in compliance with the inquiries required under §40.25(b).		

Multiple- employer drivers (Part 391)	 A record of each inquiry received from other employers concerning a drivers safety performance history, and the response, including the date, the party to whom it was released, and a summary identifying what was provided (§391.23(g)(4)). Keep the following records for a multiple-employer driver: Medical exam certificate, original or a copy (§391.43(g)), Road test form and certificate (§391.31(g)), or license or certificate accepted in lieu of road test (§391.33), Driver's name and social security number, and Identification number, type, and issuing state of motor vehicle operator's license. 	One year Employment + 3 years	Unspecified Driver Qualification file
Drivers from other employers (Part 391)	See §391.63. For drivers furnished by other motor carriers, keep the signed certificate required in §391.65(a)(2). See §391.65.	3 years	Driver Qualification file
Medical Qualification (Part 391)	Driver must carry the original or a copy of the medical examiners certificate. Note: The medical long form is not required. The long form is supposed to stay in the medical examiners files (see the last paragraph of Instructions for performing and Recording Physical Examinations in §391.43). See §391.41(a).	Continuously	On drivers person
Hours of Service (Part 395)	 For all 100-air-mile-radius drivers, accurate and true time records showing: The time the driver reports for duty each day, The time the driver is released from duty each day, Total number of hours on duty each day, and Total time on duty for the preceding 7 days for drivers used for the first time or intermittently. See §395.1(e)(5). 	6 months	Unspecified
	 For drivers used intermittently, a signed statement giving: The total time on duty during the immediately preceding 7 days, and The time at which the driver was last relieved from duty. See §395.8(j)(2). 	6 months	Unspecified
	Records of duty status (driver logs) and all supporting documents. Supporting documents are listed in Question 10 in the interpretations to Sec. 395.8. Logs must be submitted within 13 days of completion (§395.8(i)).See §395.8(k)(1).	6 months from date of receipt	Unspecified

	9 a		
	(whether hand-written or electronic) See §395.8(k)(2) and §395.15(b)(4).	7 days	In vehicle
	For companies using on-board recording devices that use location codes instead of city/state information, a list of the location codes showing all possible location identifiers.	Unspecified	In vehicle and at principal place of business.
	See §395.15(d)(2).		
	For drivers using on-board recording devices:	Unspecified	In vehicle
	 An instruction sheet describing in detail how data may be stored and retrieved from the automatic on board recording system; and A supply of blank drivers records of duty status graph grids sufficient to record the drivers duty status and other related information for the duration of the current trip. 		
	See §395.15(g).		
	For companies using on-board recording devices, a certificate obtained from the manufacturer certifying that the design of the automatic on board recorder has been sufficiently tested to meet the requirements of this section and under the conditions it will be used.	Unspecified	Unspecified
	See §395.15(i)(1).		
	second (back-up) copy of the electronic hours-of- service files, by month.	6 months	A different physical location than where the original data is stored
Inspections/	See §395.15(i)(10). For any motor vehicle controlled for 30 days or more:	1 year and for 6	Where the vehicle is
Maintenance (Part 396)		months after the vehicle leaves your control	either housed or maintained
	Copy of roadside inspection form.	12 months from date	Principal place of
	See §396.9(d)(3)(ii).	of inspection	business or where vehicle is housed

29. 			
	 Original DVIR (drivers vehicle inspection report), Certificate of repairs, and Certification of drivers review. Note pre-trip requirements in §392.7 and §396.13. Only §396.13 has recordkeeping requirements. See §396.11(c)(2) and Question 18 in the interpretations.	3 months	Principal place of business or where vehicle is housed or maintained
	Documentation of periodic inspection (a report or other document such as a sticker or decal).	Continuously	In or on vehicle
	See §396.17(c) and §396.23(a). Evidence of an individuals qualifications to conduct annual inspections. See §396.19(b).	Until 1 year after employee stops performing inspections	Unspecified
	Periodic inspection report (original or copy). See §396.21(b)(1).	14 months	Where the vehicle is housed or maintained
	Evidence of a brake inspectors qualifications. See §396.25(e).	Until 1 year after employee stops performing inspections	Principal place of business or where employee is based
Hazmat (Part 397)	Signed receipt documenting that hazmat driver has received a copy of the regulations and emergency instructions per §397.19(a). Applies to transportation of explosives only. See §397.19(b).	1 year	Unspecified
	A written route plan, for transporting highway route controlled Class 7 (radioactive) materials, per §397.101(d).	Unspecified.	In drivers possession, and filed with the FMCSA and shipper.
	Certificate of training, for drivers transporting highway route controlled Class 7 (radioactive) materials, per §397.101(e).	Employment + 3 years	
Other (Part 379)	Business records. See Part 379 for details. This regulation is a holdover from when the Interstate Commerce Commission regulated trucking (before the FMCSA was created).	See regulation	See regulation

Leasing Requirements

Household Goods Carriers

WAC 480-15-590 Lease vehicles

A carrier must enter into an equipment lease agreement before operating a leased motor vehicle. The carrier must ensure that all of the following conditions are met:

- (1) The carrier signs the form and ensures the lessor signs the form.
- (2) A physical or digital copy of the lease is carried in all leased motor vehicles.
- (3) A physical or digital copy of the lease is kept in the carrier's files during the effective period of the lease and for one year after the lease expires.
- (4) The carrier gives a physical or digital copy of the lease to the owner of the leased motor vehicle.
- (5) The carrier takes possession, control, and use of the motor vehicle during the period of the lease agreement.
- (6) The leased motor vehicle is properly insured as specified in WAC <u>480-15-530</u> and <u>480-15-550</u>.
- (7) The carrier properly identifies the motor vehicle as specified in RCW $\underline{81.80.305}$.
- (8) The carrier charges appropriate tariff rates and charges.
- (9) The driver of the leased motor vehicle is on the carrier's payroll during the leased period.
- (10) The leased motor vehicle is operated in compliance with laws and rules as specified in WAC <u>480-15-560</u>.
- (11) The driver of the leased motor vehicle is subject to the company's alcohol and controlled substance policies.
- (12) The carrier and the owner of the leased motor vehicle specify on the lease form who is responsible for all expenses relating to the leased motor vehicles.
- (13) The carrier complies with the terms of the lease.

Passenger Transportation Companies

WAC 480-30-236 Leasing vehicles

(1) A passenger transportation company operating a leased vehicle must have a physical or digital copy of the lease agreement with the owner of the vehicle.

(2) It is the company's responsibility to ensure that:

- (a) A physical or digital copy of the lease is carried in each leased vehicle, unless the vehicle's registration names the certificate holder as registered owner or lessee.
- (b) A physical or digital copy of the lease is kept in the company's files during the effective period of the lease and for at least one year after the lease expires.
- (c) The leased motor vehicle is properly insured as specified in WAC 480-30-191.
- (d) The driver of the leased vehicle is on the carrier's payroll during the leased period.
- (e) The leased motor vehicle is operated in compliance with laws and rules as specified in WAC <u>480-30-216</u> and <u>480-30-221</u>.
- (f) The driver of the leased vehicle is subject to the company's alcohol and controlled substance policy.
- (g) The company and the owner of the leased vehicle specify on the lease form who is responsible for all expenses relating to the leased motor vehicles.
- (h) The company complies with the terms of the lease.

Solid Waste and/or Refuse Collection Companies

WAC 480-70-211 Leasing vehicles

(1) A company operating a leased vehicle must have a written lease agreement with the owner of the vehicle.

(2) It is the company's responsibility to ensure that:

(a) A physical or digital copy of the lease is carried in each leased vehicle;

(b) A physical or digital copy of the lease is kept in the company's files during the effective period of the lease and for at least one year after the lease expires;

- (c) A physical or digital copy of the lease is provided to the owner of the leased vehicle;
- (d) The company has complete possession, control, and use of the motor vehicle during the period of the lease;
- (e) The leased motor vehicle is properly insured as specified in WAC $\frac{480-70-181}{100}$;
- (f) The leased vehicle is properly identified as specified in WAC <u>480-70-206;</u>
- (g) The leased vehicle is operated in compliance with all safety laws and rules, including those regarding vehicle inspection, records, and maintenance; and
- (h) The terms of the lease are followed.

(3) If a company leases a vehicle with a driver, the company must also ensure that:

- (a) The driver of the leased motor vehicle is on the company's payroll during the lease period;
- (b) The driver operates in compliance with all driver qualification, safety and hours of service laws and rules;
- (c) The driver is subject to the company's alcohol and controlled substance policies; and
- (d) The company maintains appropriate files and paperwork on the driver for a period of at least one year following the expiration of the lease.

(4) The company and the owner of the leased vehicle must specify in the lease who is responsible for all expenses relating to the leased motor vehicle.

Section 18

CSA

(Compliance, Safety & Accountability)

CSA COMPLIANCE SAFETY & ACCOUNTABILITY

Compliance, Safety, Accountability (CSA) is a Federal Motor Carrier Safety Administration (FMCSA) initiative to improve large truck and bus safety and ultimately reduce crashes, injuries, and fatalities that are related to commercial motor vehicles.

Carriers are scored from data collected from on-road enforcement.

<u>Measurement</u> - CSA measures safety performance, using inspection and crash results to identify carriers whose behaviors could reasonably lead to crashes.

<u>Evaluation</u> - CSA helps FMCSA and its State Partners to correct high-risk behavior by contacting more carriers and drivers—with interventions tailored to their specific safety problem, as well as a new Safety Fitness Determination methodology.

<u>Intervention</u> - CSA covers the full spectrum of safety issues, from how data is collected, evaluated, and shared to how enforcement officials can intervene most effectively and efficiently to improve safety on our roads.

Within the Compliance, Safety, Accountability (CSA) Operational Model, the <u>Safety Measurement System</u> (<u>SMS</u>) quantifies the on-road safety performance of carriers and drivers to identify candidates for interventions, determine the specific safety problems that a carrier or driver exhibits, and to monitor whether safety problems are improving or worsening. SMS has replaced SafeStat in the new Operational Model.

SMS uses a motor carrier's data from roadside inspections, including all safety-based violations, State-reported crashes, and the Federal motor carrier census to quantify performance in the following Behavior Analysis and

Safety Improvement Categories (BASICs).

CSA BASICs:

Unsafe Driving — Operation of commercial motor vehicles (CMVs) by drivers in a dangerous or careless manner. *Example violations:* Speeding, reckless driving, improper lane change, and inattention. (FMCSR Parts 392 and 397)

Hours-of-Service (HOS) Compliance — Operation of CMVs by drivers who are ill, fatigued, or in noncompliance with the HOS regulations. This BASIC includes violations of regulations pertaining to records of duty status (RODS) as they relate to HOS requirements and the management of CMV driver fatigue *Example violations:* HOS RODS, and operating a CMV while ill or fatigued. (FMCSR Parts <u>392</u> and <u>395</u>)

Driver Fitness — Operation of CMVs by drivers who are unfit to operate a CMV due to lack of training, experience, or medical qualifications. *Example violations:* Failure to have a valid and appropriate commercial driver's license (CDL) and being medically unqualified to operate a CMV. (FMCSR Parts <u>383</u> and <u>391</u>)

Controlled Substances/Alcohol — Operation of CMVs by drivers who are impaired due to alcohol, illegal drugs, and misuse of prescription or over-the-counter medications. *Example violations:* Use or possession of controlled substances/alcohol. (FMCSR Parts <u>382</u> and <u>392</u>)

Vehicle Maintenance — Failure to properly maintain a CMV and/or properly prevent shifting loads. *Example violations:* Brakes, lights, and other mechanical defects, failure to make required repairs, and improper load securement. (FMCSR Parts <u>392</u>, <u>393</u> and <u>396</u>)

Hazardous Materials (HM) Compliance — Unsafe handling of HM on a CMV. *Example violations*: Release of HM from package, no shipping papers (carrier), and no placards/markings when required. (FMCSR Part 397 and Hazardous Materials Regulations Parts 171, 172, 173, 177, 178, 179, and 180)

Crash Indicator — Histories or patterns of high crash involvement, including frequency and severity. It is based on information from State-reported crashes

A carrier's measurement for each BASIC depends on the following:

- The number of adverse safety events (violations related to that BASIC or crashes) •
- The severity of violations or crashes •
- When the adverse safety events occurred (more recent events are weighted more heavily).

After a measurement is determined, the carrier is then placed in a peer group (e.g., other carriers with similar numbers of inspections). Percentiles from 0 to 100 are then determined by comparing the BASIC measurements of the carrier to the measurements of other carriers in the peer group. A percentile 100 indicates the worst performance.

Intervention

The Federal Motor Carrier Safety Administration (FMCSA) and State Partners use measurement results to identify carriers for Compliance, Safety, Accountability (CSA) interventions. These interventions offer an expanded suite of tools ranging from warning letters to onsite comprehensive investigations. These tools supplement the former labor-intensive compliance review (CR) to better address the specific safety problems identified.

CSA investigators are equipped to systematically evaluate why safety problems are occurring, recommend remedies, encourage corrective action(s), and, where corrective action is inadequate, invoke strong penalties. Interventions provide carriers with the information necessary to understand their safety problems and to change unsafe behavior early on. Interventions under CSA are categorized into early contact, investigation, and follow-on, which are described in detail bellow.

Early Contact

Warning Letter - Correspondence sent to a carrier's place of business that specifically identifies an alerted Behavior Analysis and Safety Improvement Category (BASIC) and outlines possible consequences of continued safety problems. The warning letter provides instructions for accessing carrier safety data and measurement as well as a point-of-contact.

Carrier Access to Safety Data and Measurement - Carriers have access to their measurement results (BASICs scores), as well as the inspection reports and violations that went into those results. With this information, carriers can chart a course of self-improvement. Carriers can also monitor this data for accuracy and challenge it as necessary through FMCSA's DataQs system: https://dataqs.fmcsa.dot.gov/login.asp.

Targeted Roadside Inspection - CSA provides roadside inspectors with data that identifies a carrier's specific safety problems, by BASIC, based on the new measurement system. Targeted roadside inspections occur at permanent and temporary roadside inspection locations where connectivity to the SMS information is available. As Commercial Vehicle Information Systems and Networks (CVISN) technologies evolve, they will be incorporated into the roadside inspections.

Investigation

Offsite Investigation - A carrier is required to submit documents to FMCSA or a State Partner. These documents are used to evaluate the safety problems identified through the SMS and to determine their root causes. Types of documents requested may include third-party documents such as toll receipts, border crossing records, or drug testing records. The goal is to identify issues responsible for may be subject to an onsite investigation or to subpoena records (see below).

Onsite Focused Investigation - The purpose of this intervention is to evaluate the safety problems identified through the SMS and their root causes. An onsite focused investigation may be selected when alerts in one or two BASICs exist. Onsite "focused" investigations target specific problem areas (for example, maintenance records), while onsite "comprehensive" investigations address all aspects of the carrier's operation.

Onsite Comprehensive Investigation - This intervention is similar to a CR and takes place at the carrier's place of business. It is used when the carrier exhibits broad and complex safety problems through continually alerted BASICs, worsening multiple BASICs (three or more), or a fatal crash or complaint.

Follow-on

Cooperative Safety Plan (CSP) - Implemented by the carrier, this safety improvement plan is voluntary. The carrier and FMCSA collaboratively create a plan based on a standard template to address the underlying problems resulting from the carrier's substandard safety performance.

Notice of Violation (NOV) - The NOV is a formal notice of safety alerts that requires a response from the carrier. It is used when the regulatory violations discovered are severe enough to warrant formal action but not a civil penalty (i.e., a fine). It is also used in cases where the violation is immediately correctable and the level of, or desire for, cooperation is high. To avoid further intervention, including fines, the carrier must provide evidence of corrective action or initiate a successful challenge to the violation.

Notice of Claim (NOC) - An NOC is issued in cases where the regulatory violations are severe enough to warrant assessment and issuance of civil penalties.

Operations Out-of-Service Order (OOS) - An OOS order is an order requiring the carrier to cease all motor vehicle operations.



SAFETY MANAGEMENT CYCLE

The Safety Management Cycle (SMC) is the signature tool behind the Federal Motor Carrier Safety Administration's (FMCSA) investigative process. FMCSA designed the SMC to help Safety Investigators (SIs) and motor carriers improve safety by identifying and correcting safety performance and compliance issues.

*CHECK YOUR SMS SCORES ON A REGULAR BASIS:

www.fmcsa.dot.gov/sms

Type in your USDOT # and click on search

Check your SMS scores monthly

Familiarize yourself with this web site and CSA

Additional Resources:

FMCSA

https://fmcsa.dot.gov

FMCSA's Electronic Logging Device FAQ

https://www.fmcsa.dot.gov/hours-service/elds/faqs

FMCSA's Safety Planner

https://csa.fmcsa.dot.gov/safetyplanner/

FMCSA's Drug and Alcohol Clearinghouse

https://clearinghouse.fmcsa.dot.gov/

Washington State Patrol Commercial Vehicle Services

https://www.wsdot.wa.gov/CommercialVehicle/default.htm

Washington State Commercial Vehicle Drive

https://www.wsdot.wa.gov/publications/manuals/fulltext/M30-39/CVG.pdf

Washington Utilities and Transportation Commission

https://www.utc.wa.gov/

Notes

Notes

Notes